EPA's BEACH Report:Ohio 2009 Swimming Season

May 2010

Introduction

The BEACH Act of 2000 requires that coastal and Great Lakes states and territories report to EPA on beach monitoring and notification data for their coastal recreation waters. The BEACH Act defines coastal recreation waters as the Great Lakes and coastal waters (including coastal estuaries) that states, territories, and authorized tribes officially recognize or designate for swimming, bathing, surfing, or similar activities in the water.

This fact sheet summarizes beach monitoring and notification data submitted to EPA by the State of Ohio for the 2009 swimming season.

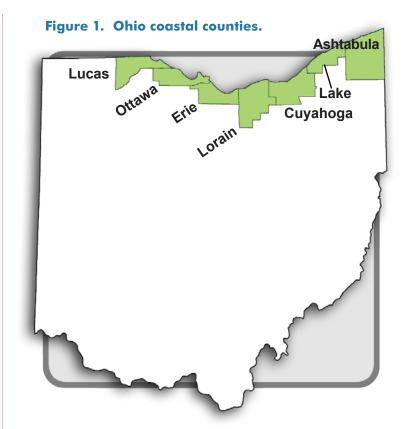


Table 1. Breakdown of monitored and unmonitored coastal beaches by county for 2009.

County	Total Beaches	Monitored	Not Monitored
ASHTABULA	4	4	0
CUYAHOGA	19	19	0
ERIE	25	25	0
LAKE	3	3	0
LORAIN	2	2	0
LUCAS	2	2	0
OTTAWA	7	7	0
TOTALS	62	62	0

2009 Summary Results

How many notification actions were reported and how long were they?

When water quality standards are exceeded at a particular beach, Ohio's approach is to issue a beach advisory that warns people to avoid contact with the water. A total of 55 monitored beaches had at least one advisory issued during the 2009 swimming season. Figure 2 presents a full breakdown of notification action durations.

What percentage of days were beaches under a notification action?

For Ohio's 2009 swimming season, actions were reported about 17 percent of the time (Figure 3).

How do 2009 results compare to previous years?

Table 2 compares 2009 notification action data with monitored beach data from previous years.

What pollution sources possibly affect investigated monitored beaches?

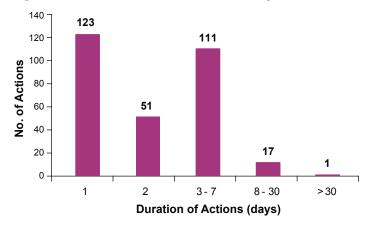
Possible pollution sources were not investigated at Ohio beaches.

For More Information

For general information about beaches: www.epa.gov/beaches/

For information about beaches in Ohio: www.odh.ohio.gov, (614) 466-1390, or 1-(866) OHIO BCH

Figure 2: Beach notification actions by duration.



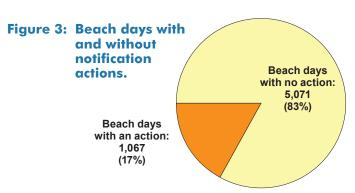


Table 2. Beach notification actions, 2007–2009.

	2007	2008	2009
Number of monitored beaches	55	46	62
Number of beaches affected by notification actions	37	41	55
Percentage of beaches affected by notification actions	67%	89%	89%
Percentage of beach days affected by notification actions	10%	17%	17%