

Water Requirements and Sustainable Sources in the Barnett Shale

James "Rusty" Werline Senior advisor, well completions

EPA HF Technical Workshop March 29, 2011



Introduction


- Devon's water requirements in the Barnett Shale
- Water use in Texas and the Barnett Shale
- Water sources available to Barnett Shale operators
- Devon's water management/sustainability initiatives



Water requirements in the Barnett Shale


Water requirements Drilling

- Each Barnett Shale well requires about 6,000 barrels (252,000 gallons) of freshwater for the drilling process.
 - This represents about 6% of the total water use per well.
- This water is mixed with bentonite clay to create the "drilling mud."
- Some of the drilling mud may be reused multiple times.





Water requirements Completions



- Typically 6-10 stages for horizontal Barnett Shale wells
- Approximately 4 million gallons of freshwater required per well
- Represents 94% of the total water requirement for a Barnett Shale well



Water use in Texas and the Barnett Shale

Competing water uses

Texas estimates

Percent of total Fort Worth water use in 2005 by Barnett Shale operators:

Groundwater
Gibuilawatei

2.5 %

Surface water

NYSE: DVN

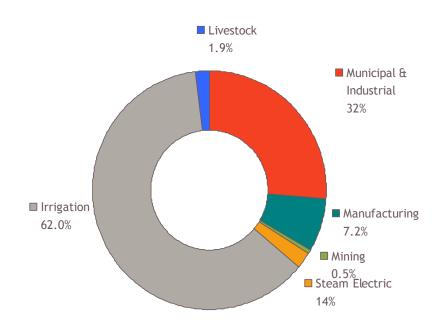
0.2 %

Total freshwater

0.5%

Total water use projected to rise to a maximum of 2% during peak drilling activity

Competing water uses - Texas

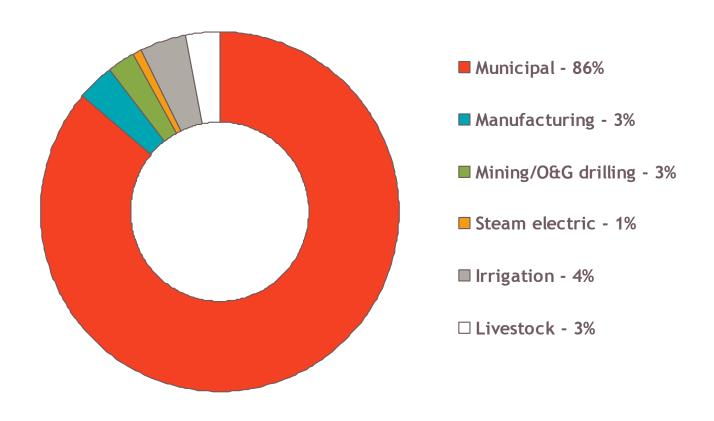


SOURCE: Texas Water Development Board 2008 Annual Water Use Survey



Water use in the Barnett Shale

By major water user groups, 2008



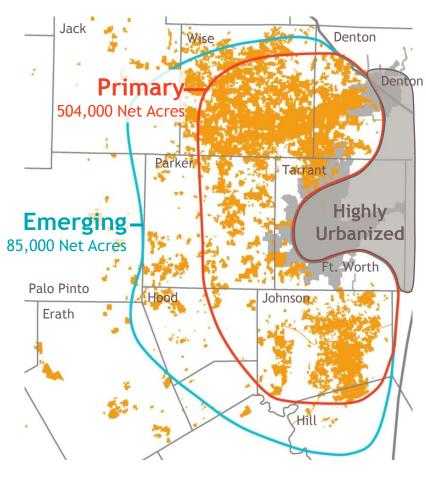
Source: Texas Water Development Board

NYSE: DVN



Devon in the Barnett Shale

Devon's Position



Devon Completions

<u>Year</u>	Wells
2006	314
2007	469
2008	584
2009	298
2010	420

devon

NYSE: DVN www.devonenergy.com

Devon's 2010 water use

in the Barnett Shale

Completion requirements

- Vertical wells refractured (150)
 4.5 Million Bbls
- Total 45.8 Million Bbls

Sources

	Surface water	11	F	5 1	Aillion	Rhls	
•	Juliace water	- 11) [1	ΛΙΙΙΙΟΙΙ	סטט	

- Groundwater 32.3 Million Bbls
- Recycle water 2.0 Million Bbls



Monthly frack volumes

•	Month/year	08/2008	01/2011
---	------------	---------	---------

•	Stages	292	202
---	--------	-----	-----

• Wells 64 29	•	Wells	64	29
---------------	---	-------	----	----

•	Stages per well	5	7
---	-----------------	---	---

• Wa	er required	222,600,000 gallons	117,600,000 gallons
------	-------------	---------------------	---------------------

• Water required 5,300,000 Bbls 2,800,000 Bbls



Water sources in the Barnett Shale

Devon's Barnett Shale

Water use sources

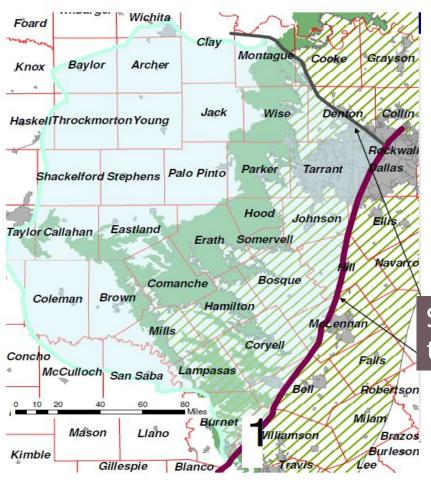
- Groundwater sources
 - Devon permitted water well withdrawal
 - Landowner permitted wells
- Surface water sources
 - Permitted withdrawal from Trinity River (Tarrant Regional Water District)
 - Permitted withdrawal from Brazos River (Brazos River Authority)
 - Purchased municipal water supplies
 - Surface use agreement landowner ponds
 - Permitted withdrawal from local streams and impoundments (TCEQ)
- Recycled water

NYSE: DVN

MVR (Mechanical Vapor Recompression) units



Groundwater from Trinity Aquifer



- Barnett Shale extent (blue)
- Trinity outcrop (solid green)
- Trinity subcrop
 (stippled light green)

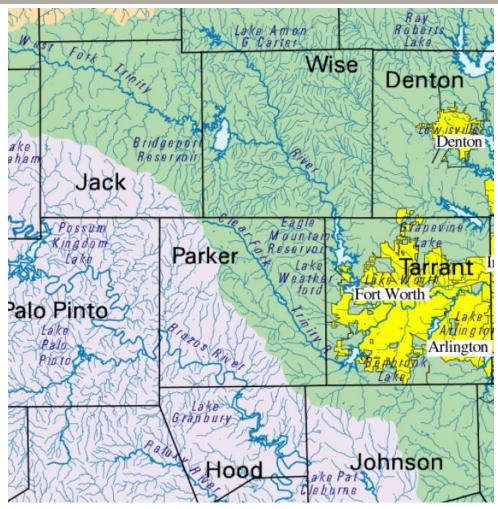
Structural boundaries of the Barnett shale



www.devonenergy.com

NYSE: DVN

Surface water map





NYSE: DVN



page 15

Mobile heated distillation units

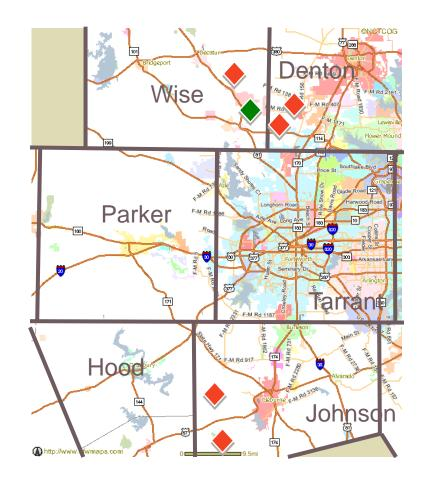
Devon's water recycling locations

Devon has four units operating at one strategic location:

◆ Spain (SE Wise Co.)

Past locations:

- ♦ Johnson Ranch (E Wise Co.)
- Godley (W Johnson Co.)
- Circle R (W Johnson Co.)
- Dove Hill (SW Denton Co.)
- McCurdy (SW Denton Co.)





Devon recycling facility

Freshwater storage and completion activity





Water management/sustainability initiatives in the Barnett Shale

Recycled water with MVR

Devon and Fountain Quail Water Management

 Devon evaluated several different technologies to treat Barnett Shale flowback water and Fountain Quail's MVR unit was the most feasible.

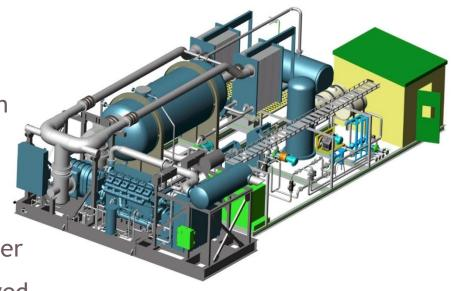
 Approved by the Railroad Commission of Texas in 2005.

• Implemented in 2005.

 Vaporizes flowback water and condenses it into clean, distilled water

 Remaining concentrated brine removed for disposal

 2,500 Bpd flowback water capacity with approximately 2,000 Bpd of freshwater generated

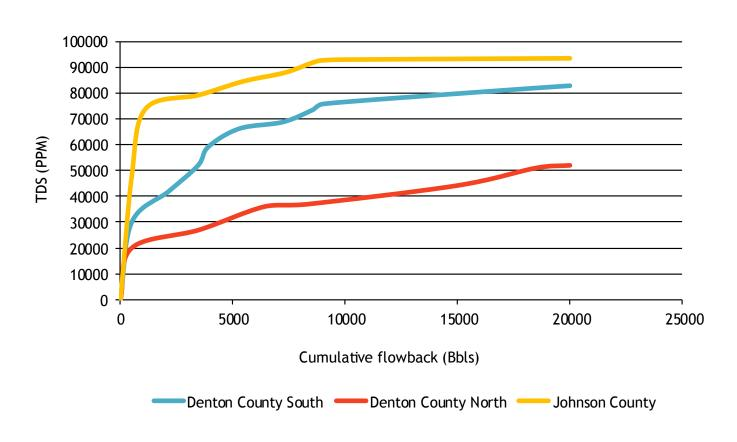




Water sustainability

Barnett Shale flowback analysis

Barnett flowback analysis



page 20



NYSE: DVN

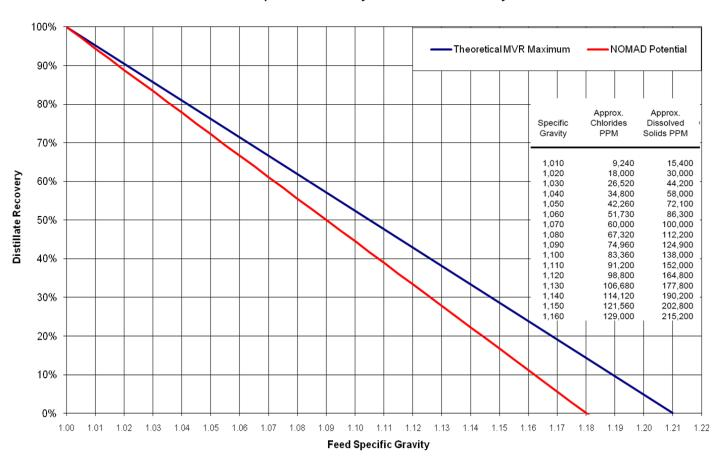
Before and after pre-treatment





Devon's water sustainability Distillate recovery — MVR

FIGURE 1. MVR Evaporator Revovery Based on Feed Gravity for NaCl Brine





NYSE: DVN www.devonenergy.com

January 2011 recycling statistics Cost and production report

Recycling statistics:

- Feed water 305,415 Bbls	_	Feed water	305.	415	Bbls
---------------------------	---	------------	------	-----	------

- Freshwater produced 213,547 Bbls

- Concentrate produced 91,868 Bbls

- Efficiency 70%

The economics of this technology is heavily dependent on:

- Trucking and disposal costs
- Fresh water costs
- Proximity of recycled water to future wells
- Treatment cost

NYSE: DVN



Water recycling results

- 22,500 bbls per day at peak
- 13.9 million barrels processed (584 million gallons)
- 10.8 million barrels of distilled water generated (454 million gallons)
- 100+ wells fracked with recycled water





Thank You.



Water Requirements and Sustainable Sources in the Barnett Shale

James "Rusty" Werline, PE Devon Energy

The statements made during the workshop do not represent the views or opinions of EPA. The claims made by participants have not been verified or endorsed by EPA.

This paper will focus on the water requirements and sustainable sources in the Barnett Shale. Devon Energy Corporation understands that water is a needed resource for its business as well as an essential part of the ecosystem. Water is vital to the health, social and economic well-being of communities in which we live and operate. Our success relies on executing a sustainable water management strategy that balances ecological, economic, operational and social criteria. Devon is committed to the principles of water conservation and reuse where feasible in its operations.

Background

The Barnett Shale is located in the Fort Worth Basin in North Texas. This paper will focus on Devon's water requirements, water use and water sources in the Barnett Shale. This paper also will discuss Devon's water management and sustainability initiatives in the Barnett Shale. This paper focuses on an area covering six counties in North Texas. Devon operates more than 4,500 wells in the basin and produces approximately 1.2 billion cubic feet (Bcf) of natural gas per day. Devon is the largest producer of natural gas in the Barnett Shale and one of the largest producers of natural gas in Texas.

Devon's Water Requirements in the Barnett Shale

Devon currently is drilling with 13 rigs in the Barnett Shale. Each well requires approximately 4.3 million gallons of water for the drilling and completion process. Ninety-six percent of the total water required for a Barnett Shale well is used for fracture stimulation. Generally, fracture stimulations in the Barnett Shale for horizontal wells are performed in six to 10 stages. Peak drilling activity for Devon was in 2008, when 584 wells were completed. The following table shows the number of wells completed in the Barnett Shale during the past four years by the industry and specific to Devon's operations (Table 1).

	2007	2008	2009	2010
Industry wells	2,536	3,084	1,627	1,876
Devon wells	469	584	298	420
% Devon	18.5%	18.4%	18.3%	22.4%

Table 1. Number of wells completed in the Barnett Shale during the past four years by industry and specific to Devon's operations

In 2010, Devon completed 420 horizontal wells requiring 41.3 million barrels of water and refractured 150 vertical wells requiring 4.5 million barrels of water. Of the water used, 11.5 million barrels were obtained from surface water sources, 32.3 million barrels were derived from groundwater sources and 2 million barrels came from Devon's recycling initiatives. As horizontal drilling technology has improved, Devon is drilling longer laterals in the Barnett Shale resulting in an increase in the number of fracture stimulation stages required to complete each well. The increase in stages requires additional water used on a per well basis; however, fewer wells will now be needed to develop equivalent gas reserves in the field. This should result in more efficient water use.

Water Use in Texas and the Barnett Shale

Mining water use in Texas, in which oil and gas activity is included, represents only a small fraction of total water use in the state. Mining water use in the Texas Water Development Board (TWDB) annual 2008 water use compilation for the entire state resulted in only 0.5 percent relative to the total of the other water use categories including municipal, manufacturing, steam electric, irrigation and livestock. Overall, in 2008 the mining industry in Texas used approximately 139,000 acre-feet, including 35,800 acre-feet for fracture stimulating wells (mostly in the Barnett Shale/North Texas area). Water use in the Barnett Shale was approximately 25,000 acre-feet. Figure 7 represents the water usage in the Barnett Shale in 2008 as per the TWDB.

The 2007 TWDB Water Plan that utilized water-demand surveys and projections estimated 0.27 million acre-feet as the demand for mining, compared to about 17.60 million acre-feet of total water use in 2010, equating to about 1.5 percent of the state water demand. Combining all water uses in the state, projections suggest that peak mining water use will occur in the 2020-2030 decade at approximately 250,000 acre-feet. Total mining use percentage is never expected to exceed 1.5 percent relative to total water use and oil and gas use is never expected to exceed 0.6 percent for any of the decades from 2010-2060.

The basin-wide fraction of total fresh water resources used by Barnett natural gas producers in 2005 was estimated to be approximately 0.5 percent in comparison with all other users and uses. This was projected by TWDB to rise to approximately 2 percent during the year of peak Barnett drilling activity.²

¹ TWDB, 2011, Current and Projected Water Use in the Texas Mining and Oil and Gas Industry, Draft

² Galusky, Jr. L.P. 2009. Fort Worth Basin/Barnett Shale Natural Gas Play: An Update and Prognosis on the Use of Fresh Water Resources in the Development of Fort Worth Basin Barnett Shale Natural Gas Reserves

Water Sources Available to Barnett Shale Operators

Groundwater Sources

Devon produces groundwater from permitted water wells in the Trinity Aquifer. In many cases, these water wells are available for use by landowners. The Trinity ranges in depth from 600-1,400 feet. The Trinity Aquifer outcrops in the western part of the basin and the subcrop is from the west to east (Figure 8). The production volume from a single water well may range from 50-250 gallons per minute. Devon stores the groundwater in centralized earthen containments prior to fracturing a well. The basin-wide fraction of groundwater resources used by Barnett natural gas producers in 2005 was estimated to be approximately 2.5 percent in comparison with all other users and uses.

Surface Water Sources

Devon also utilizes surface waters for development of the Barnett Shale. These surface waters are obtained with surface-use agreements from local landowners, permitted withdrawals from river authorities, purchase agreements with municipal water suppliers and permitted withdrawals from local streams and impoundments regulated by the Texas Commission on Environmental Quality. The basin-wide fraction of surface water resources used by Barnett natural gas producers in 2005 was estimated to be approximately 0.2 percent in comparison with all other users and uses.

Recycled Water

Devon also utilizes recycled water processed with mechanical vapor recompression (MVR) units operated by Fountain Quail Water Management. Fountain Quail currently has four units operating for Devon with a capacity to process 8,000 to 10,000 barrels of water per day.

Water Management and Sustainability Initiatives in the Barnett Shale

Devon recycles flowback water with a MVR evaporation process developed by Fountain Quail. MVR evaporation is an energy-efficient process that produces distilled water from flowback water that contains dissolved solids. The dissolved solids remain in solution and are removed from the system as a concentrate and disposed in permitted deep wells. The distillate recovery is based on the feed water's TDS (Total Dissolved Solids) (Figure 9).

This recycling initiative was implemented in the Barnett Shale in 2005. Fountain Quail currently has four units operating for Devon, with capacity to process approximately 8,000 to 10,000 barrels per day. Each MVR unit has a 2,500 barrel per day capacity. Devon utilized up to nine units during peak drilling activity in 2008, with the capability of processing 22,500 barrels per day. Devon has generated a total of 10.8 million barrels (454 million gallons) of distilled water, which is enough water to fracture stimulate more than 100 wells. With TDS removal, the water can be stored in centralized earthen containments and pumped via temporary piping to nearby fracture stimulation jobs with little environmental risk.

Flowback water composition dictates the volume an operator can economically recycle and what type of recycling methods may be technically feasible for use. Figure 10 illustrates how the TDS values change as a well is produced after fracture stimulation. As the TDS values

increase, the opportunities to efficiently recycle may decrease. Figure 10 also shows how flowback composition changes in different areas of a shale play. With the MVR process that Devon utilizes, the best efficiencies are realized when the TDS value is 70,000 parts per million or less.

There are several challenges in implementing a water sustainability and management program within a shale gas play. A few of these include technology limitations, maintaining an adequate supply of flowback water for treatment, sustained demand for recycled water, transportation, logistics and costs, construction of storage facilities, regulatory barriers in permitting and public education. Because the Barnett Shale area has several low-cost Class II saltwater disposal opportunities that allow operators to efficiently dispose of flowback and produced water, developing and implementing a cost-competitive sustainability program using recycling proves challenging.

Devon is constantly working at this challenge and researching new ideas to recycle water from natural gas shale development.

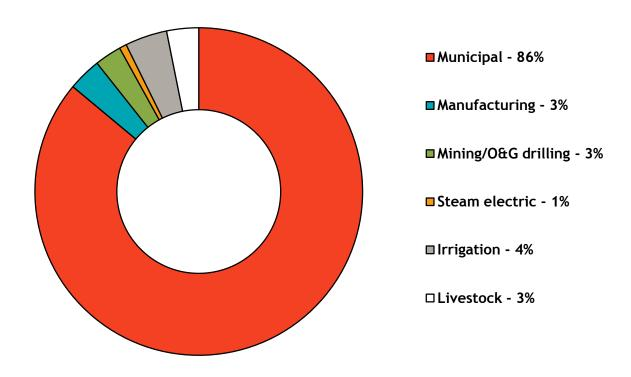


Figure 7. 2008 Barnett Shale Water Use Summary Estimates

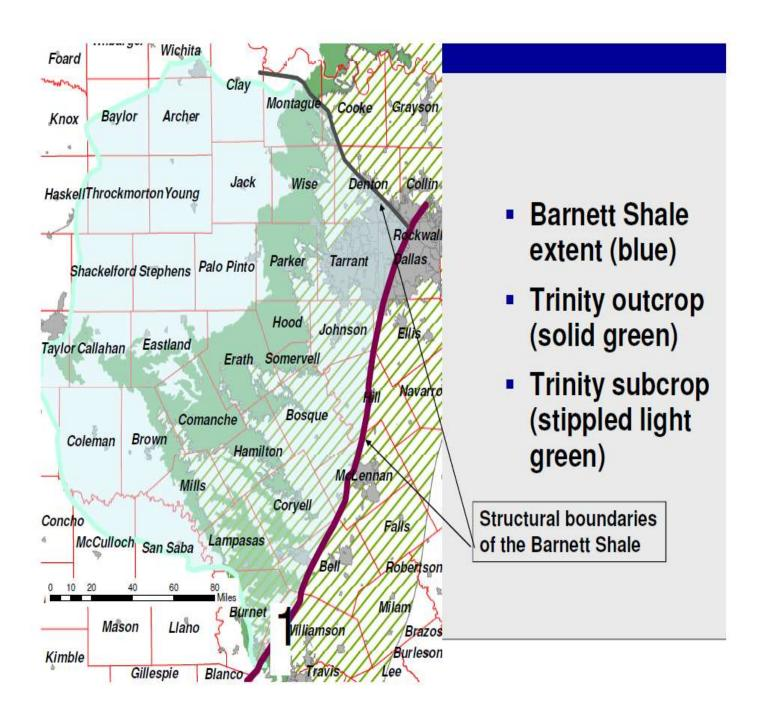


Figure 8. Trinity Aquifer

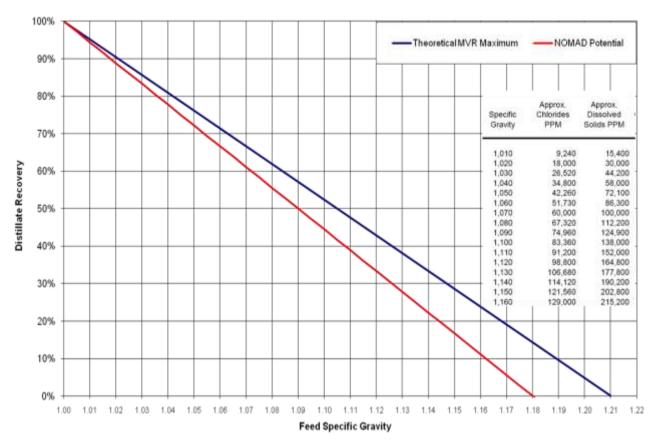


Figure 9. MVR Evaporator Recovery Based on Feed Gravity for NaCl Brine

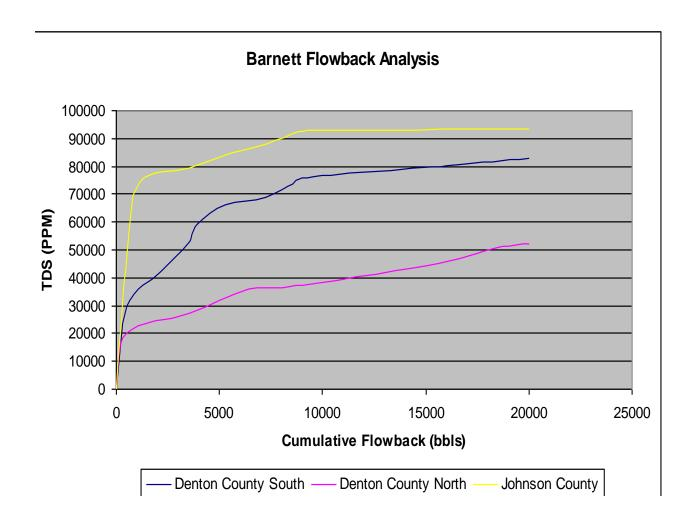


Figure 10. Barnett Flowback Analysis