Snowmobile Verify Certification Module Information Meeting

June 10, 2015



Agenda

- Introduction
- CROMERR and User Registration
- Submitting Certification Information
- Requesting a Certificate
- Deployment Information
- Questions
- Appendix A Request a Manufacturer Code through Verify
- Appendix B Sample CRK Letters



INTRODUCTION



CROMERR AND THE USER REGISTRATION PROCESS



Cross-Media Electronic Reporting Rule (CROMERR)

- What is CROMERR?
 - CROMERR (40 CFR Part 3) provides the framework for electronic reporting for all of the Environmental Protection Agency's (EPA) environmental regulations.
 - CROMERR establishes standards for information systems that receive reports and other documents electronically.
- Whom does it affect?
 - Regulated entities that submit reports and other documents to EPA under Title 40 of the Code of Federal Regulations.
 - States, tribes, and local governments that are authorized to administer EPA programs under Title 40.
- How does Verify implement CROMERR?
 - Verify implements CROMERR through its Request for Certificate Module Verify-RFC.
 - Applications are deemed final when a manufacturer submits a Request For Certificate (RFC).
 - An authorized "CROMERR Signer" must electronically sign that submission.



Verify/CROMERR User Roles

Functional Roles	Description
Company Authorizing Official (CAO)	Individual(s) responsible for identifying, vouching for, and managing the "Verify submitters" and "CROMERR signers". Also referred to as the "Company Approving Official"
Verify Submitter	Submitters of snowmobile application information to Verify's Certification module.
CROMERR Signer	Individual(s) taking legal responsibility for that final submission and/or requesting a certificate through the Request for Certificate module. (Could be the same person as the Verify submitter.)



User Registration Process

- Assumptions:
 - All Certification Module submitters of snowmobile information are currently registered Verify users.
 - A CAO was previously identified in the CROMERR package submitted to EPA
- Manufacturers will have to identify
 - Verify Submitters
 - CROMERR Signers



What Your Company Needs to do?

- For Users requesting the Verify Submitter Role, the Company Authorizing Official (CAO) will need to:
 - 1. Create a sponsor letter for the Verify Submitter.
 - 2. Complete the User Information spreadsheet with the "Certification Module" role selected.
 - 3. Mail package to the Verify Team.
- For Users requesting the Request for Certificate CROMERR Signer Role, the CAO will need to:
 - 1. Create a sponsor letter for the CROMERR Signer.
 - 2. Complete the User Information spreadsheet with the "Certification Module" role and CROMERR Signer role selected.
 - 3. Have user complete a CROMERR Electronic Signature Agreement (ESA).
 - 4. Mail package to the Verify Team.



To Complete User Registration

- The CDX Helpdesk (<u>helpdesk@epacdx.net</u>) will send the user an email, which will contain Pre-registration Customer Retrieval Key (CRK) to access the new certification module - follow the instructions of the letter (sample letters are in the appendix).
- Make sure you complete the registration process when you get the email, the CRK will expire.
- Do not forward your CRK to another user, it is meant for the identified person only, you will get locked out of CDX access.



Snowmobile Submission Overview

• Update Manufacturer Information

- Submit Certification Information
 - Process includes document submission
- Request Certificate

Login To CDX

- To login
 - Go to http://cdx.epa.gov
 - Enter your User ID and Password
 - If you do not remember your User ID or Password click on the "Forgot your Password" or "Forgot your User ID" links below the log in box.
 - If you are still unable to log in to CDX contact the CDX helpdesk at 888-890-1995 and tell them you are having issues with your CDX account.
- Once you are logged in click on
 - Certification Module: Electric-MC, Portable Fuel Containers, Snowmobile, HD-Evap, HD-Engine CFF



My CDX Continued

- Required Roles
 - Certification Module: Electric-MC, Portable Fuel Containers, Snowmobile, HD-Evap, HD-Engine CFF
 - Used to enter Snowmobile certification data and documents
 - CROMERR Signer
 - Used to request a certificate through the Request for Certificate module.
 - Maintain Manufacturer Information
 - Used to enter/update manufacturer contact information, test labs and specify contacts for each industry.



My CDX

		ted States Environmental Protection Agency	/	
ne	About	Recent Announcements	Terms and Conditions	FAQ
DX	Cen	tral Data Exchange		
CDX	Inbo	x My Profile Submission H	listory	
	_	Services	c	& Manage
Sta	atus 🗘	Program Service Name	Role	÷
8		VERIFY: Vehicles and Engines Compliance Information System	Certification Module: Elect Portable Fuel Containers,	
			Snowmobile, HD-Evap, H Engine CFF	
8		VERIFY: Vehicles and Engines Compliance Information System	<u>Maintain Manufacturer</u> Information	
8		Verify-RFC: Request an Engine, Vehicle or Component Certificate of Conformity (CROMERR)	CROMERR Signer	



Maintain Manufacturer Information



Maintain Manufacturer Information

ssword Asked	<pre>* = required field + = CTRL-click to Manufacture</pre>	select multiple values	Notification Emails Test Labs	Divisions (Light-Alternate Duty Only)Manufacturers	EPA Compliance Representatives
onditions			Manufacturer	Information	
	Manufa	acturer Full Company Legal Name	Environmental Protection Agency	Manufacturer Code	EPA
	Industries*				
	Please inc		n you will be requesting a certificate of con rst model year you expect to request a cer		
	For each s	selected industry, please include the fi			
	Foreach s ✔	Electric Motorcycle		First Model Year Sel	ect 🔻
				First Model Year Seli First Model Year Seli	
	Ø	Electric Motorcycle			ect V
	¥	Electric Motorcycle Heavy-Duty Highway Clean Fuel F		First Model Year Sel	ect V 19 V
	× ×	Electric Motorcycle Heavy-Duty Highway Clean Fuel F Heavy-Duty Highway Evaporative		First Model Year Sel First Model Year 200	ect ▼ 9 ▼ 9 ▼
	8 8 8	Electric Motorcycle Heavy-Duty Highway Clean Fuel F Heavy-Duty Highway Evaporative Portable Fuel Container	ileet	First Model Year Sell First Model Year 200 First Model Year 200	ect ▼ 9 ▼ 9 ▼



Maintain Manufacturer Information

Maintain Manufacturer Profile

= required field = CTRL-click to sel	ect multiple value	s						Help
Manufacturer	Addresses	Contact Information	Notification Emails	Test Labs	Divisions (Light-Duty Only)	Alternate Manufacturers	EPA Compliance Representatives	
			C	ompany Ac	Idress Informatio	on		
Address #6								
Address Lab	el *				Example: Company H	leadquarters		
Address, Firs	st Line \star							
Address, Sec	cond Line							
Address, Thi	rd Line							
Address, Fou	urth Line							
City \star					Country \star	Se	lect	~
State		Selec	t	~	Zip Code			
State/Provinc	:e \star				Postal Code \star			
Active/Inactive	e Status \star	Active	~					
				Delete	e This New Address			
				Deleta	His new Hadress			
Add Now Add	iress on Addres	c Tab						
	aress off Audres							
Pri	nt			< Previous	Next >		Review & Submi	it l



Maintain Manufacturer Information - Continued

Maintain Manufacturer Profile

facturer	Addresses	Contact Information	Notification Emails	Test Labs	Divisions (Light-Duty Only)	Alternate Manufacturers	EPA Compliance Representatives
			с	ompany Con	tact Informatio	on	
pany Contac	t #6						
Prefix		Select 💙			Title		
First Name 💈	ŧ				Middle Initial		
Last Name 💈	ŧ.				Suffix	Select 🛩	
Contact Role	*	Select		•	Contact Role, If Ot	her	
Active/Inactive	e Status \star	Active	~				
ontact Indust	try/Compliance P	rograms					
			Industry*		Comp	liance Program(s)*	
		Heavy-Duty Hig	ghway Tractors & Vo	cational Vehicles		All Certification nfirmatory Test	
	Ľ	Add Addition	al Industry/Comp	liance Program(s)			
ontact Addre	ss/Phone Inform	ation					
Address	5 *	Select			*		
		Add N	lew Address on A	ddress Tab		Phone Numb	er* Phone Type*
Primary	Email Address	k					Select V Delete
Second	ary Email Addres	s				Add Phone Number	
				Delete Thi	s New Contact		

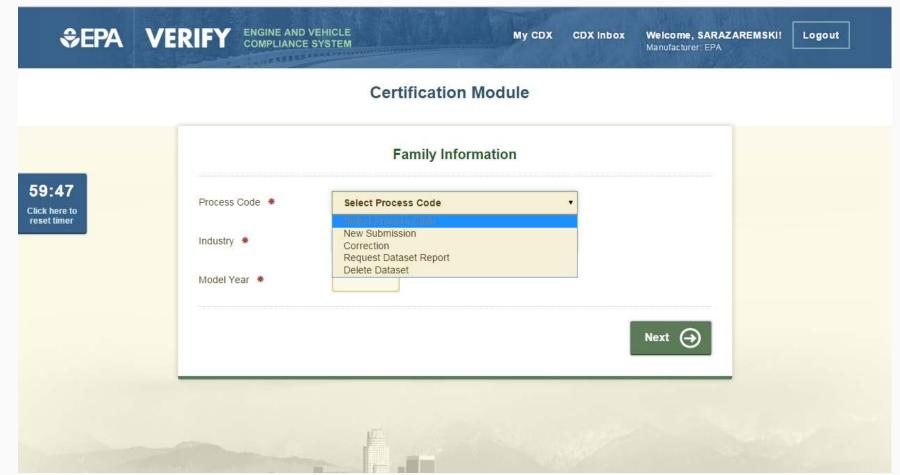
17



Submitting Certification Information



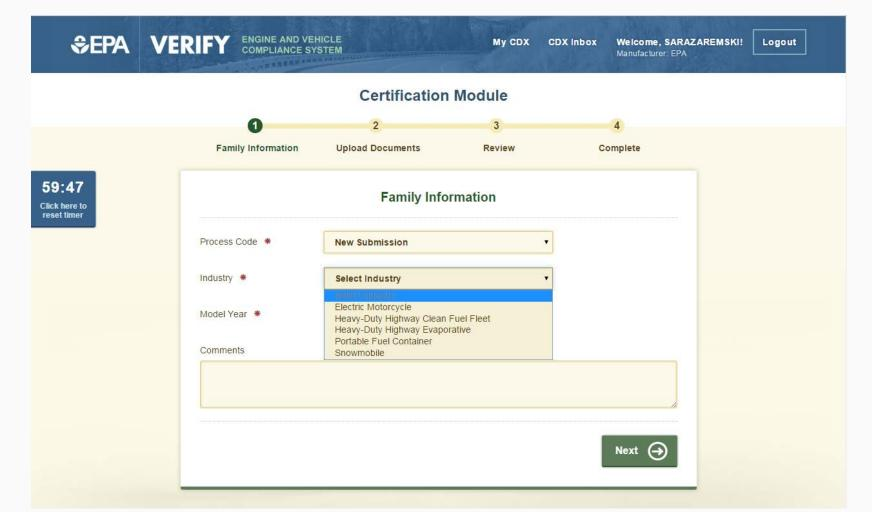
Snowmobile





- Certification Information Submission
 - New Submission
 - Used to enter your certification information for your engine family for the first time.
 - Correction
 - Used to enter updated certification information for your engine family.
 - Request Dataset Report
 - Used to request a dataset report for a specific engine family and model year combination.
 - Delete Dataset
 - Used to delete a dataset submission for a specific engine family and model year combination.



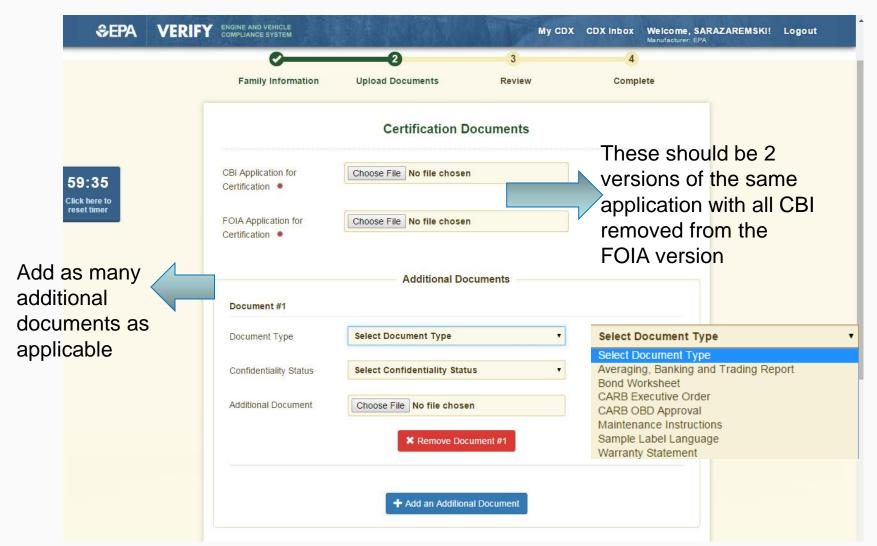




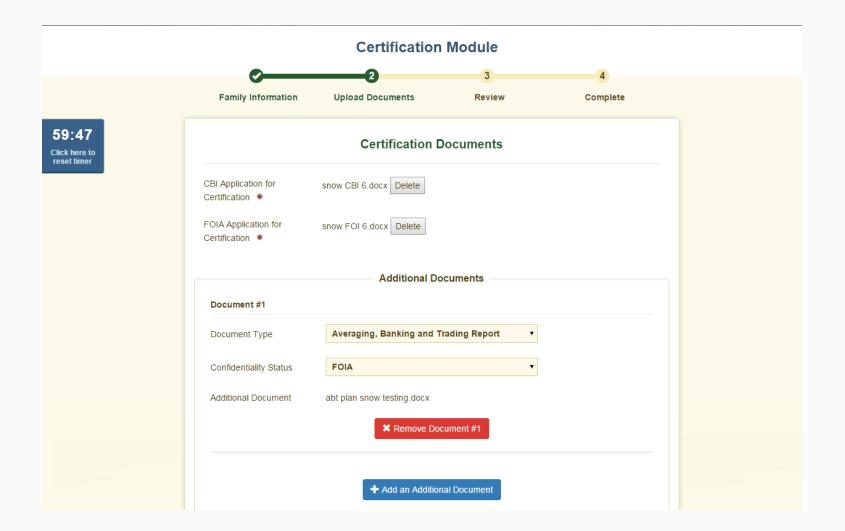
		Certification	Module		
	0	ooninteation			
	Family Information	Z Upload Documents	Review	4 Complete	
} to		Family Info	rmation		
-	Process Code *	New Submission	•		
	Industry *	Snowmobile	٠		
	Model Year *	2016			
	Engine Family *	GEPAY0.85127		[
	Permeation Family *	GEPAPTANK123 Add An Additional Per	Delete meation Family		Add as many permeat families as required for
	Special Certificate Type	Not Applicable Select Certificate Type Not Applicable	•		thi <mark>s engine fami</mark> ly Select "Not Applicable
	Comments	California Only			unless this is a
					Ca <mark>lifornia-Only e</mark> ngine



23





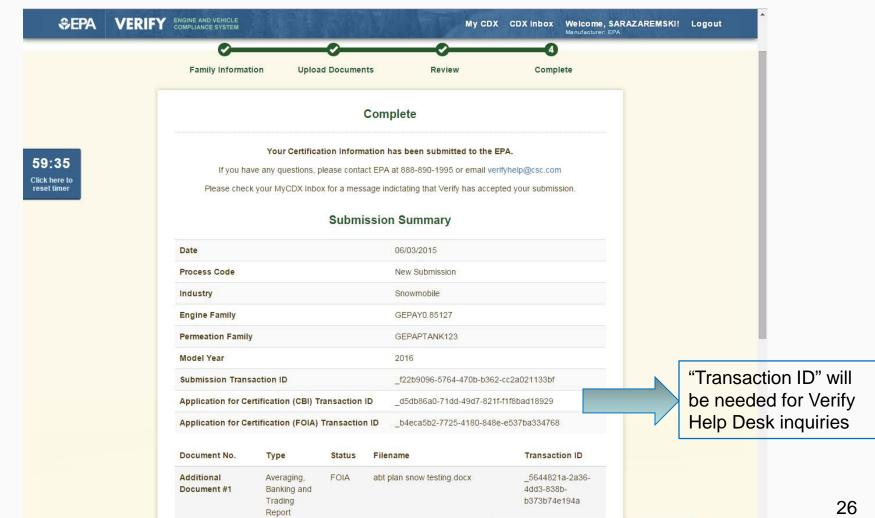




\$¢EPA	VERIFY	ENGINE AND VEHICLE COMPLIANCE SYSTEM			МуС	DX CDX Inbox Welcome, S Manufacturer: E	PA
		<u>o</u>		`	3	4	
		Family Information	Upload D	ocuments	Review	Complete	
				Review Subm	ission		
9:58		Process Code	٩	New Submission			
k here to et timer		Industry	S	Snowmobile			
		Model Year	2	2016			
		Engine Family	C	GEPAY0.85127			
		Permeation Family	C	GEPAPTANK123			
		Special Certificate Type	١	lot Applicable			
		Comments					
		CBI Application for Certifi	ication s	now CBI 6.docx			
		FOIA Application for Cert	ification s	now FOI 6.docx			
		Document No.	Туре	Status	Filename		
		Additional Document #1	Averaging, B and Trading		abt plan snov	v testing.docx	
		Back				Submit (

25







MyCDX Inbox



MyCDX Inbox

- Inbox contains information about your submission
- There will be an inbox notification for the engine family dataset and a separate inbox notification for each successful document submitted

\$EF		States Environmental Protection	Agency					
Home	About	Recent Announcemen	ts	Terms and Conditions	FAQ	Help		
		al Data Exchang					Contact Us Logged in as SARA	ZAREMSKI <u>(Loq out)</u>
MyCD	X Inbox	My Profile Submiss	sion H	listory			 	
796 i	tems foun	d; displaying 1 to 20.					Page	1 of 40 🕨 🎽
	<u>From</u>		\$	<u>Subject</u>			\$ <u>Received</u>	¢
	<u>Verify</u>	<u>y Administrator</u>		Submission accept upload snow CBI 6		our file	6/3/2015 4:18:02	PM
	<u>Verify</u>	<u>Administrator</u>		Submission Accept Certificate Dataset			6/3/2015 4:17:44	РМ
	Verify	<u>Administrator</u>		Submission accept upload abt plan sn			6/3/2015 4:17:10	PM
	<u>Verify</u>	<u>Administrator</u>		Submission accept upload snow FOI 6	ed for y i.docx	our file	6/3/2015 4:16:53	РМ



Request for Certificate Process

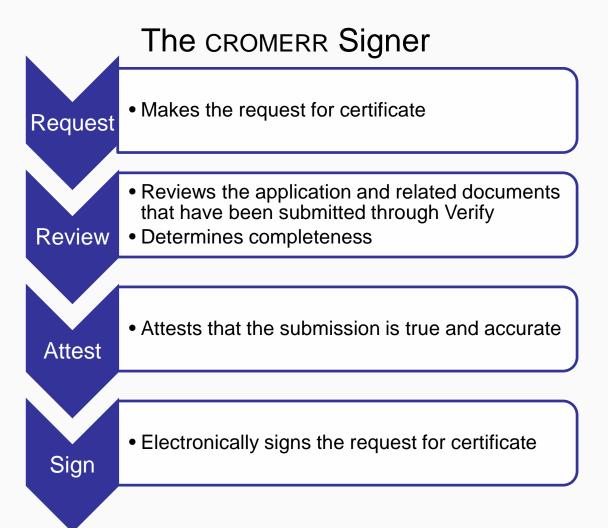


Request for Certificate Process

- Prerequisites
 - Engine Family Dataset for the family being certified must have been accepted by the system.
 - All of the required documents must have been submitted.
 - User must have the "Verify Request for Certificate CROMERR Signer" Role.



CROMERR Signer Role in Request for Certificate Module

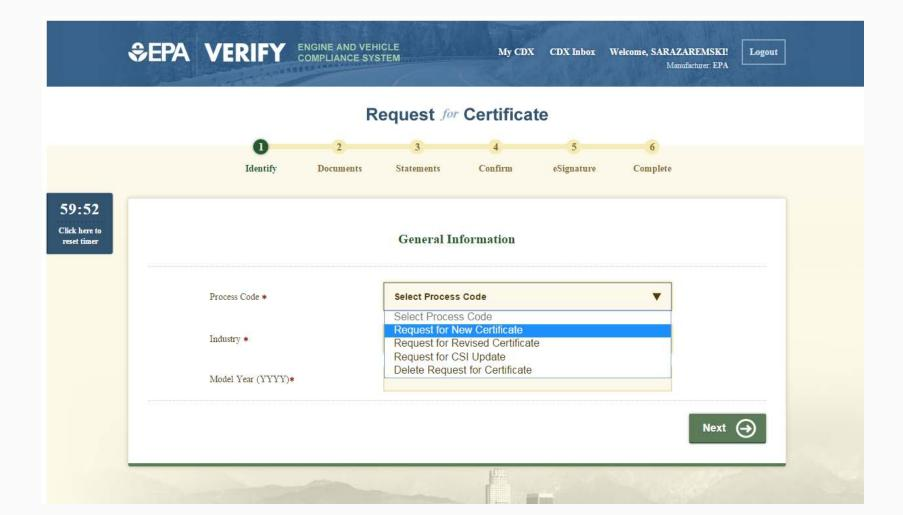




Request for Certificate

- Go to your MyCDX account
 - Click on "CROMERR Signer"
 - Make sure the Program Service Name is "Verify-RFC: Request an Engine, Vehicle or Component Certificate of Conformity (CROMERR)"
 - For General Information Provide:
 - Process Code (Type of Certificate Request)
 - Industry (Snowmobile)
 - Model Year
 - EPA Engine Family Name
 - EPA Permeation Family Name
 - Click "Next"







- Request for Certificate Process Codes
 - Request for New Certificate
 - Request a certificate for a engine family that has not previously been certified.
 - Request for Revised Certificate
 - Request a revised certificate for a certified engine family where the information on the certificate has changed.
 - Request for CSI Update
 - Request a Certificate Summary Information (CSI) update for a certified engine family where updates have been made to the engine family dataset and/or certification documents. This option should only be selected when nothing on the certificate has changed.
 - Delete Request for Certificate
 - Delete a request for a certificate for a engine family that has not been certified.
- Request for Certificate Documents
 - While requesting a certificate you will receive a list of all documents associated with the engine family you are certifying. You must select one of each of the required document types and any additional documents associated with the engine family. If you have multiple versions of a document, make sure you are choosing the correct version.



• If you have any validation errors they will be displayed at the top of each screen.

		R	equest for	Certifica	te		
	1 Identify	2 Documents	3 Statements	4 Confirm	5 eSignature	6 Complete	
5).	EN-BR007 - The Model EN-BR001 - The Certifi for the selected Industry	ication Information		Engine Family Nat			
	Process Code *		Request for N	ew Certificate		•	
	Industry *		Snowmobile			•	
	Model Year (YYYY)*		2015				
		ame	GEPAY0.85127				



• Select all applicable certification documents and click "Next"

		0	2	3	4	5		6	
		Identify	Documents	Statements	Confirm	eSigna	ature	Complete	
Θ	Review Indu	stry Informa	tion					- Cli	ck to Hide Information
	Process Code	Request fo	or New Certificate	Industry		Snowmob	ile		
	Model Year	2016		EPA Engine	Family Name	GEPAY0.8	5127		
0				ents by clicking the file i	ane of document in	ue ili o'olu lexi.			
🕑 F	ilter: Select D	ocument Typ	e V	ument Title 🔺 🔻		ue in boid text.	Document	Гуре 🔺 🔻	Date 🛦 🔻
ØF	File Name 🛦 🔻		e V Doc				APPLICA	Type ▲ ▼ FION FOR FATION FOIA	Date ▲ ▼ 06/03/2015
	File Name 🔺 🔻	z	e V Doc EP:	ument Title 🔺 🔻	cument DataGEPA	AY0.85127	APPLICA CERTIFIC	TIONFOR	



 Provide the Introduction into Commerce Date, Agree to the Compliance statement and click "Review".

	0	Review Industry Information Process Code Request for New C Model Year 2016		nowmobile EPAY0.85127	- Click to Hide Information		
59:39		Review Compliance Documents	- Click to Hide Information				
lick here to eset timer		snow FOI 6.docx	EPA2016Compliance Document DataGEPAY0.85127	APPLICATION FOR CERTIFICATION FOIA	06/03/2015		
		abt plan snow testing.docx	EPA2016Compliance Document DataGEPAY0.85127	AVERAGE BANKING AND TRADING (REPORT)	06/03/2015		
		snow CBI 6.docx	EPA2016Compliance Document DataGEPAY0.85127	APPLICATION FOR CERTIFICATION CBI	06/03/2015	Г	
	τı	Introduction to Commerce Date*	Compliance Statemen		06/17/2015		The CARB Executive
		CARB Executive Order Number					Order Number is only entered
	3. I unconditionally certify that this test group/engine family/vehicle family/evaporative family complies with the requirements of its corresponding part, other referenced parts of the CFR and the Clean Air Act.*						for California- Only families



 Review the information you provided. If you agree click "Sign and Submit"

RFC-COMP-BR003 - Warning: There is an issue regarding the payment of the certification fee for the EPA Engine Family Name (RFC-5/RFC-6) and Model Year (RFC-4) which may delay your certificate request. Please contact your EPA certification representative for more information.

Θ	Industry Information Process Code Request for New C	ertificate Industry	Snowmobile		This warr
	Model Year 2016	EPA Engine Family Name	GEPAY0.85127		will appea
Θ	Compliance Documents				Verify
	File Name	Document Title	Туре	Date	doesn't h
	snow FOI 6.docx	EPA2016Compliance Document DataGEPAY0.85127	APPLICATION FOR CERTIFICATION FOIA	06/03/2015	a record of the require
	abt plan snow testing.docx	EPA2016Compliance Document DataGEPAY0.85127	AVERAGE BANKING AND TRADING (REPORT)	06/03/2015	
	snow CBI 6.docx	EPA2016Compliance Document DataGEPAY0.85127	APPLICATION FOR CERTIFICATION CBI	06/03/2015	fee paym for this
Э	Compliance Statements				engine
	1. Introduction to Commerce Date			06/17/2015	family
		test group/engine family/vehicle family/eva esponding part, other referenced parts of t		l Agree	j



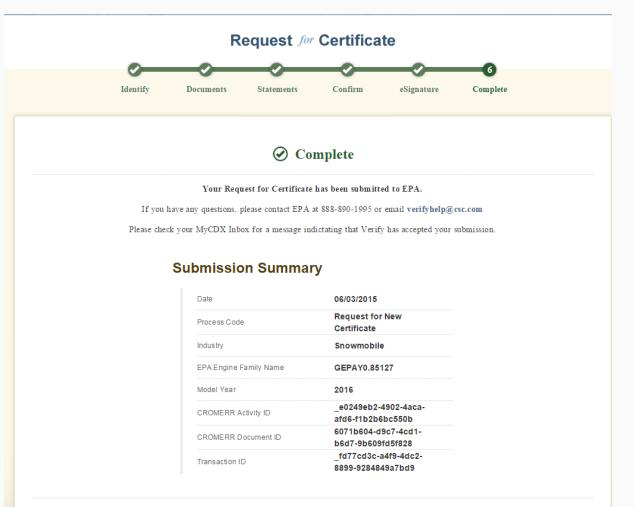
 Read the CROMERR Electronic Signature page and click "Accept" to continue.

I certify, under penalty of law tha document is, to the best of my ki complete. I am aware that there false information, including the knowing violations.	nowledge and belief, are significant penal	, true, accurate, and ties for submitting
	Decline	Accept

• You will need to provide your CDX password and answer one of your secret questions to sign your Certification package. Click

1.Log in to CDX	2. Answer Secret Question	3.Sign File
User:	Question:	
SARAZAREMSKI	Where did you graduate from high	Sign
Password:	school?	
•••••	Answer:	
Welcome Sara Zaremski		
	Correct Answer	







CDX Inbox – Certificate Notifications

SEPA United States Environmental Protection Agency										
Home	About	Recent Announcements	Term	and Conditions	FAQ	Help				
		ntral Data Exchange home page. My Profile Submissio)				Contact Us Logged in as SARAZAR	EMSKI <u>(Log out)</u>	
		l; displaying 1 to 20.	in miscory					Page 1 o	if 40 🕨 🕅	
	<u>From</u>	÷	s <u>Sub</u>	<u>ject</u>			\$	<u>Received</u>	\$	
	<u>Verify</u>	Administrator		Certificate Request for EPA Engine Family GEPAY0.85127 Issued				6/3/2015 4:51:11 PM		
	<u>Verify</u>	Administrator	Req GEP	uest for Certifi AY0.85127 Re	cate for ceived			6/3/2015 4:48:18 P	м	



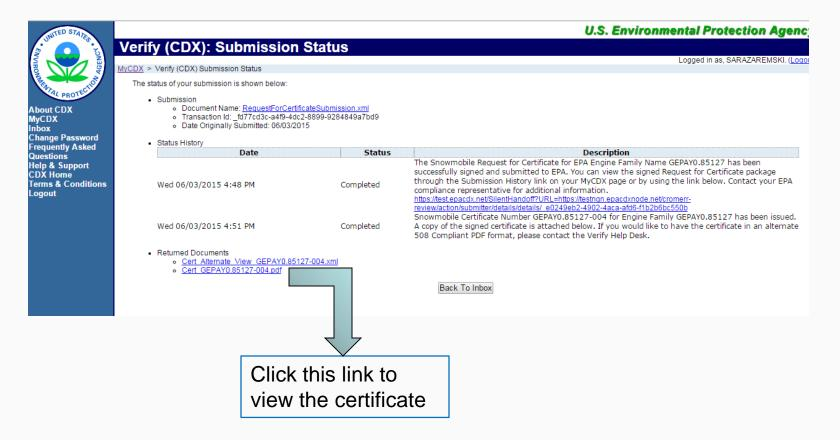
42

CDX Inbox – Certificate Notifications

	≎EP	A United	States Environmental Protection Ager						
	Home	Terms and Conditions	FAQ	Help					
	CDX Central Data Exchange						Contact Us Logged in as SARAZAREMSKI (Log out)		
	MyCDX	Inbox	My Profile Submission	History					
	Certificate Request for EPA Engine Family GEPAY0.85127 Issued								
	From Verify Administrator								
	Date 6/3/2015 4:51:11 PM								
	Snowmobile Certificate Number GEPAY0.85127-004 for Engine Family GEPAY0.85127 has been issued. A copy of the signed certificate is attached below. If you would like to have the certificate in an alternate 508 Compliant PDF format, please contact the Verify Help Desk.								
Click "here"	Trans	action Ide	ntifier: _fd77cd3c-a4f9-4d	c2-8899-9284849a7bd9					
to go	Click	here <mark>to vi</mark> e	ew the status history.						
to the	Thank you for submitting your request to Verify via CDX.								
next screen	Back	to Inbox	Print Delete						



CDX Inbox – Certificate Notifications





Snowmobile Update/Correction Process

- Submit Updated Certification Information through Certification Module
 - Process code: Correction
 - Any changes to documents should be included in this submission
- Process Update through Request for Certificate Module (if a certificate has already been issued)
 - Process Code:
 - Request Update CSI or
 - Request Revised Certificate



Deployment Information

Deployment Information

- The Snowmobile Certification Module will be available to manufacturers starting Friday, July 24, 2015
 - All new applications for certification (including carry over families) will need to be submitted via this new Verify module
 - Updates to any applications submitted prior to July 24, 2015 will need to be updated via Filemaker.



Information Sources

- Verify Website: www.epa.gov/otaq/verify
- Verify Listserver: <u>https://lists.epa.gov/read/all_forums/subscribe?name=verify</u>
- Manufacturer Guidance letters: <u>www.epa.gov/dis</u>
- Verify Help Desk: <u>verifyhelp@csc.com</u>



QUESTIONS

APPENDIX A- REQUEST A MANUFACTURER CODE





Request a Manufacturer Code through Verify

- To submit to Verify you must have a manufacturer code existing in Verify.
- The latest instructions to get a manufacturer code are posted at <u>http://www.epa.gov/otaq/verify/mfr-</u> <u>code.htm</u>.
- You can contact the Verify Helpdesk at verifyhelp@csc.com for additional assistance.



APPENDIX B – SAMPLE CRK LETTERS



CRK Email – U.S. Template

Hello [Persons name here],

A Pre-registration Customer Retrieval Key (CRK) has been created for you to utilize the VERIFY application via the Central Data Exchange (CDX) using the Manufacture Code of [insert MFR here] with a Role of "Submitter" and an ID Type of:

Certification Module: Electric-MC, Portable Fuel Containers, Snowmobile, HD-Evap, HD-Engine CFF

Please contact the CDX Helpdesk at (888)890-1995 or (970) 494-5500 where you will need to refer to this ticket [enter ticket number here] to obtain your CRK VERIFY CRK notification for [enter MFR here]

Once you have received your CRK, please access the CDX website using the following link:

https://cdx.epa.gov/SSL/CDX/preregistration.asp

If you already have a CDX account, you will be asked to provide the password for it.

If you have more than one CDX account, you will be asked to select the one you wish the CRK to be applied to and then provide the password for it.

If you don't currently have a CDX account, you will be asked to create an account with a user ID of your choice.

If you have any questions or require assistance, please contact us by utilizing one of the two contact numbers above or by emailing us at Helpdesk@epacdx.net



CRK Email – International Template

Hello [Persons name here],

A Pre-registration Customer Retrieval Key (CRK) has been created for you to utilize the VERIFY application via the Central Data Exchange (CDX) using the Manufacture Code of [insert MFR here] with a Role of "Submitter" and an ID Type of:

Certification Module: Electric-MC, Portable Fuel Containers, Snowmobile, HD-Evap, HD-Engine CFF

Please contact the CDX Helpdesk at (888)890-1995, 970-494-5500 internationally or by email, <u>Helpdesk@epacdx.net</u> where you will need to refer to this ticket [enter ticket number here] to obtain your CRK VERIFY CRK notification for [enter MFR here]

Once you have received your CRK, please access the CDX website using the following link:

https://cdx.epa.gov/SSL/CDX/preregistration.asp

If you already have a CDX account, you will be asked to provide the password for it.

If you have more than one CDX account, you will be asked to select the one you wish the CRK to be applied to and then provide the password for it.

If you don't currently have a CDX account, you will be asked to create an account with a user ID of your choice.

If you have any questions or require assistance, please contact us by utilizing any of the contact methods as listed above.