

Jen Jordan, Recycling Coordinator

# IOWA CITY: SUCCESSES, LESSONS AND NEXT STEPS IN FOOD WASTE REDUCTION



### BACKGROUND

- Yard waste composting program in place since late 1980s via state yard waste ban at landfills
- Began to include commercial food waste in composting program in 2007
- Began talking about residential food waste reduction and food waste collection
- Pilot ran June to mid-July 2014





### **GOALS & OBJECTIVES OF FTGTW**

- Teach Iowa City residents what the larger social and environmental impacts are of food waste.
- Begin to change social norms regarding food/waste and share the new social norm
- Gain experience implementing FTGTW
- Utilize the opportunity to pilot a curbside organics collection program

## CITY OF IOWA CITY

## THE PILOT: FTGTW

- Invited 300 homes in five neighborhoods selected for mix of age and income
  - + Letters with SASE to return survey
  - + Yard signs in neighborhood
  - + Door hangers
- Open house in each neighborhood
  - + Counter top collection bins and bags
  - + Kitchen scale
  - + Information packets
  - + Face-to-face contact
- × Received pre-surveys from 52 households

## 6 WEEKS



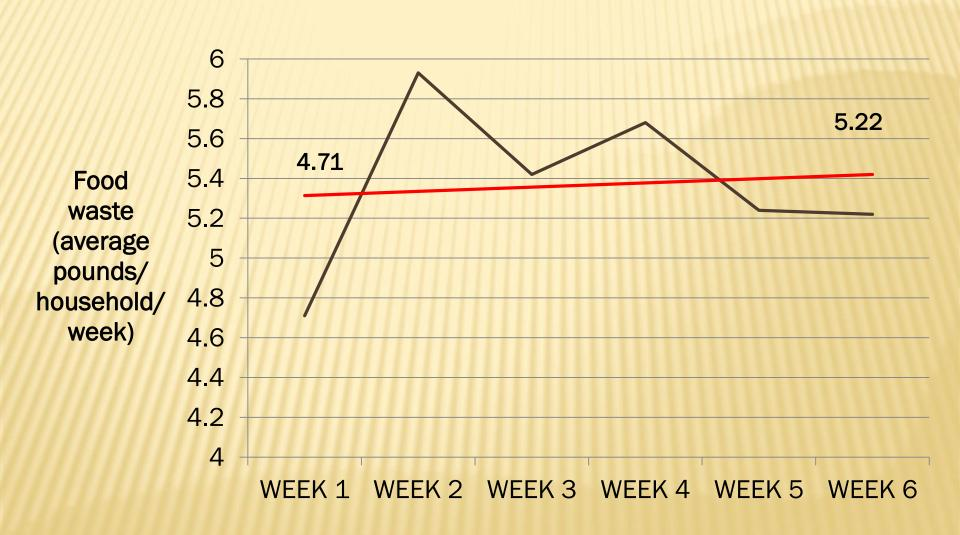
- Measured preventable & inedible waste combined \*\*
- x 1 week baseline \*\*
- × Weeks 2-6
  - + FTGTW strategies via weekly email
  - + Facebook page prompts
  - + Yard signs: encouragement
  - + Data collection: weekly weight

## DATA

- Post-survey
  - + Emailed, sent in mail with SASE, option to drop at envelope in their neighborhood
  - + Received 27/52
- × Weight data
  - + 32/52 returned weekly weight data
- Entered to win gift card from New Pioneer Food Co-op

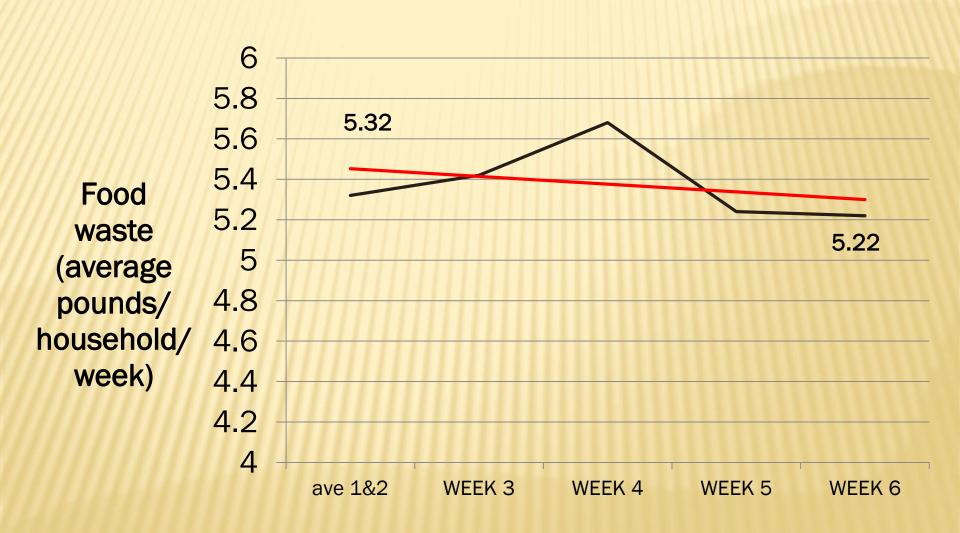
## AVERAGE WEEKLY FOOD WASTE MEASUREMENT (1 WEEK BASELINE)





## AVERAGE WEEKLY FOOD WASTE MEASUREMENT (AVERAGED WEEKS 1 & 2 FOR BASELINE)

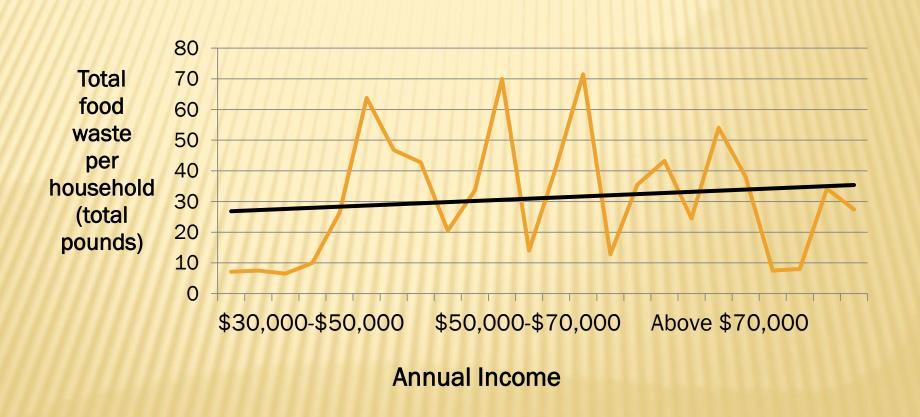






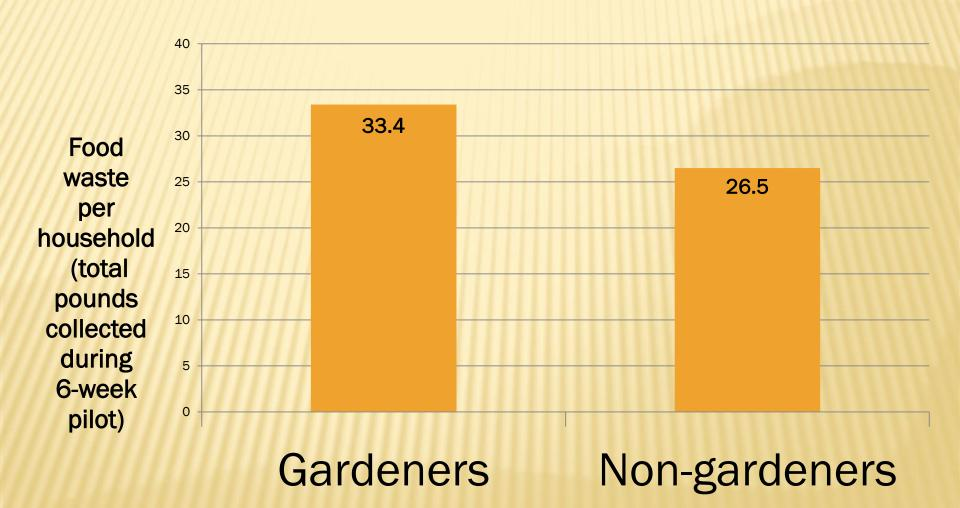
## **DEMOGRAPHIC INDICATORS**

#### Annual Income vs. Food Waste Produced



## CITY OF IOWA CITY

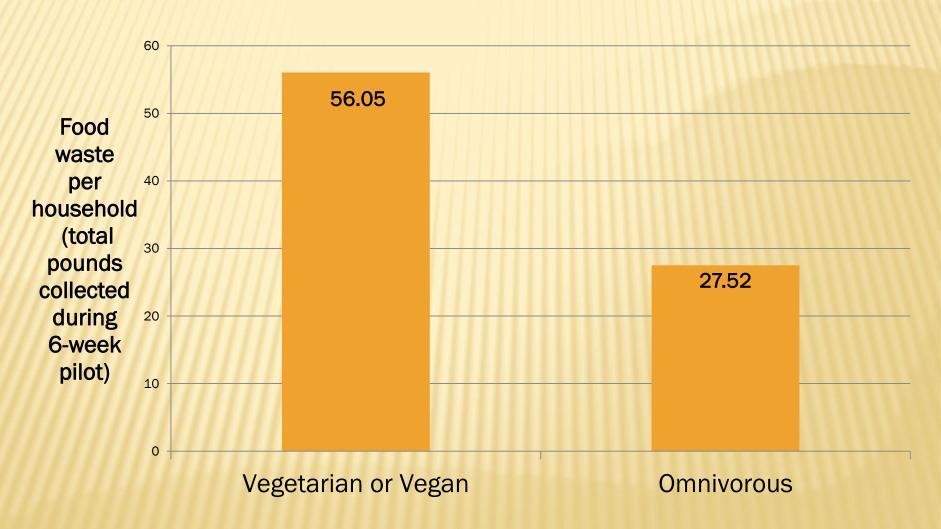
## **DEMOGRAPHIC INDICATORS**



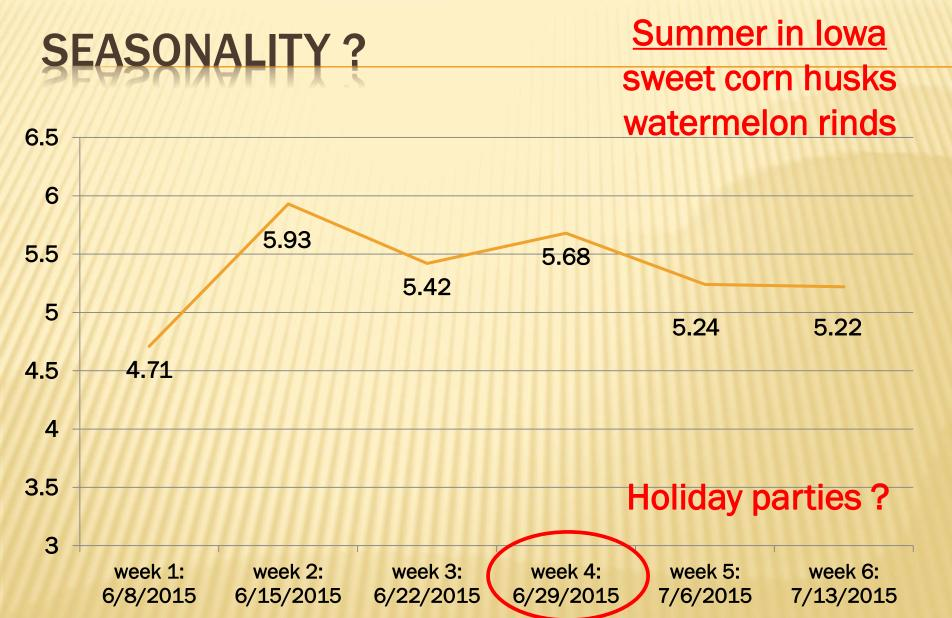
Note: We did not have participants separate out edible vs. preventable food waste

## CITY OF IOWA CITY

## **DEMOGRAPHIC INDICATORS**



Note: We did not have participants separate out edible vs. preventable food waste

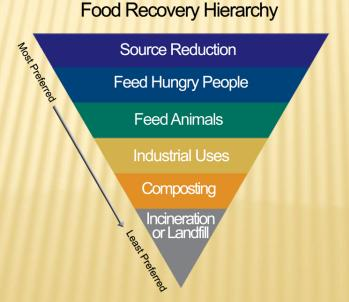


Note: We did not have participants separate out edible vs. preventable food waste



## **CURBSIDE COLLECTION**

- \* Tried several collection containers
  - Received positive helpful feedback on potential program and container types
- Key message: REDUCE then compost







item	est. costs	actual cost	cost per household (based on 52 initial participants)	source
staff time	\$ 10,000	\$ 9,178.50	\$ 176.51	ICLF
education	\$ 750	\$ 1,018.27	\$ 19.58	ICLF
containers & bags	\$ 750	\$ 517.27	\$ 9.95	Refuse Division, ICLF
scales	\$ 2,500	\$ 390.00	\$ 7.50	ICLF
Scales	Ψ 2,500	φ 390.00	φ 1.50	IOLI
TOTAL costs	\$ 14,000	\$ 11,104.04	\$ 213.54	



## FEEDBACK & LESSONS

#### \* Feedback

- + strategies: "easy" or "somewhat easy" to use
- + "I am now more aware of food going to waste in my household."

#### × Lessons

- + \*\*Do longer baseline and measurement periods
- + \*\* Separate edible from preventable food waste



## **ONGOING STEPS**

- Ongoing outreach for food waste reduction
  - + Rap: Love your Mother! (complete)
    <a href="https://www.youtube.com/watch?v=65AMXyzEhd8">https://www.youtube.com/watch?v=65AMXyzEhd8</a>
  - + Program at Senior Center (completed)
  - + Food films with Iowa City Public Library (planned for fall)
  - + Farmers Market tabling (planned for fall)
- Presented plan to City Council in June 2016
- Curbside collection roll-out: September goal