Trends in Intermodal Freight Transport



Ken Miller

Vice President, Intermodal J.B. Hunt Transport, Inc.





Ken Miller, VP of Intermodal Operations

SINGLE SOURCE • INTERMODAL • DEDICATED • FINAL MILE • TRUCKLOAD • LESS THAN TRUCKLOAD • REFRIGERATED • FLATBED • EXPEDITED




A FORTUNE 500 COMPANY

SERVICE REVIEW: MARKET SHARE

- Market overview (segment specific)
 - Market size: \$12 Billion
 - Capacity: 205,000 53-foot Containers
 - Industry outlook: Growing at > 7%
- Our position
 - 25 28% of overall market (revenue and/or capacity)
- Opportunities
 - Highway Conversion
 - Customer Deliveries
 - New Services Canada/Mexico/Eastern Network Expansion
- Roadblocks
 - Market Share
 - Competitor Actions

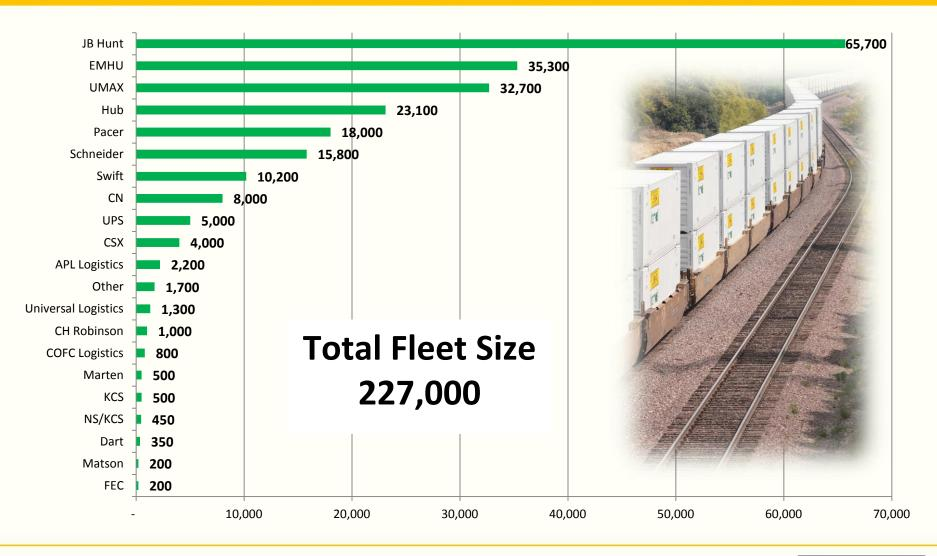


Intermodal Rail Carrier Industry Comparison





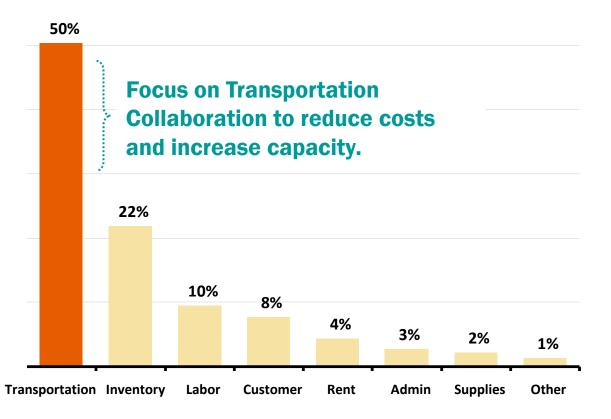
Estimated 53' Domestic Fleet by Owner





Transportation is generally the greatest cost in the supply chain.

LOGISTICS COST BREAKDOWN



Source: Establish, Inc/Herbert W. Davis and Company 2006 Database



Today's Supply Chain Landscape

- Shippers are looking for partners with flexible, comprehensive, value added solutions
- Steadily increasing freight demand
- Truckload capacity continues to tighten
- Supply/demand balance becoming an issue
- Intermodal volumes continue to rise and take highway share
- Diesel prices remain elevated

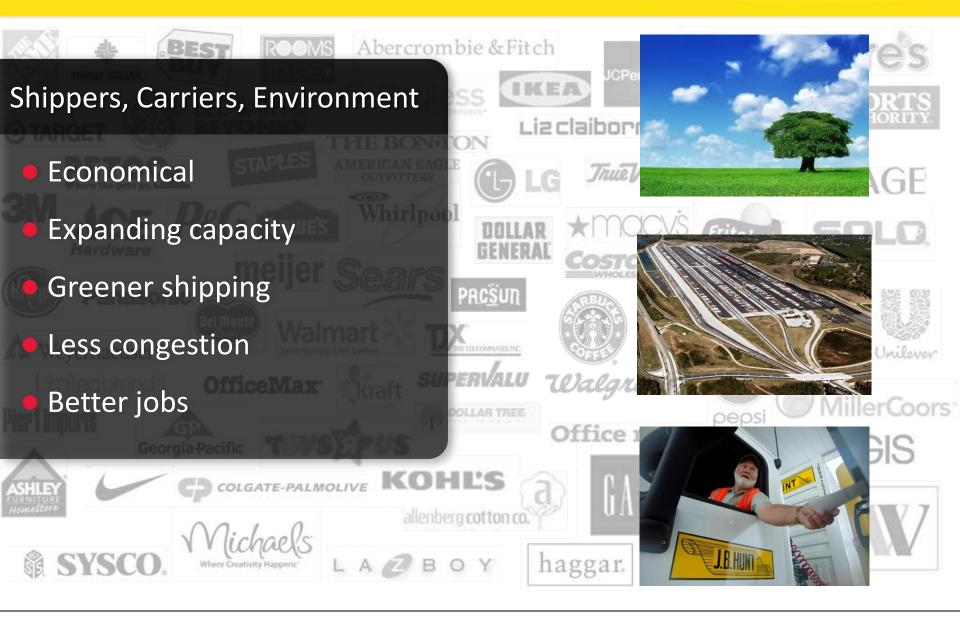


Top Supply Chain Challenges (Next 2-5 Years)

- Tightening driver market
- Government regulations
 - CSA EOBR mandates Hours of Service CARB
- Aging equipment leads to replacement at higher cost basis
- Highway infrastructure congestion and deterioration
- Access to capital
- Fuel
- Managing Budgets



Intermodal Benefits Are Driving Change





So Why Hasn't More Freight Been Converted?

Some Shippers Say...

• "I had a bad experience with Intermodal 15 years ago."

• "Shipping requirements won't allow Intermodal."

"Intermodal transit is slow and variable."

"Won't work for my customers."

