# PG&E's Solar Choice Program





An Introduction to Community Solar Programs
March 9, 2016



### April 2012

• PG&E files a Green Tariff application

# April 2013

 PG&E files a Settlement Agreement with several parties for a "steel in the ground" renewables option

# September 2013

 Governor Brown signs SB 43, the Green Tariff Shared Renewables Program bill, into law

# December 2013

• PG&E files testimony, showing conformance with SB 43

### January 2015

 CPUC Decision approves applications of the 3 IOUs, with modifications

# PG&E's Solar Choice Program Basics

Energy Source	Pool of Solar Projects			
Project Size	.5 to 20 MW			
Project Location	PG&E Service Area (Northern and Central CA)			
Customer Purchase	50 or 100% of usage			
Transaction	Premium on PG&E Bill			



### First-Come, First-Served

- PG&E bundled electric customers\* are eligible for the program
  - Certain usage limitations apply for large customers
- 272 MW program cap, of which **45 MW are reserved** for residential customers.
- Enrollment open **until 2019** or until cap is reached, whichever comes first.
  - Once a customer enrolls, he/she may stay on the program beyond this date.
- Customers can leave the program at any time, without penalty.

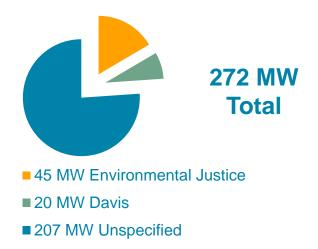


<sup>\*100%</sup> Standby, non-metered service and Transitional Bundled Service customers are not eligible to participate. NEM customers will not be eligible initially but will be allowed to participate at a later point in time.



### **Incremental, New Solar Projects**

- In response to customer enrollment, PG&E will issue competitive solicitations for the power and sign long-term contracts for new solar resources within our service area.
- Independent of customer enrollment, 52.75
   MW of solar resources have been
   procured to meet the 50 MW minimum
   CPUC advance procurement goal.



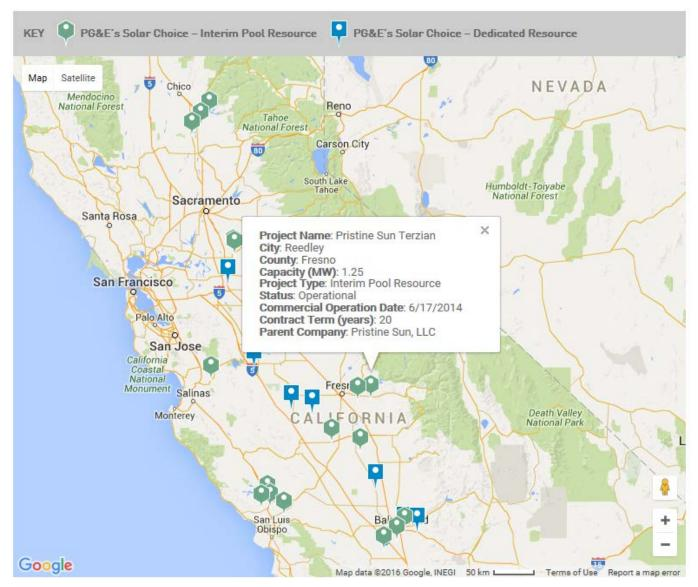
#### **Interim Resources**

 Prior to new projects coming online, participants to be served by recently developed solar resources of the same type from PG&E's Renewables Portfolio Standard (RPS) program.

### **Beyond State Mandate**

• All program resources are **above and beyond** PG&E's renewables portfolio requirements.

# Project Map





## PG&E's Solar Choice Pricing

Customers may enroll for 50% or 100% of their electric usage and remain on their regular base rate schedule.

In addition to regular charges, customers are assessed the following charges on enrolled kWh every month:

The total customer premium ranges from **2.81 to 4.85 cents/kWh**, depending on the customer class.

The current residential customer premium is **3.58 cents/kWh**.

#### **Details of Electric Charges**

01/25/2016 - 02/23/2016 (30 billing days)

Service For:

Service Agreement ID:

Rate Schedule: E6 TB Residential Time-of-Use Service

Enrolled Programs: SmartRate™, PG&E's Solar Choice Plan - 100%

				▼	
01/25/2016 - 02/23/2016	Your Tier Us	age	1 2	3	4
Tier 1 Allowance	255.00	kWh	(30 days <sub>X</sub> 8.5	5 kWh/da	ay)
Tier 1 Usage					
Part Peak	37.350000	kWh	@ \$0.17017		\$6.36
Off Peak	217.650000	kWh	@ \$0.15334		33.37
Tier 2 Usage					
Part Peak	11.205000	kWh	@ \$0.20413		2.29
Off Peak	65.295000	kWh	@ \$0.18730		12.23
Γier 3 Usage					
Part Peak	15.531600	kWh	@ \$0.26166		4.06
Off Peak	90 520800	kWh	@ \$0 24483		22.16
PG&E's Solar Choice Plan Deta	ils <sup>1</sup>				
Solar Charge	437.552400	kWh	@ \$0.09550		41.79
Program Charge	437.552400	kWh	@ \$0.01368		5.99
PCIA	437.552400	kWh	@ \$0.02323		10.16
Generation Credit	437.552400	kWh	@ -\$0.09660		-42.27
Inergy Commission Tax					0.10

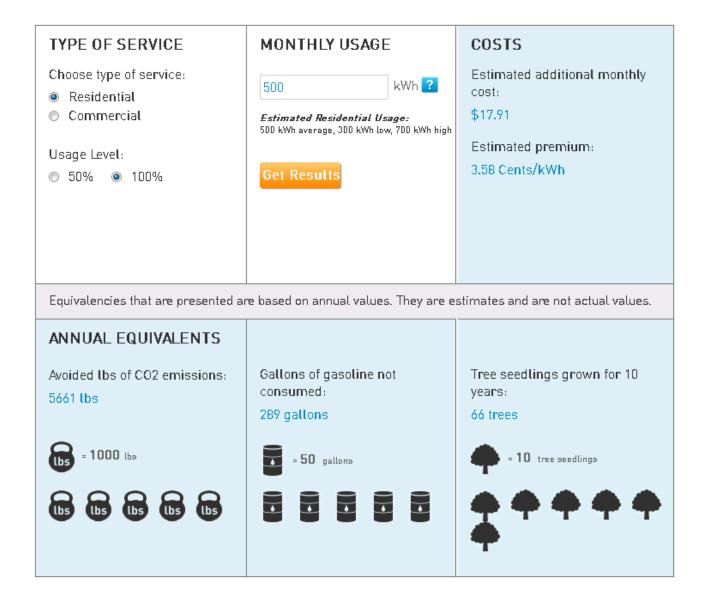
#### Total Electric Charges

\$96.27

2015 Vintaged Power Charge Indifference Adjustment (PCIA)

<sup>&</sup>lt;sup>1</sup> Your total cost of participating in PG&E's Solar Choice Plan this period is **\$15.67**. This is included in the Total Electric Charges amount. If you have any additional questions, please visit our website at **pge.com/solarchoice**.







### **Independent Certification**

 PG&E's Solar Choice program is Green-e Energy certified, the nation's leading voluntary certification program for renewable energy



#### **Verification Process**

- RECs support new projects built for the voluntary market, not to satisfy a state or federal requirement
- Marketing Compliance review to ensure accuracy of marketing claims
- Annual verification audit of accounting and tracking of certified energy



# PG&E's Solar Choice Customer Benefits

### **Deliveries from Day 1**

Through the use of the interim pool of resources, customers can purchase solar energy from existing resources while new projects are developed to meet program demand.

#### Can Move with You

Customers can retain their participation in the program when they move within the PG&E service area.

#### **Drives the Growth of New Solar**

By participating in the program, customers are driving the development of new renewable energy facilities and green jobs in California.

### **Local Project Development**

• For ongoing procurement, projects will be solicited in the communities with the highest level of enrollment, and elsewhere as demand warrants.







## **Thank You**

Karly Silicani Sr. Product Manager K5SG@pge.com

www.pge.com/solarchoice

