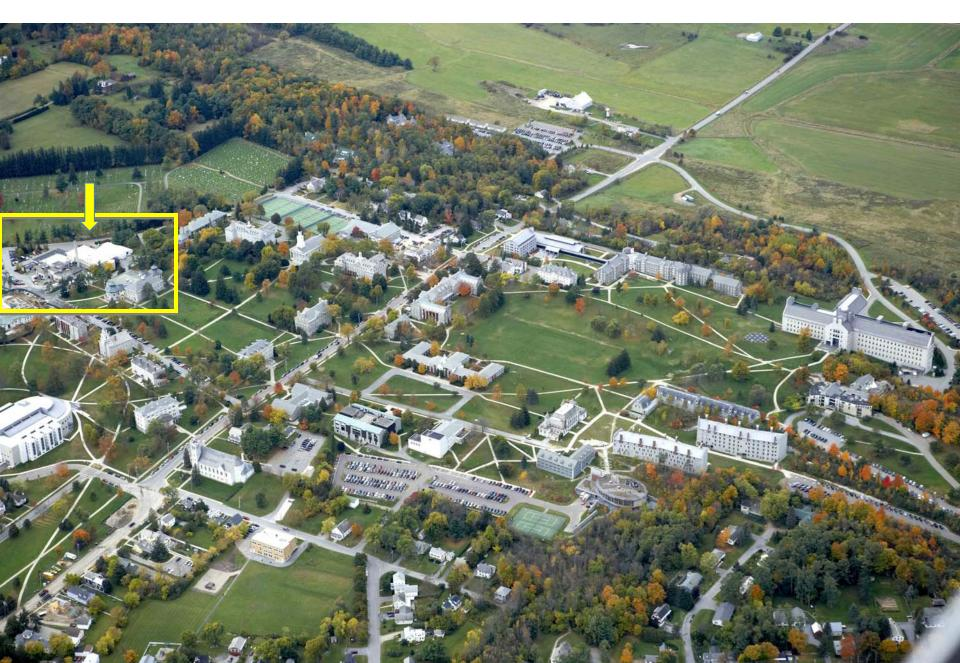
What gives a college power?

Middlebury College Biomass Gasification Combined Heat and Power Plant

> Jack Byrne, Director Sustainability Integration Office Middlebury College May 19, 2009

Where Is It? Why Is It There?









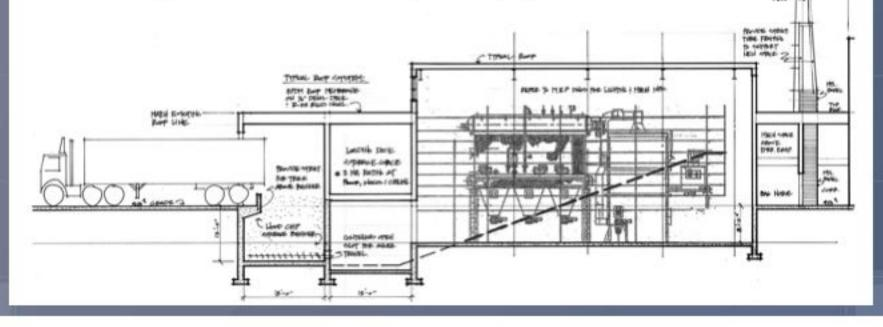




PROGRAM – Biomass Plant


Middlebury has set specific criteria for the Biomass Plant:

- Achieve an average steam capacity of 16,000 #/hr.
- Achieve approx. 50% reduction in Middlebury's oil consumption
- Operate the plant 350 days/yr.
- Shutdown for maintenance only 15 days/yr
- Provide 2 days of wood chip storage at the plant.
- · Design for a choice of wood chip delivery systems





MIDDLEBURY COLLEGE










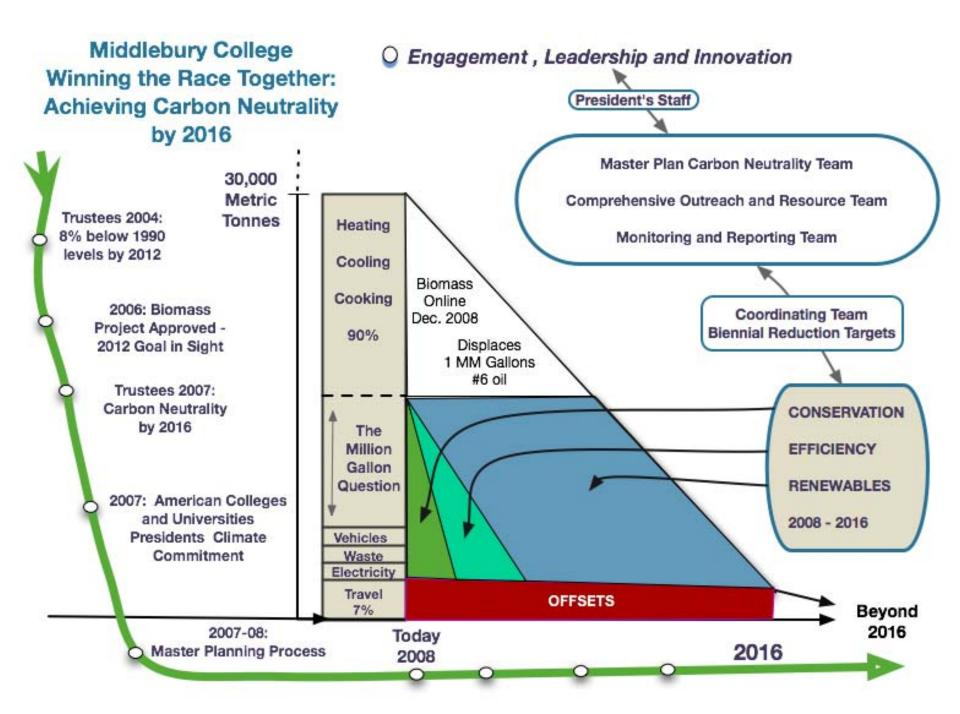








	# 6 Oil Boiler	Wood Fired Boiler		Cap Maint &	
Year	Operating cost	Operating cost	Debt Service	Depreciation	Annual Savings
2008	\$ 1,658,763	\$ 782,735	\$ 788,660	\$ 241,050	\$ (153,682)
2009	1,708,526	806,217	788,660	241,050	(127,402)
2010	1,759,781	830,404	788,660	241,050	(100,332)
2011	1,812,575	855,316	788,660	241,050	(72,451)
2012	1,866,952	880,975	788,660	241,050	(43,733)
2013	1,922,961	907,405	788,660	241,050	(14,154)
2014	1,980,649	934,627	788,660	241,050	16,313
2015	2,040,069	962,666	788,660	241,050	47,693
2016	2,101,271	991,546	788,660	241,050	80,015
2017	2,164,309	1,021,292	788,660	241,050	113,307
Assum	ptions = Go live	in 2008; #6 Oil \$1.4	5 per gallon (2006),	inflated 3% per	year; Chips



Biomass Gasification - Fuel Supply

Ideally:

- Single source 3-5 yr. contract
- From FSC or sustainably managed woodlands
- Price in our comfort zone
- From within a 50 mile radius
- Supplied (almost) just-in-time

Reality

- Multiple sources 3 yr. contract
- Sustainable practices vary
 - collaborative relationships
- Price in our comfort zone
- From within a 50-75 mile radius
- Supplied (almost) just-in-time

Biomass Feasibility Study by Vermont Family Forests and Biomass Energy Research Center 2005

Addison and Rutland counties woodshed:

- private forest acreage best suited to producing trees
 - not wetland,
 - not steep sloped,
 - not shallow soil,
 - far enough from waterways,
 - not preserved or conserved for other purposes,
 - not high quality wood better for value added uses
- 269,250 tons of low quality wood per year
- demand for low quality wood in the woodshed = 109,592 tons/yr.
- net availability of about 160,000 tons per year

Biomass Gasification - Fuel Supply





Willow Test Plot - Partnership with SUNY ESF

- Earlier test plots in upstate NY 25 to 30 tons/ac. (45% moisture)
- 10 acre test plot 30 varieties of willows
- Year 1 clear and plant
- Year 2 cut back and grow
- Year 3 grow
- Year 4 grow and harvest (15 to 20 ft. height)
- Harvest every three years thereafter up to 21 years
- Use corn harvester with modified cutting head
- Three plots of 400 acres could each potentially supply 10,000 tons per year

