Plastics Recycling Doesn't Need to Be So Confusing!

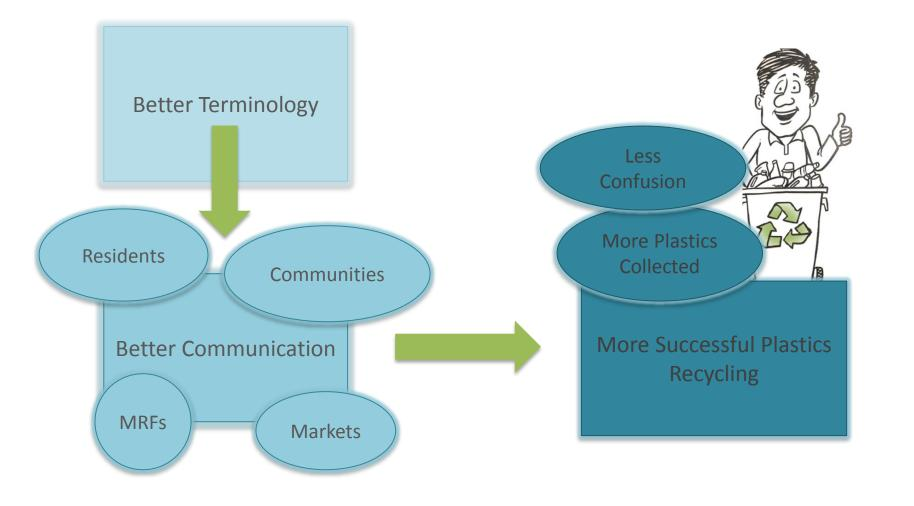


Tonya Randell Moore Recycling Associates EPA SMM Webinar Series October 15, 2015



A project managed by RECYCLING ASSOCIATES INC. and sponsored Chemistry Plastics Division

Better Terminology = Better Recycling







The Terms and Tools

Goal: increase the quality and quantity of plastics collected and to facilitate better tracking.

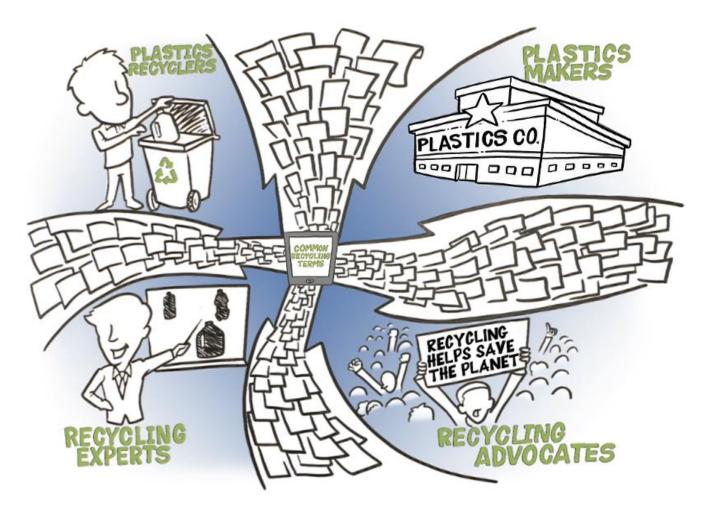
Outreach Terms: Common terminology and simple tools for community recycling programs in the US and Canada to help these programs communicate more effectively to residents about plastic recycling.

Commodity Terms: streamline communications in the plastics value chain- buying and selling plastics that have been collected.





Stakeholder Engagement







Advisory Group:

- Tamsin Ettefagh, Envision Plastics
- Kate Eagles, NAPCOR
- Jon Stephens, Avangard Innovative
- Kurt Humes and Rebecca Jewel, Waste Management
- Steve Thompson, Curbside Value Partnership*
- Pete Adrian, Lake County, IL
- Diana Gentilcore, EPS Industry Alliance
- Michael Westerfield, DART
- Liz Bedard, APR
- Kenny Luong, Ming's Recycling Corp













Ming's Recycling Corporation	(APR)	The Association of Postconsumer Plastic Recyclers
---------------------------------	-------	--



*now Recycling Partnership



Why? Consistent Terms = Consistent Data



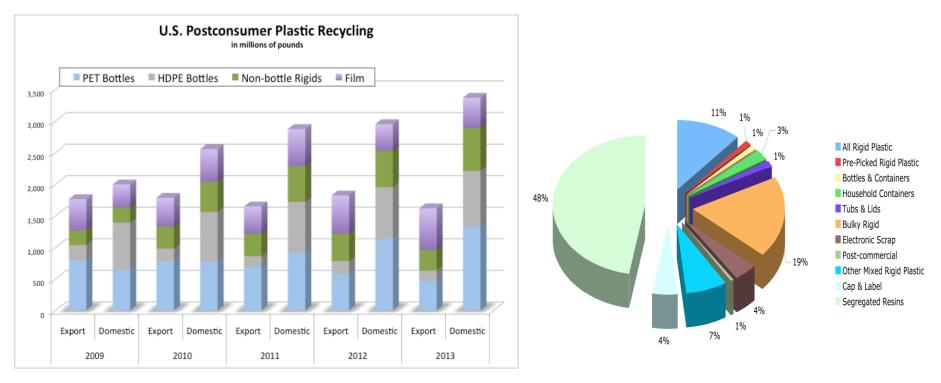








Why? Critical Plastics Data



2012 Sources for Non-Bottle Rigid Plastic Data

Annual Plastic Recycling Reports





Why? Critical Plastics Data (cont.)



Bale Audits & MRF Studies



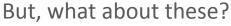
Plastics Recycling Terms & Tools Better Communication... Better Recycling



The Challenge









rs. Paper Retriever for paper only recycling





Resource Introduction

Outreach Terms, Images, and Tool to build program flyer

Commodity Terms to support communication between programs, MRFs, and markets.

Found on RecycleYourPlastics.org:





Terms and Tools

Terms & Tools Home | Feedback | login



Plastics Recycling Terms & Tools

Better Communication... Better Recycling

This resource provides common terminology to help streamline communications for community recycling programs throughout the U.S. and Canada. Its goals are to strengthen consumer education and increase the quantity and quality of plastics recycled.

Click each section below in succession to learn more

Overview

1	What are the Terms & Tools?	+
2	Who created the Terms & Tools?	+
3	Why every community should use the Terms & Tools	+

How to Use the Outreach Terms

4	Before/After Example Using the Outreach Terms	+
5	Tool: Use the New Outreach Terms	÷
6	The Plastics Recycling Outreach Terms (complete list)	+

Additional Outreach Resources/Tools

7	Image Gallery: A picture is worth a thousand words	÷
8	Further Your Outreach with Re-TRAC	÷
9	Plastic Film & Bag Recycling	+

Video



New Communications Tools for Recycling Professionals

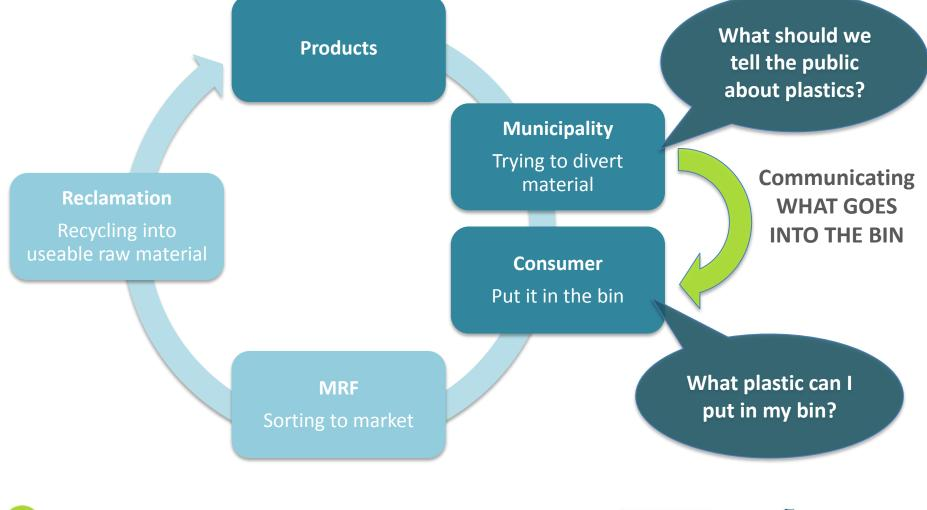
RecycleYourPlastics	
Subscribe 8	1,088
🕂 Add to < Share ••• More	1 7 #1 0

https://www.youtube.com/watch?v=zbcVQ2_8UU4





Outreach Terms for Residents



A project managed by

RECYCLING ASSOC

American'

Council

and sponsored

- Chemistry Plastics Division



Why Use the Outreach Terms?

"We need to do a better job of helping the public navigate the complexities of plastics recycling, and we need to do so in alignment with how MRFs and plastics recyclers see those materials. Taking positive steps, such as using the Terms & Tools, will help address contamination issues and yield loss throughout the system."

Scott Mouw, NC Recycling Section Chief





"By organizing recycling terminology for plastics in a form that is universally acceptable to collectors, MRF's and primary markets, we now have more space to consistently communicate with our communities what plastics are acceptable in their recycling carts."

Pete Adrian, Solid Waste Au County (IL)



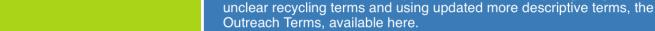
A project managed by **RECYCLING ASSOCIATES INC.** and sponsored

American^{*} Chemistry Council

Community Outreach

4 Steps to Build Your Program:

- 1 Main Program Category
- 2 Additions
- **3** Exclusions
- ④ Optional Notes/Instructions



The terms laid out on this site provide options that will help you be as succinct or as detailed as you wish. You choose what fits best for your program and any particular outreach vehicle (flyer, website, etc.) A more detailed program might look like this:

BEFORE & AFTER RECYCLING PROGRAM TERMINOLOGY

This schematic compares a hypothetical plastics recycling program using

Before/After Example Using the Outreach Terms

BEFORE

Plastic #1 - #7

AFTER

Succinct Plastic Bottles & Containers

Use more descriptive terms your residents can relate to:

PLEASE RECYCLE: Plastic Bottles & Containers

- Plastic Soda, Water and Other Drink Bottles
- Plastic Food and Household Bottles / Jars
- Plastic Tubs & Lids
- Plastic Produce, Deli & Bakery Containers, Cups, Trays
- Plastic Non-food Containers & Packaging

Plastic Buckets

- * Empty, flatten and put caps back on bottles / jars
- * Rinse or wipe clean all food or other residue from bottles

EXCLUSIONS:

No Containers that held Hazardous Products



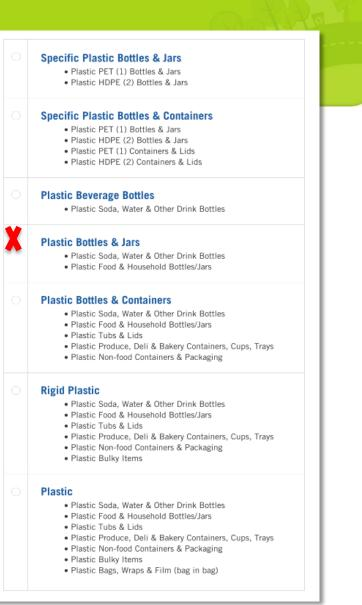
Step 1: Main Program Categories

Select the Main Program Category that best describes the plastics you will accept.





A project managed by



American'

Council

and sponsored

RECYCLING ASSOCIATES INC

- Chemistry Plastics Division



Step 2: Additions

Additions can be added to one of the seven Main Categories OR can be used as individual selections, if the Categories don't fit your program.





	Plastic PET (1) Containers & Lids
	Plastic HDPE (2) Containers & Lids
	Plastic PP (5) Bottles
	Plastic PP (5) Containers & Lids
X	Plastic Tubs & Lids
	Plastic Tubs
	Plastic Non-food Containers & Packaging
	Foam Food Service & Other Containers
	Foam Blocks & Shapes
	Plastic Bulky Items
	Plastic Toys
	Plastic Buckets
	Plastic Flower Pots
	Plastic Bags, Wraps & Film (bag in bag)
	Plastics Bags



Step 3: Exclusions

Only include the most important **Exclusions**. Too much information may leave your residents feeling overwhelmed and they won't pay attention to the important details.











Step 4: Notes/Instructions & Finish

Add **Notes** at the end of your program list to provide clear, additional directions.

You're Done!

Now, either create a **Program Flyer** OR use the **Royalty-Free Images** to create your own in- house flyer.









Create Your Own Flyer

- Pulls in
 - Program selections
 - Image selections

Add

- Logo
- Community info
- Contact info



PLEASE RECYCLE:

Plastic Bottles & Containers

- Plastic Soda, Water & Other Drink Bottles
- Plastic Food & Household Bottles/Jars
- Plastic Tubs & Lids
- Plastic Produce, Deli & Bakery Containers, Cups, Trays
- Plastic Non-food Containers & Packaging

Plastic Buckets

OH AND BY THE WAY...

Empty, flatten and put caps back on bottles/jars * Rinse or wipe clean all food or other residue from bottles & containers

EXLUSIONS:

No Containers that held Hazardous Products No Bags, Wrap or Film Plastic No Foam











For more information contact: Tonva Randell.

Tonya.Randell@moorerecycling.com



Image Gallery

- **Royalty-free**
- Acceptable items and exclusions
- Provided in • JPEG, TIFF, and EPS
- EPS allows for easy layering

Thank you!







Image Gallery

These images are royalty-free and can be downloaded and used as needed.

Plastic PET (1) Bottles & Jars



MOORE and sponsored A project managed by RECYCLING ASSOCIATES INC

Screw-top bottles for soft drinks, ice tea and

Download formats:



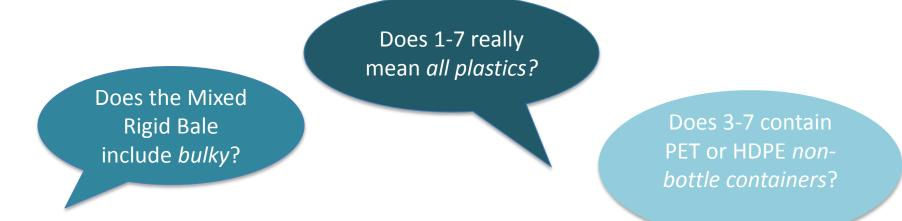
other beverages

- Download formats:

American' - Chemistry Plastics Division Council

Value Chain Communication-Room for Improvement?

What kind of bale is it, really?

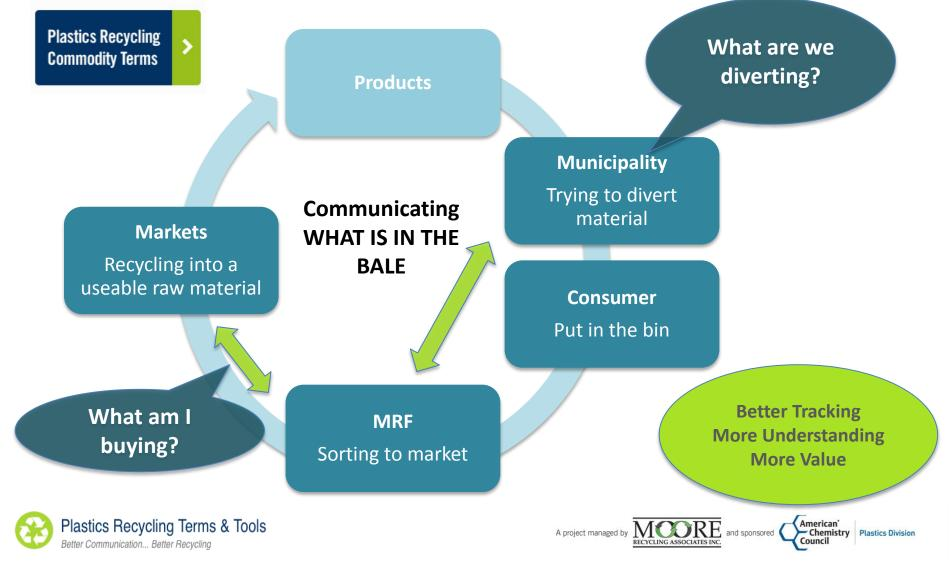


There will always be nuances, but we can do better.





Commodity Terms: Communications with MRFs and Markets



Why Use the Commodity Terms?

"Waste Management recognizes the importance of communicating with one voice - to communities and their residents about what to put in the bin, and with markets about what is being sold. Common terminology helps us achieve that goal."

Susan Robinson, Sr Public Affairs Director, Waste Management







Bale Specs

Mixed Rigid Plastic

TERMINOLOGY (Click below blue terms for APR Model Bale Spec)	DEFINITIONS
PET & HDPE Bottles	PET & HDPE Bottles
Commingled Plastic Bottles	The market mix of bottles: Primarily PET and HDPE bottles with some other bottles
Tubs & Lids	Non-bottle rigid household containers - primarily PP and PE, No bulky rigid plastic
Tubs & Lids: with Bulky	Tubs and lids; Bulky rigid plastic (includes buckets, totes, crates, lawn furniture, carts, storage bins) - primarily PP and PE
PE/PP Bottles, Containers & Bulky	PE & PP bottles and containers; Bulky rigid plastic (includes buckets, totes, crates, lawn furniture, carts, storage bins)
Mixed Clamshells	A mixture of PET, PS, PVC, PLA thermoformed containers: trays, cups, clamshells boxes
Bulky Rigid Plastic	Primarily PE and PP (includes buckets, totes, crates, lawn furniture, carts, storage bins and other large items)
Pre-picked Rigid Plastic: No Bulky	Bottles and containers with the PET & HDPE bottles removed: includes Non-PET and non-HDPE household bottles and all non bottle containers (thermoform packaging, cups, trays, clamshells, tubs and lids)
Pre-picked Rigid Plastic: with Bulky	All rigid plastic with PET and HDPE bottles removed: includes non-PET and non- HDPE household bottles, all non bottle containers (thermoform packaging, cups, trays, clamshells, tubs and lids), and Bulky rigid (includes buckets, totes, crates, lawn furniture, carts, storage bins and other large items)
All Rigid Plastic: No Bulky	All bottles and containers (includes thermoform packaging, cups, trays, clamshells, tubs and lids)
All Rigid Plastic: with Bulky	All bottles and containers (includes thermoform packaging, cups, trays, clamshells, tubs and lids); Bulky rigid (includes buckets, totes, crates, lawn furniture, carts, storage bins and other large items)
Diastias Dasselius Tamas 8 Tasla	





American^{*} Chemistry Council

Other Resources- Plastic Film

Additional Outreach Resources/Tools

Image Gallery: A picture is worth a thousand words
 Further Your Outreach with Re-TRAC
 Plastic Film & Bag Recycling
 Plastic Film & Bag Recycling
 Clean & dry plastic film packaging, bags & wraps
 Bags &

Also look for any packaging with this How2Recycle label

American'

Council

PLASTIC

- Chemistry Plastics Division

dy bar wrappers, chip bags, six-pack rings or degradable bags PlasticFilmRecycling.org

and sponsored

RECYCLING ASSOCIATES INC

A project managed by





Find the Terms & Tools



www.RecycleYourPlastics.org/termsandtools

www.RecycleYourPlastics.org/commodityterms





Join Us!



Tell us what you're doing, if you plan to use the Terms, or how to make the Terms & Tools more USEFUL. Plastics Recycling Terms & Tools

Better Communication... Better Recycling

American Chemistry Plastics Division

Council

A project managed by MUOKE and sponsored

RECYCLING ASSOCIATES INC



Please contact me for more information and to provide feedback.

Tonya Randell Moore Recycling Associates tonya.randell@moorerecycling.com 919 360 4045

www.MooreRecycling.com



