Upcoming Outreach

- All outreach events can also be found at:
 - http://epa.gov/oppt/newchems/epmn/epmn-index.htm
- Today September 30, 2015 from 1:00 4:00 p.m. The subjects will be discussion of Notice of Commencement (NOC), Biotech, Bona Fide, and SNUR Alternate Control Measures electronic submissions.
 - Conference phone number within the U.S. (877) 608-6616, outside the U.S. (706) 679-4304
 - Conference ID: 9369481
 - Access the session at:
 https://epa.connectsolutions.com/nocbiotechbonafideacm/





Section 5 Notices and Supports Bona Fide Notice, Biotechnology, NOC, and ACM Demo

September 30, 2015

Office of Chemical Safety and Pollution Prevention

Agenda

Speaker: Dr. Kathryn Schechter, CESSD/ICB

- Manage eTSCA Thick Client Files
- Import XML
- Add/Manage Facilities
- Section 5 Notices and Supports Modules
 - Bona Fide Notice
 - Biotechnology
 - Notice of Commencement (NOC)
 - Alternative Control Measures (ACM)
- Resources

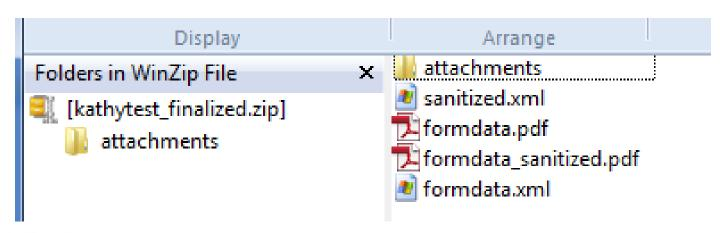
Manage eTSCA Thick Client Files

- There are 3 variations of files:
 - Draft file (editable, does not have form pdf or sanitized data)
 - Finalized file (read-only, contains form pdfs and sanitized data)
 - Copy of Record (read-only, contains form pdfs and sanitized data)



Manage eTSCA Thick Client Files, Continued

- The eTSCA thick client files can be opened with:
 - The eTSCA software (to see the data, print the pdf, open/export attachments)
 - WinZip (either right click and select "Open with" or change the extension to .zip)
 - Draft file will contain only xml and attachments
 - Finalized files and CoRs will contain:

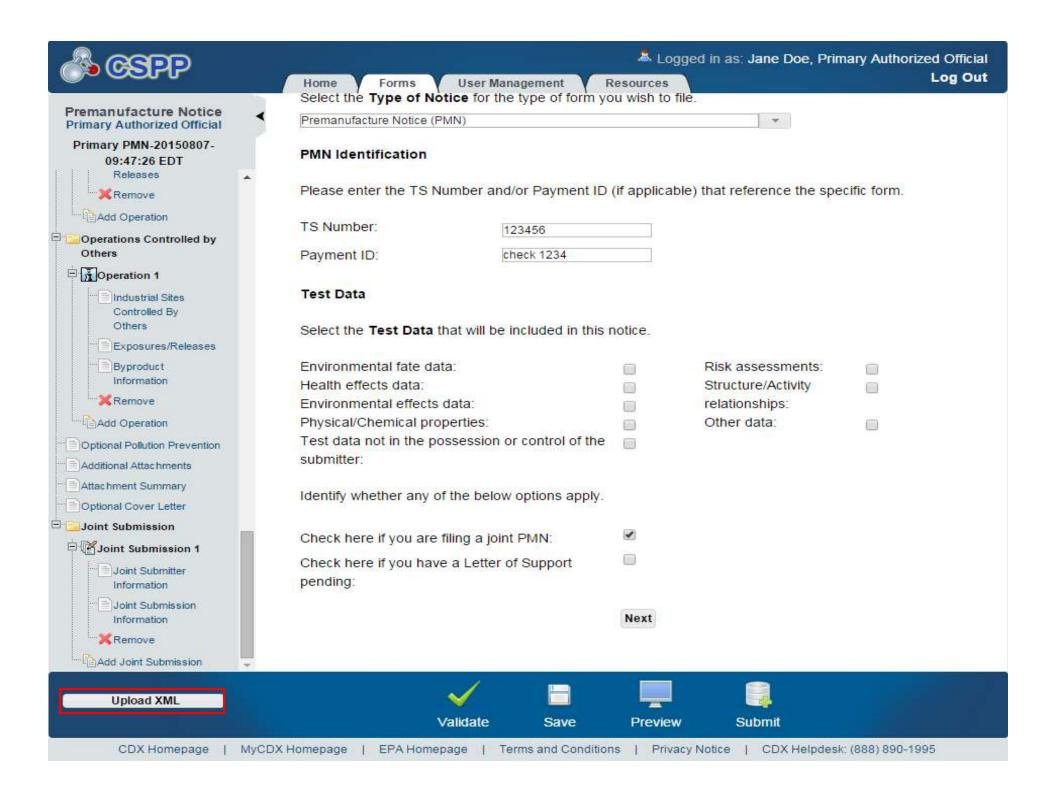


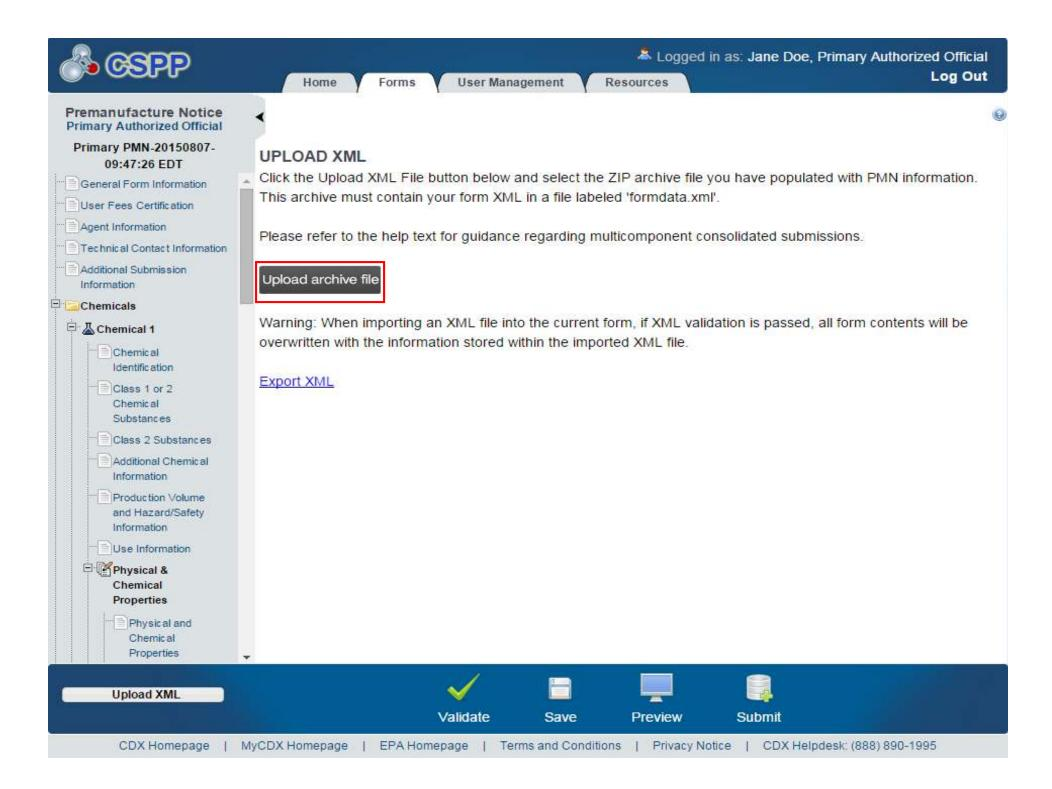


Import XML

Import XML







Upload XML File Types

- Upload XML applies to a PMN form only
- From data generated using the eTSCA Thick Client (filename.pmn_tsca)
 - Already in the proper format for importing
- From an XML file
 - Generated by the ePMN thin client (could be used to copy from PMN into another)
 - Name the file formdata.xml
 - Create a .zip file; add the formdata.xml file to the .zip file
- Modified XML Schema; generated by an outside source based on the Section 5 XML schema



Data Imported via Upload XML

- An XML file uploaded into an existing form overwrites the contents of the PMN form
- Imported data must still pass validation
- Items that are not imported:
 - Documents (these must be reattached)
 - Add identified sites to a CDX registration profile
 - Check populated data for completeness (including dropdown menus) and validate the form
- Note that imported data is only for the fielded data attachments will need to be uploaded one at a time





Adding/Managing Facilities

Office of Chemical Safety and Pollution Prevention

How To Manage Facilities

- For a facility to display as an option in a site dropdown menu, it must be added to the organization in CDX registration
- Facilities can be submitter controlled sites (including toll manufacturing sites) and sites controlled by others (US sites only)
 - Sites for Manufacturing
 - Sites for Processing
 - Sites for Use



How To Manage Facilities, Continued

- In MyCDX, click the 'Manage Your Program Services' button.
- Click the 'CSPP' program service for the organization.
- Click the 'Manage Facilities' link for the active user role.
- Search for a facility or click the 'Create New Facility' link.
- If the facility is not found, click the 'Create New Facility' link to enter the facility information.





CDX Central Data Exchange

MyCDX Inbox My Profile Role Sponsorship Submission History



CDX Service Availability

See the status for all program services

News and Updates

No news/updates.

Add Program Service

EPA Home

Privacy and Security Notice

Manage Your Program Services

Accessibility

CDX Help Desk: 888-890-1995 | (970) 494-5500 for International callers

About CDX | Frequently Asked Questions | Terms and Conditions | Contact Us

Help

FAQ





Home

About

Recent Announcements

Terms and Conditions

FAQ

Help

CDX Central Data Exchange

You are here: MyCDX» Manage Program Services

Contact Us

Logged in as JANEDOEDEV (Log out)

Manage Program Services

Add Program Service

Back to MyCDX

[Expand All] [Collapse All]

Test Organization J, 123 Blueberry Lane, Fairfax, VA, US 22033, (703) 227-4019

■ CSPP: Submissions for Chemical Safety and Pesticide Programs

O Request New Role

Role	Program ID	Status	Details
Primary Authorized Official	Facility ID: 86339	Active (Deactivate)	Manage Facilities
Secondary Authorized Official	Facility ID: MULTI-FACILITIES	Active (Deactivate)	Manage Facilities



Registration Information

Organization CGI TEST COMPANY

Program Service CSPP

Role Primary Authorized Official

My Facilities

Add Facilities

Manage Facilities (4 facilities managed)

List View | Map View

The facilities selected for this data flow and role are listed below. You may add facilities by clicking the 'Add Facilities' button or tab. The ability to edit a facility is available from the 'Facility Details' screen which is accessible by clicking the 'Details' link for a facility in the table view or by clicking the 'Details' button on the map view. Please note that facilities with insufficient location information may not appear on the map view.

EPA Registry ID @	Program ID 😡	÷	Facility Name	*	Facility Address	•
110058130785	TSCA82040		AGGREGATE INDUSTRIES, INC.		25232 WILLARD ROAD CHANTILLY, VA 20152	Details Remove
110057220234	T9CA82041		AIR POWER, INC.		43694 JOHN MOSBY HIGHWAY CHANTILLY, VA 20152	Details Remove
110006457645	TSCA82042		AMERICAN AIRLINE, INC.		DULLES INTRNTL ARPT MIDFIELD CHANTILLY, VA 20152	Details Remove
110056520331	TSCA82043		AMG - VA, CHANTILLY		44180 WADE DRIVE CHANTILLY, VA 20152	Details Remove

Add Facilities



 <u>Contact Us</u>

Logged in as JANEDOEOPPT (Log out)

You are here: MyCDX» Manage Program Services» Manage Facilities

Registration informati	VII
Organization	CGI TEST COMPANY
Program Service	CSPP
Role	Primary Authorized Official
My Facilities Add	Facilities Facilities Facilities
Find Existing Faci	lity
< Back to My Facilities	
Fill in at least two search	criteria to improve search results.
Facility ID	
Facility Name	
Facility Address	
Facility Address	
City	
State	•
ZIP Code	
Search Facilities	

My Facilities

Add Facilities

Facility Search Results (111 facilities found)

List View | Map View

< Back to My Facilities

Search Criteria: FAIRFAX, VA 22033

Change

	EPA Registry ID 💠	Facility Name ^	Facility Address \$	EPA Programs Reporting \$	Alternate EPA Registry IDs/Program IDs
•	110090093284	22033KTHYT235AK	12605 FAIR LAKES CIR FAIRFAX, VA 22033	TSCA	TSCA80601
•	110090083080	5000 PLEASE SAVE ME	5000 FRS SAVING PROPERLY BOULEVARD FAIRFAX, VA 22033	TSCA	TSCA1481
	110090085541	ABC CORPORATION	963 HIGHLAND DRIVE FAIRFAX, VA 22033	TSCA	TSCA1482
	110090081322	ABC INDUSTRIES INC. (DBA ABC ENGRAVERS)	1000 QUEENS PKWYYYYYYYYYYYYY FAIRFAX, VA 22033	TSCA	TSCA1483
	110037446813	ABERCROMBIE & FITCH	11723 U FAIR OAKS MALL FAIRFAX, VA 22033	TSCA	TSCA763
	110037446822	ABERCROMBIE (KIDS)	11731 U FAIR OAKS MALL FAIRFAX, VA 22033	TSCA	TSCA1484

Proceed with Selections

Create New Facility

Registration Information

Organization CGI TEST COMPANY

Program Service CSPP

Role Primary Authorized Official

My Facilities

Add Facilities

Unsaved Facilities

Selected Facilities (1 unsaved facility)

List View | Map View

< Add Additional Facilities

Clicking the 'Save Selected Facilities' button saves the facilities you have selected in the current session so they are available to you the next time you log in. The ability to edit a facility is available from the 'Facility Details' screen which is accessible by clicking the 'Details' link or button for a facility. You may also remove individual facilities by clicking the 'Remove' link or button for a particular facility. Please note that facilities with insufficient location information may not appear on the map view.

EPA Registry ID 🕡	Program ID 🕢	Facility Name	Facility Address	
110005251324	TSCA88	WORTMAN INC T/A BRIAR OAKS EXXON	12306 LEE JACKSIN HWY FAIRFAX, VA 22033	<u>Details</u> <u>Remove</u>

Save Selected Facilities

Manage Facilities (5 facilities managed)

List View | Map View

The facilities selected for this data flow and role are listed below. You may add facilities by clicking the 'Add Facilities' button or tab. The ability to edit a facility is available from the 'Facility Details' screen which is accessible by clicking the 'Details' link for a facility in the table view or by clicking the 'Details' button on the map view. Please note that facilities with insufficient location information may not appear on the map view.

EPA Registry ID 0 💠	Program ID 🕢 💠	Facility Name	Facility Address \$	
110058130785	TSCA82040	AGGREGATE INDUSTRIES, INC.	25232 WILLARD ROAD CHANTILLY, VA 20152	<u>Details</u> <u>Remove</u>
110057220234	TSCA82041	AIR POWER, INC.	43694 JOHN MOSBY HIGHWAY CHANTILLY, VA 20152	<u>Details</u> <u>Remove</u>
110006457645	TSCA82042	AMERICAN AIRLINE, INC.	DULLES INTRNTL ARPT MIDFIELD CHANTILLY, VA 20152	<u>Details</u> <u>Remove</u>
110056520331	TSCA82043	AMG - VA, CHANTILLY	44180 WADE DRIVE CHANTILLY, VA 20152	<u>Details</u> <u>Remove</u>
110005251324	TSCA88	WORTMAN INC T/A BRIAR OAKS EXXON	12306 LEE JACKSIN HWY FAIRFAX, VA 22033	<u>Details</u> <u>Remove</u>

Add Facilities

List View | Map View

Facility Search Results (110 facilities found)

< Back to My Facilities

Search Criteria: FAIRFAX, VA 22033

Change

EPA Registry ID 💠	Facility Name *	Facility Address \$	EPA Programs Reporting	Alternate EPA Registry † IDs/Program IDs
110090093284	22033KTHYT235 AK	12605 FAIR LAKES CIR FAIRFAX, VA 22033	TSCA	TSCA80601
110090083080	5000 PLEASE SAVE ME	5000 FRS SAVING PROPERLY BOULEVARD FAIRFAX, VA 22033	TSCA	TSCA1481
110090085541	ABC CORPORATION	963 HIGHLAND DRIVE FAIRFAX, VA 22033	TSCA	TSCA1482
110090081322	ABC INDUSTRIES INC. (DBA ABC ENGRAVERS)	1000 QUEENS PKWYYYYYYYYYYYYYYY FAIRFAX, VA 22033	TSCA	TSCA1483
110037446813	ABERCROMBIE & FITCH	11723 U FAIR OAKS MALL FAIRFAX, VA 22033	TSCA	TSCA763
110037446822	ABERCROMBIE (KIDS)	11731 U FAIR OAKS MALL FAIRFAX, VA 22033	TSCA	TSCA1484

Create New Facility

My Facilities

Add Facilities

Create Facility

< Back to Search Results

Program Acronym

CDX: CSPP - FRS: TSCA

Facility Name

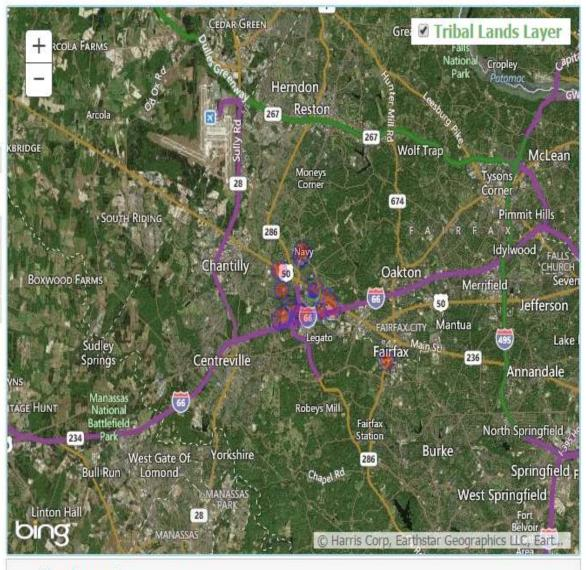
Facility Address

Address 1

Address 2

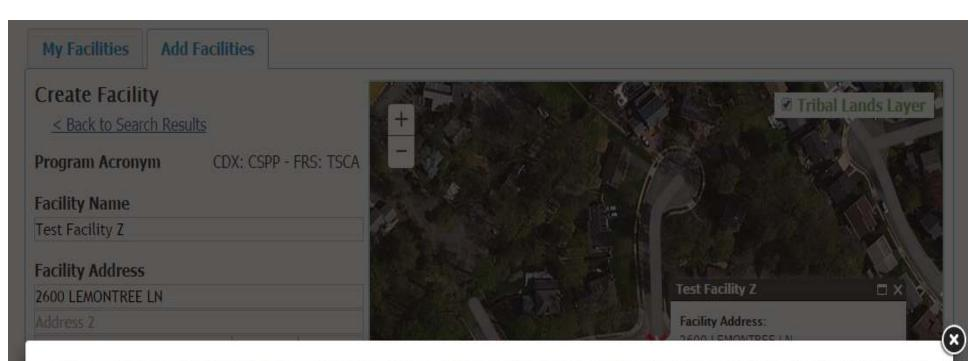
Fairfax VA ▼ 22033

-Select a County-



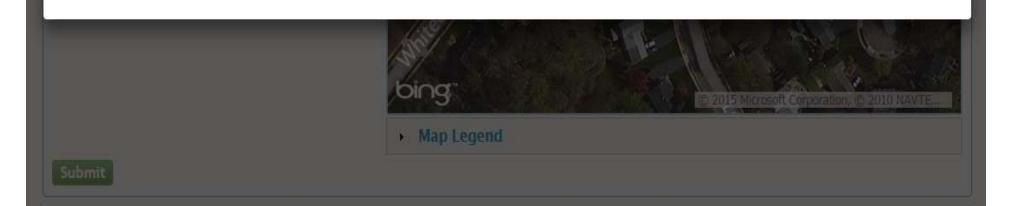
Map Legend

Map Facility



Address not found. Standardized address and point on the map shown for the closest nearby address. Please verify standardized address and move the point on the map to the correct location (center of facility).







My Facilities

Add Facilities

Create Facility

< Back to Search Results

Program Acronym CDX: CSPP - FRS: TSCA

Facility Name

CGI

Facility Address

12601 FAIR LAKES CIR

Address 2

FAIRFAX VA ▼ 22033

FAIRFAX COUNTY

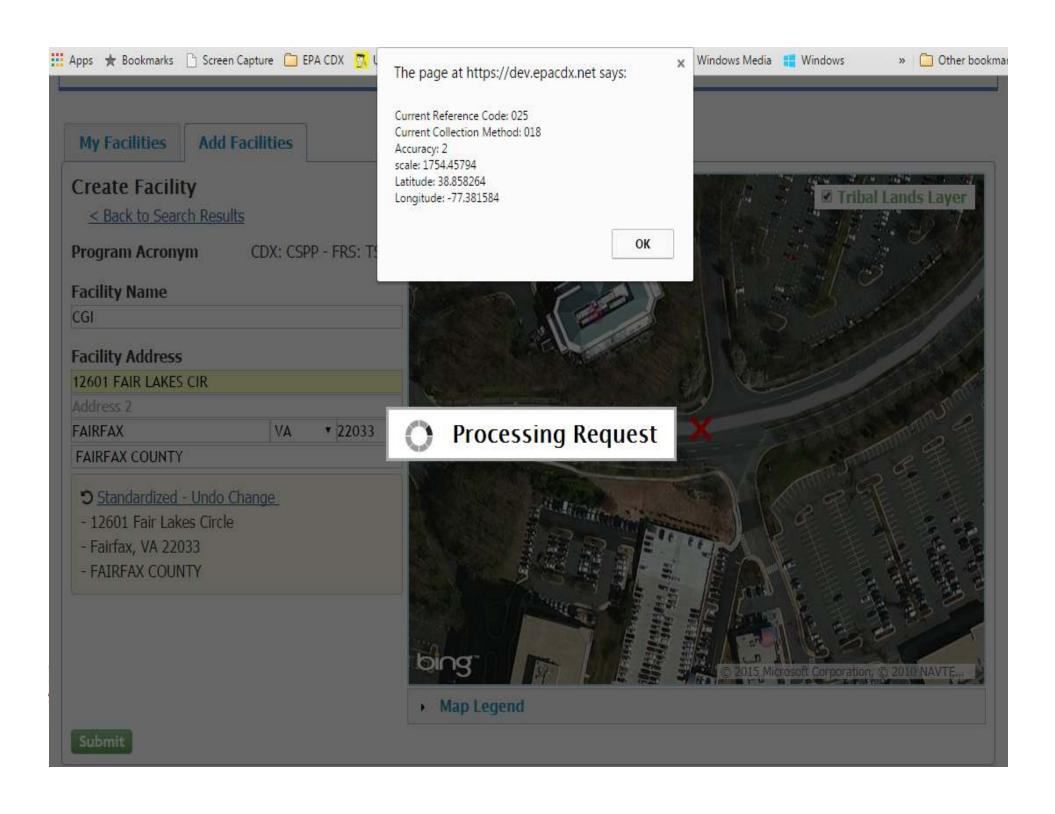
Standardized - Undo Change

- 12601 Fair Lakes Circle
- Fairfax, VA 22033
- FAIRFAX COUNTY



Map Legend

Submit



You are here: MyCDX» Manage Program Services» Manage Facilities

Registration Information

Organization CGI TEST COMPANY

Program Service CSPP

Role Primary Authorized Official

My Facilities

Add Facilities

Unsaved Facilities

Selected Facilities (1 unsaved facility)

List View | Map View

< Add Additional Facilities

Clicking the 'Save Selected Facilities' button saves the facilities you have selected in the current session so they are available to you the next time you log in. The ability to edit a facility is available from the 'Facility Details' screen which is accessible by clicking the 'Details' link or button for a facility. You may also remove individual facilities by clicking the 'Remove' link or button for a particular facility. Please note that facilities with insufficient location information may not appear on the map view.

EPA Registry ID @	Program ID 🕝	Facility Name	Facility Address	
Pending	Pending	CGI	12601 FAIR LAKES CIR FAIRFAX, VA 22033 FAIRFAX COUNTY	<u>Details</u> <u>Remove</u>

Save Selected Facilities

Add Facilities

Manage Facilities (6 facilities managed)

List View | Map View

The facilities selected for this data flow and role are listed below. You may add facilities by clicking the 'Add Facilities' button or tab. The ability to edit a facility is available from the 'Facility Details' screen which is accessible by clicking the 'Details' link for a facility in the table view or by clicking the 'Details' button on the map view. Please note that facilities with insufficient location information may not appear on the map view.

EPA Registry ID 🕡 💠	Program ID 🕢 💠	Facility Name	Facility Address \$	
110058130785	TSCA82040	AGGREGATE INDUSTRIES, INC.	25232 WILLARD ROAD CHANTILLY, VA 20152	<u>Details</u> <u>Remove</u>
110057220234	TSCA82041	AIR POWER, INC.	43694 JOHN MOSBY HIGHWAY CHANTILLY, VA 20152	<u>Details</u> <u>Remove</u>
110006457645	TSCA82042	AMERICAN AIRLINE, INC.	DULLES INTRNTL ARPT MIDFIELD CHANTILLY, VA 20152	<u>Details</u> <u>Remove</u>
110056520331	TSCA82043	AMG - VA, CHANTILLY	44180 WADE DRIVE CHANTILLY, VA 20152	<u>Details</u> <u>Remove</u>
110090085907	TSCA85900	CGI	12601 FAIR LAKES CIR FAIRFAX, VA 22033 FAIRFAX COUNTY	<u>Details</u> <u>Remove</u>
110005251324	TSCA88	WORTMAN INC T/A BRIAR OAKS EXXON	12306 LEE JACKSIN HWY FAIRFAX, VA 22033	<u>Details</u> <u>Remove</u>

Add Facilities

Section 5 Notices and Supports Demo

 Section 5 Notices and Supports Tool Demo for the Bona Fide Notice, Biotechnology, NOC, and ACM modules



Demo of Section 5 Notices and Supports Web Tool

- CDX Login
- Chemical Information Submission System
- Home
- Section 5 Notices and Supports Forms
 - Bona Fide Notice
 - Biotechnology
 - Notice of Commencement (NOC)
 - Alternative Control Measures (ACM)
- Resources



Demo of Section 5 Notices and Supports Tool

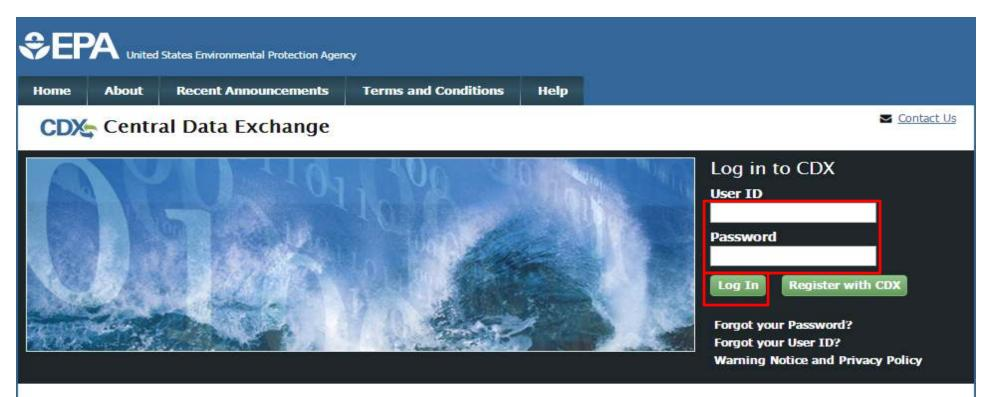




Demo of Section 5 Notices and Supports Web Tool

CSPP Primary Authorized Official





Welcome

Welcome to the Environmental Protection Agency (EPA) Central Data Exchange (CDX) - the Agency's electronic reporting site. The Central Data Exchange concept has been defined as a central point which supplements EPA reporting systems by performing new and existing functions for receiving legally acceptable data in various formats, including consolidated and integrated data.

Warning Notice and Privacy Policy

Warning Notice

In proceeding and accessing U.S. Government information and information systems, you acknowledge that you fully understand and consent to all of the following:

- you are accessing U.S. Government information and information systems that are provided for official U.S. Government purposes only;
- unauthorized access to or unauthorized use of U.S. Government information or information systems is subject to criminal, civil, administrative, or other lawful action;
- 3. the term U.S. Government information system includes systems operated on behalf of the U.S. Government;
- you have no reasonable expectation of privacy regarding any communications or information used, transmitted, or stored on U.S. Government information systems;



Home

About

Recent Announcements

Terms and Conditions

FAQ

Help

CDX Central Data Exchange

Contact Us Logged in as JANEDOEOPPT (Log out)

MyCDX Inbox My Profile Submission History

_	Services		¢; Manag
<u>Status</u>	Program Service Name	‡	Role ÷
<u>&</u>	CROMERRTEST; CROMERR Test Sandbox		Development Sandbox
<u></u>	CSPP: Submissions for Chemical Safety and Pesticide Programs		Primary Authorized Official
8	CSPP: Submissions for Chemical Safety and Pesticide Programs		Secondary Authorized Official
<u> </u>	TRIMEweb: Toxic Release Inventory Made Easy Web		TRI-MEweb
<u>&</u>	TSCA: TSCA		PMN Client Download and View Support Registrants

CDX Service Availability

See the status for all program services

News and Updates

No news/updates.

Add Program Service

Manage Your Program Services





CHEMICAL INFORMATION SUBMISSION SYSTEM



Section 5 of TSCA, EPA's New Chemicals Program, helps manage the potential risk to human health and the environment from chemicals prior to entry to the marketplace. Anyone who plans to manufacture or import a new chemical substance (i.e. one not listed on the TSCA inventory) for a non-exempt commercial purpose is required by Section 5 of TSCA to provide EPA with notice before initiating the activity. A Premanufacture Notice, or PMN, must be submitted at least 90 days prior to the manufacture or import of the chemical. Additional notice types which use the PMN form are listed to reflect different circumstances under which a chemical may be manufactured or imported such as Significant New Use Notices (SNUN), Low Volume Exemptions (LVE), Test Market Exemption Applications (TMEA), and Low Volume and Low Release Exemptions (LoREX). Biotechnology notice forms will be used to submit Microbial Commercial Activity Notices (MCAN), TSCA Experimental Release Applications (TERA), Tier 1 Exemptions, Tier 2 Exemptions, and Biotechnology Test Market Exemption Applications (Biotechnology TMEA). For a PMN or MCAN, the manufacturing or importing company must also notify EPA via a Notice of Commencement within 30 days after the start of the first manufacture or import of the chemical for non-exempt commercial purposes. To determine if a substance is on the TSCA inventory, and therefore excluded from the requirement to provide premanufacturing notification, a submitter may submit a Bona Fide Intent to Manufacture notice ("Bona Fide Notice").

Please note: The public reporting and recordkeeping burden for this collection of information is estimated to average 93 hours per response for PMN, SNUN, LVE, and LOREX applications (TMEA is estimated to average 88 hours per response), including time for reviewing instructions, searching existing data sources, gathering and maintaining the data needed, and completing and reviewing the collection of information. The public reporting and recordkeeping burden for this collection of information is estimated to average 290 hours per response for MCAN applications and the NOC is estimated to average 0.8 hours per response. Send comments on the Agency's need for this information, the accuracy of the provided burden estimates, and any suggested methods for minimizing respondent burden, including through the use of automated collection techniques to the Director, Collection Strategies Division, U.S. Environmental Protection Agency (2822T), 1200 Pennsylvania Ave., NW, Washington, D.C. 20460. Include the OMB control number in any correspondence. Do not send the completed EPA Form (7710-25) (PMN) or Form 6300-14 (Biotechnology) or Form 7710-56 (NOC) to this address.

The software includes submission forms, embedded help files and a downloadable user manual to guide you through the Section 5 Notices and Supports submission process. Click OK to complete a Section 5 Notices and Supports reporting form, using the Section 5 Notices and Supports software. If you are not reporting on Section 5 Notices and Supports, please select a different application in the drop-down menu.



Forms

The TSCA Section 5 Notices and Supports Reporting rule requires anyone who plans to manufacture or import a new chemical substance (i.e. one not listed on the TSCA inventory) for a non-exempt commercial purpose is required by section 5 of TSCA to provide EPA with notice before initiating the activity.

Use the following forms to report new chemicals to EPA: Premanufacture Notice form (EPA Form 7710-25) should be used to submit PMNs, LVEs, SNUNs, LOREXs, TMEAs, Modifications for LVEs and LoREX submissions; Biotechnology Notice form (EPA Form 6300-14) should be used to submit MCANs, TERAs, Tier I Exemptions, Tier 2 Exemptions, and Biotechnology TMEAs; Notice of Commencement form (NOC, EPA Form 7710-56) should be used to submit Notices of Commencement for PMNs and MCANs; ACM 40 CFR 721.30 form (TBD) should be used to report proposed Alternative Control Measures for published SNURs; or Bona Fide Notice (TBD) for any requests to determine if a chemical is on the TSCA inventory. The Support form is used to submit supplemental information for Premanufacture and Biotechnology notices, such as Test Data, Correspondences, and Amendments to older submissions.

To determine if a substance is on the TSCA inventory, and therefore excluded from the requirement to provide premanufacturing notification, a submitter may submit a Bona Fide Intent to Manufacture notice ('Bona Fide Notice').

User Management

Manage the access rights of Support persons (including Agents/Consultants) for each Section 5 Notices and Support form.

Resources

Displays links to helpful guidance documents and websites for TSCA and Section 5.

Authorized Official

An Authorized Official has the ability to create, delete, amend, unlock, and submit all Section 5 Notices and Support forms electronically to EPA. The Authorized Official also has the ability to assign Supports (including Agents/Consultants) to individual forms.

Demo of Section 5 Notices and Supports Web Tool

Bona Fide Notice



Home

Forms

User Management

Resources

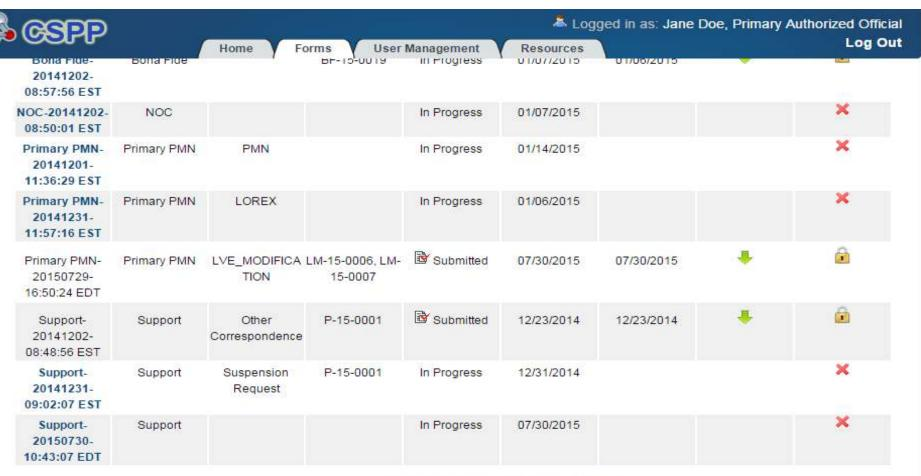
Log Out

SECTION 5 NOTICES AND SUPPORTS FORMS

- . If submitting a form for the first time in the Section 5 Notices and Supports application, select the form type from the drop-down menu and click Start New Form.
- . To edit an In Progress form, click the form alias link in the Alias column in the table below.
- To access and edit a form previously submitted through CDX, unlock the form by clicking the lock () icon and enter the passphrase when prompted. All additional changes made to the form will be submitted as an amendment.
- To download a copy of record for a submitted form, click the green arrow (-) icon and enter the passphrase when prompted.
- You may delete any form that has not yet been submitted by clicking the delete (X) icon.
- · All columns may be sorted by clicking the column header.

10 items found.				Page 1 of 1			Items Per Pa	age: 25 🕶
Alias \$	Type	Subtype ‡	Case Number \$	Status #	Modify Date	Submission Date #	Copy of Record	Action
ACM-20141202- 08:58:13 EST	ACM		ACM-14-0062	In Progress	01/07/2015	12/31/2014	•	ď
Biotechnology- 20141202- 08:53:54 EST	Biotechnology	TERA		In Progress	01/07/2015			×
Bona Fide- 20141202- 08:57:56 EST	Bona Fide		BF-15-0019	In Progress	01/07/2015	01/06/2015	*	
NOC-20141202- 08:50:01 EST	NOC			In Progress	01/07/2015			×
Primary PMN-	Primary PMN	PMN		In Progress	01/14/2015			×

20444204



Export options: 2 CSV | S Excel | XML | 2 PDF

Select the form type and then click **Start New Form**Form Type: Bona Fide

Start New Form



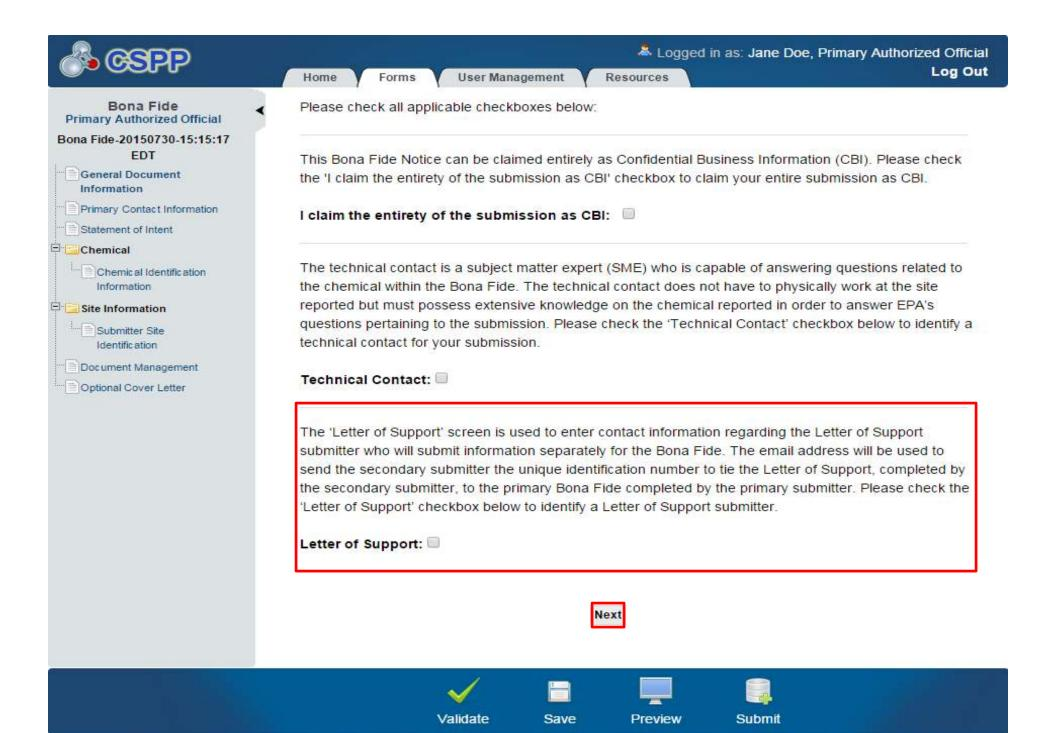


CREATE PASSPHRASE
Please create a passphrase that is at least 8 characters in length. To better protect your form, your passphrase should contain a combination of letters and numbers. Your passphrase may include spaces, but should <u>not</u> contain special characters (for example, +, ?, and *).
New Passphrase: Confirm New Passphrase:
As an Authorized Official, you are responsible for remembering your passphrase and distributing it to only authorized individuals. Your passphrase will be used as an encryption key to protect the contents of your data. As an Authorized Official, you are responsible for remembering your passphrase and distributing it to only authorized Supports.
Note: If you lose or forget your passphrase, you will not be able to access your Section 5 Notices and Supports Form to print, submit, or make changes. You will need to complete a new Section 5 Notices and Supports Form and create a new passphrase for the form. For security reasons, the system administrator will not have access to your passphrase and will not be able to retrieve it or reset it.
Cancel

The 'Letter of Support' screen is used to enter contact information regarding the Letter of Support submitter who will submit information separately for the Bona Fide. The email address will be used to send the secondary submitter the unique identification number to tie the Letter of Support, completed by



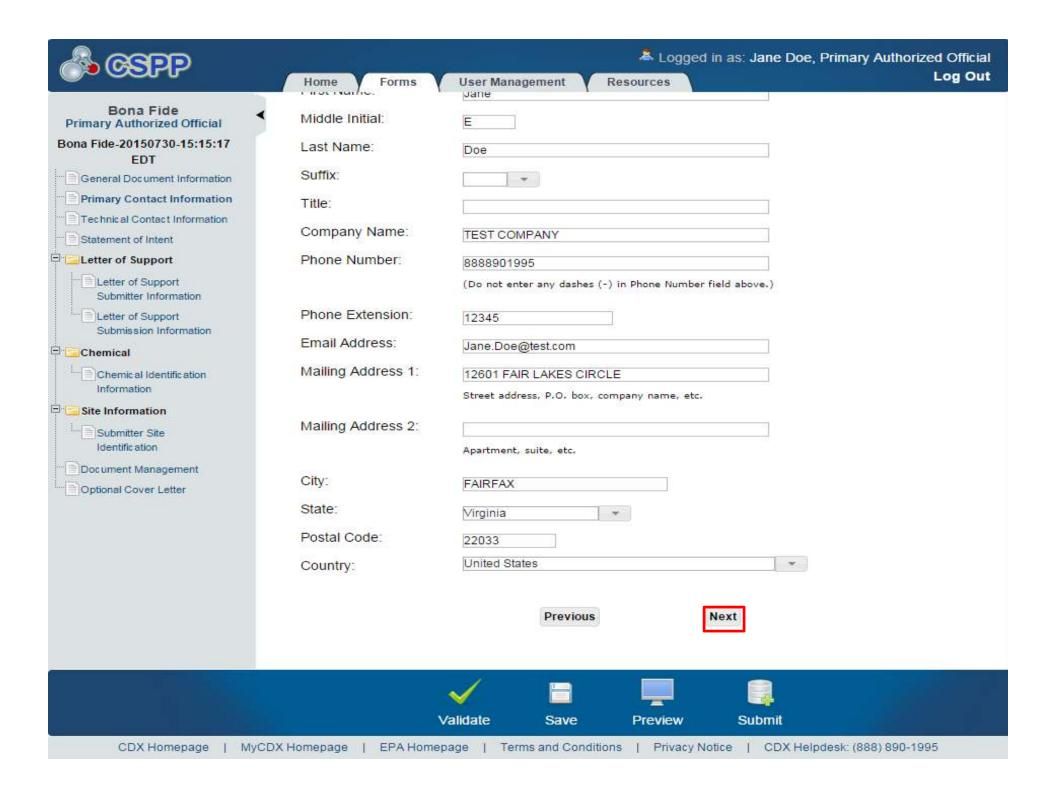
Technical Contact:

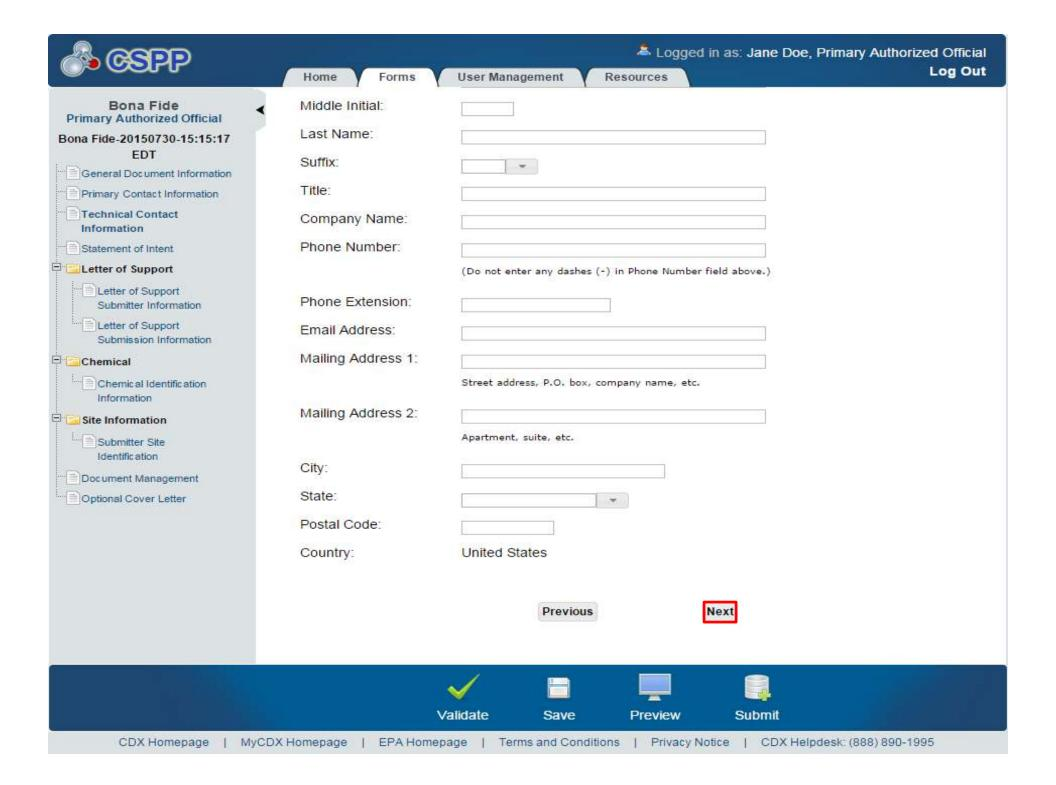


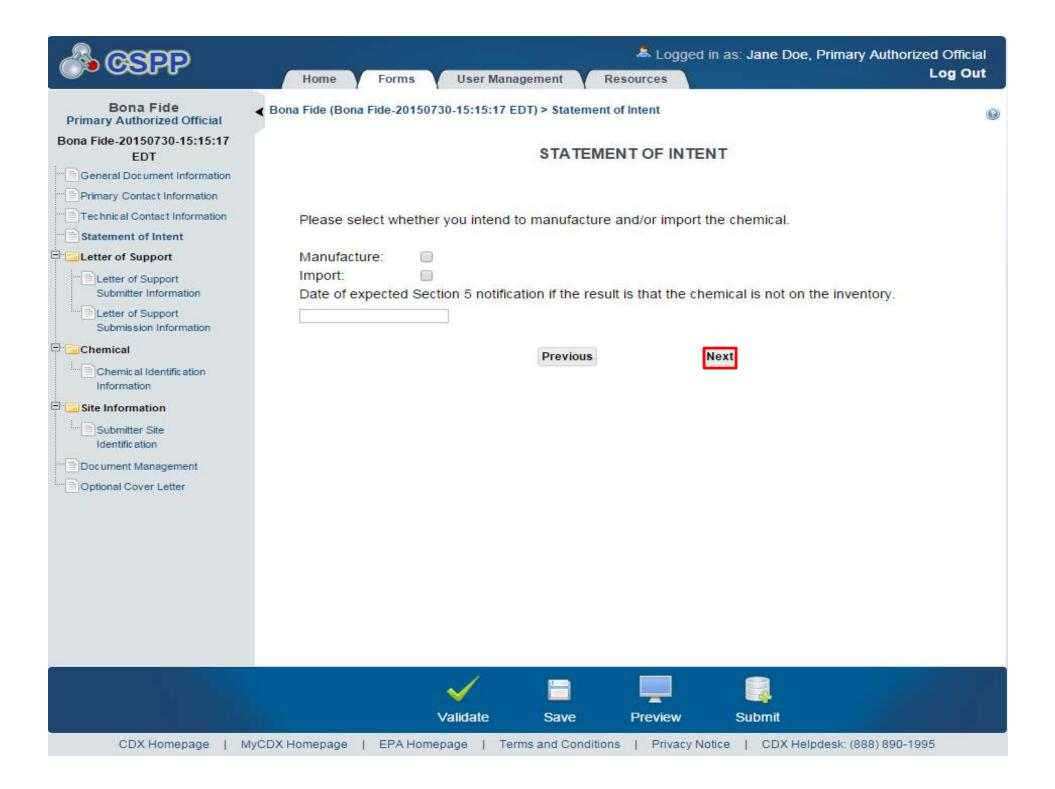
Preview

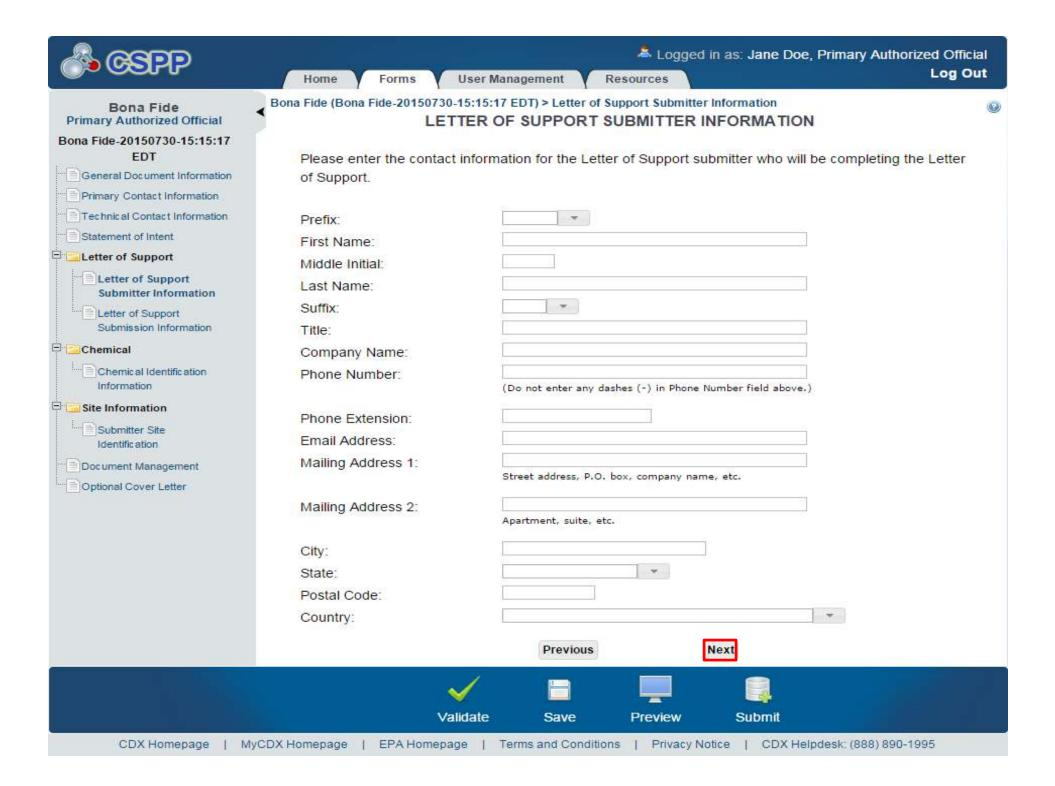
Submit

Validate











Site Infor

CSPP Primary AL Bona Fide-21 From: Primary 0 CC: Letter of To: Letter Subject: Message:

Jane.Doe@test.com

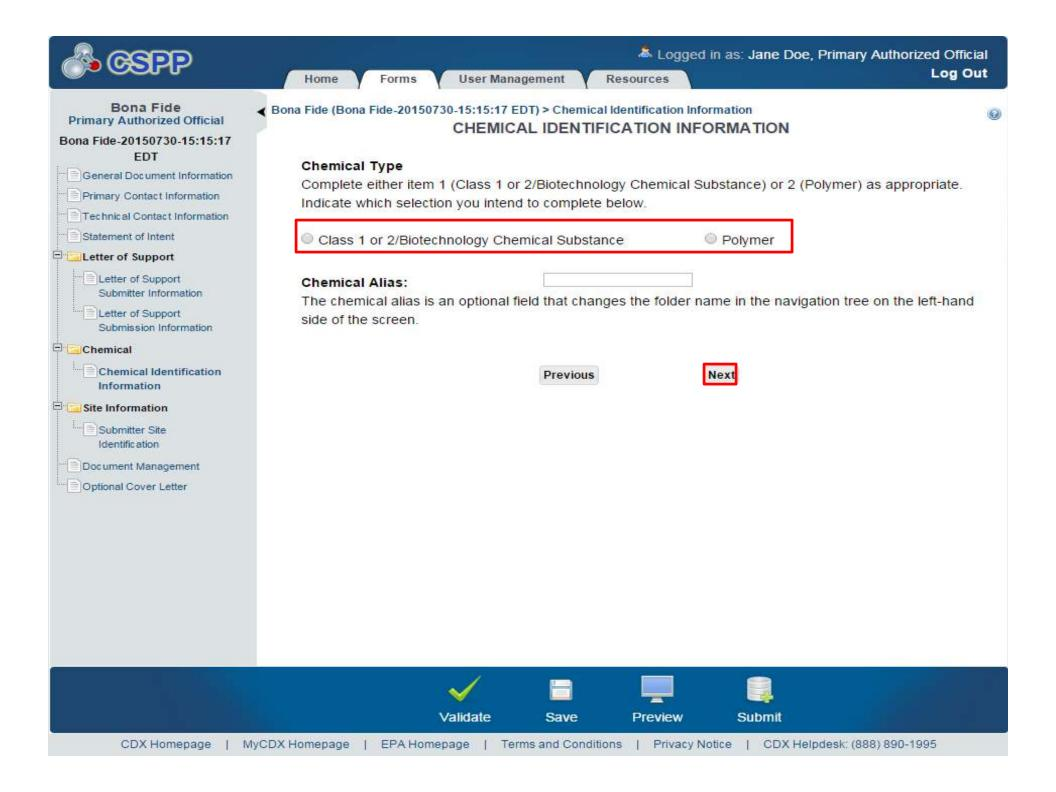
Enter email addresses separated by semicolons (;) or commas (,). Click in this box to start entering email addresses.

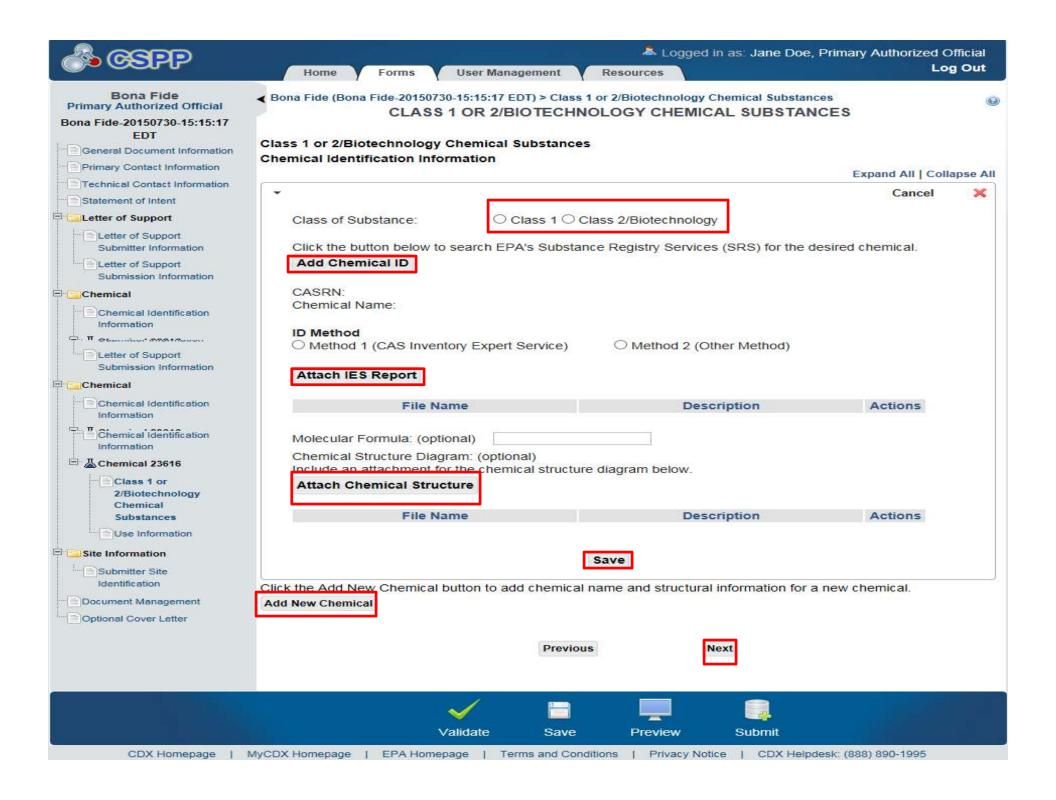
2016 Bona Fide

As the Authorized Official of TEST COMPANY, I have identified you as a Secondary Submitter of a letter of support submission for this 2016 Bona Fide form. Please use the Section 5 Notices and Supports application to provide the correct information for the necessary items in this form. See the instructions below for accessing the Section 5 Notices and Supports application. You will need to use the unique identification number to access and complete the Bona Fide form for the letter of support submission. Unique Identifier f1c344b9-3bc5-4dba-aa20-9e8b148e4f22

Information about the Section 5 programs, how to access the Section 5 Notices and Supports application, and instructions for reporting under the Section 5 rule are available at www.epa.gov/oppt/newchems/. For additional information or if you believe you have received this email in error, please contact me.

Additional Comments:

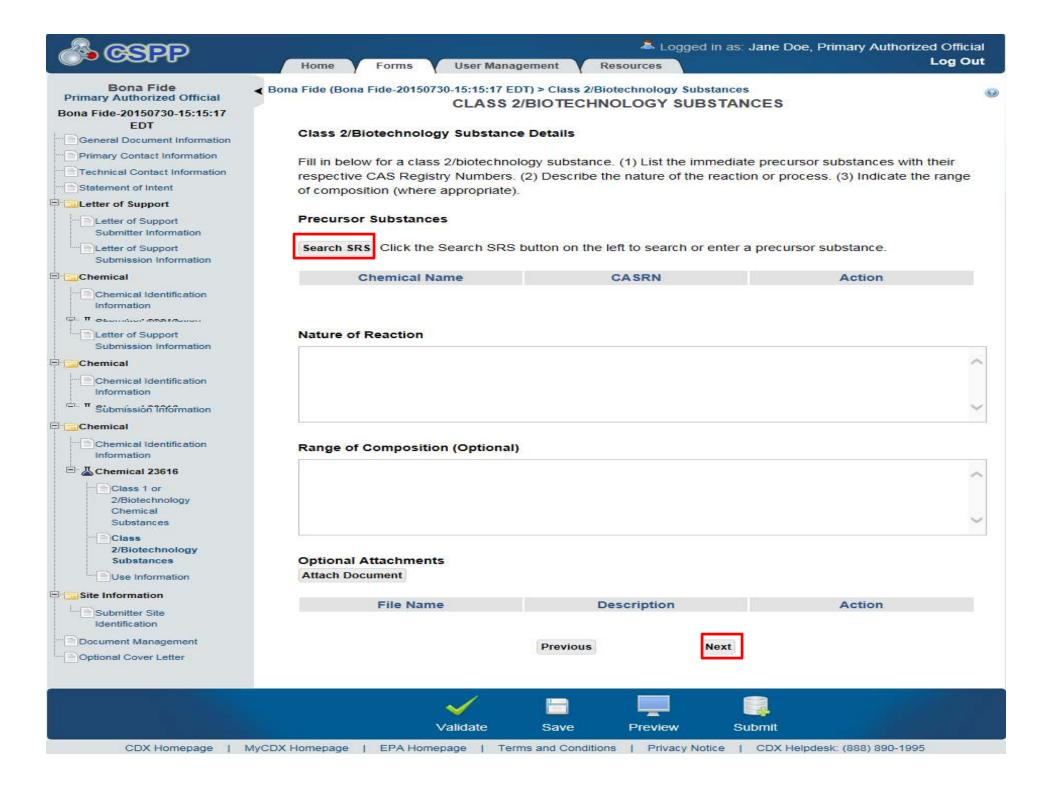




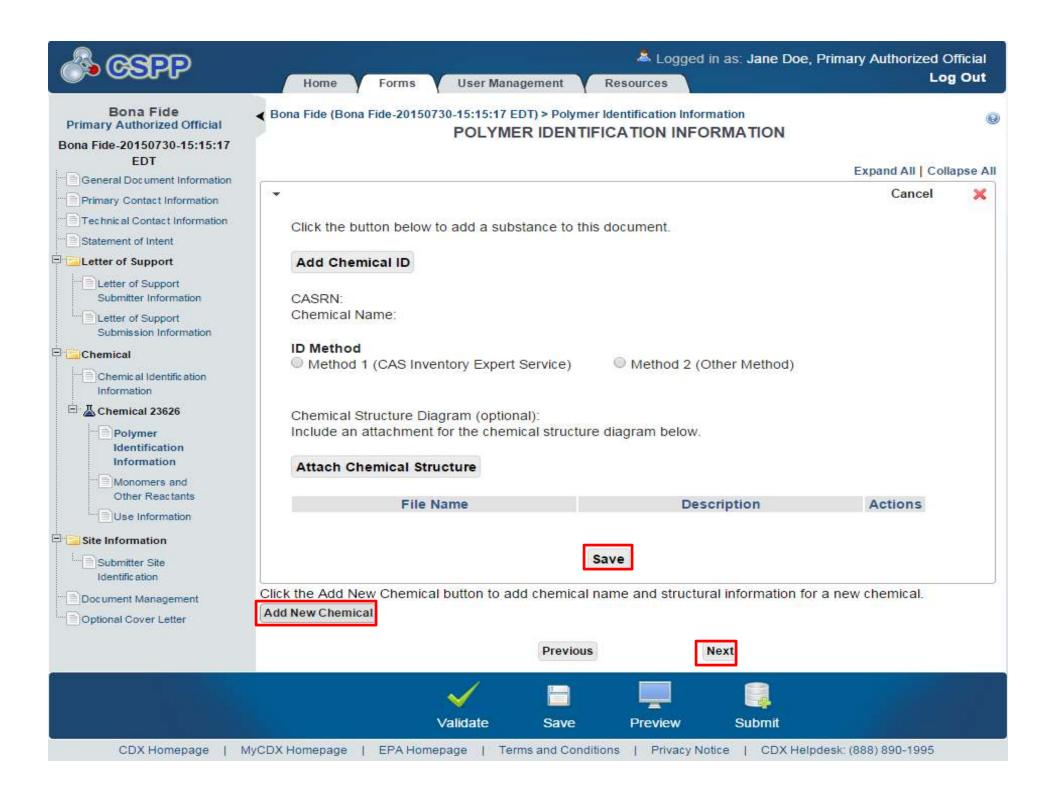
₽ ®	Logged in as: Jane Doe, Primary Authoriz	red Official		
Bor Primary Au Bona Fide-20	SCSPP ADD CHEMICAL ID			
General D Primary C	Abstract Cervices Registry Number (Cristian), Otto Certain and Solect the appropriate Cristian American			
Statement Letter of	Please search by CASRN or CA Index Name			
Submite Letter c Submin Chemical	1. CASRN: Matches exactly 2. CA Index Name or Other Synonym: Begins with Search			
Chemi Clar 2/Bi Che Sub	Please enter the chemical name and CASRN if not found.			
Site Information Submits Identific	Chemical Name:			
Optional C	CASRN:	6		
	ОК			

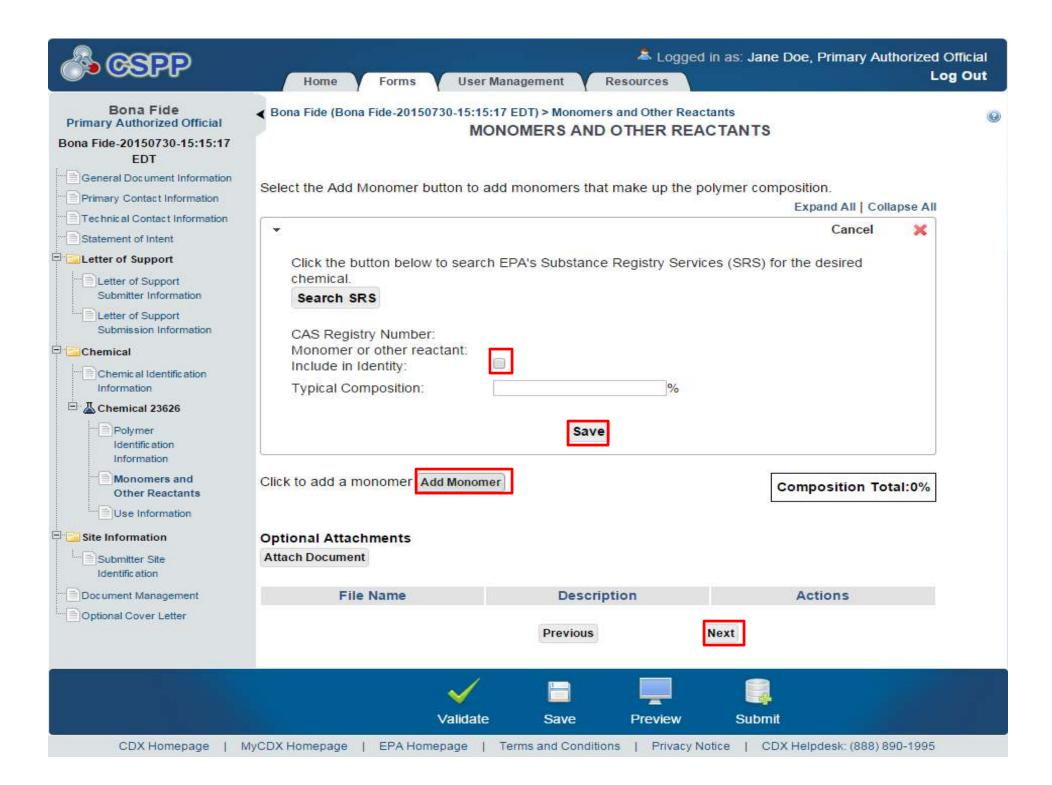
& CSPP		Logged in as: Jane Doe, Primary Authorized Office	cial Out
Bor Primary Au Bona Fide-20 General D Primary C	ATTACH IES REPORT Attach the IES Report below		0
Type Type	Other	Collaps	se All
Letter of Submit Select the file to attach Letter of Submit Select the file to attach Description Provide a description of the attachment Chemical Chemic	File: Browse Cancel OK		

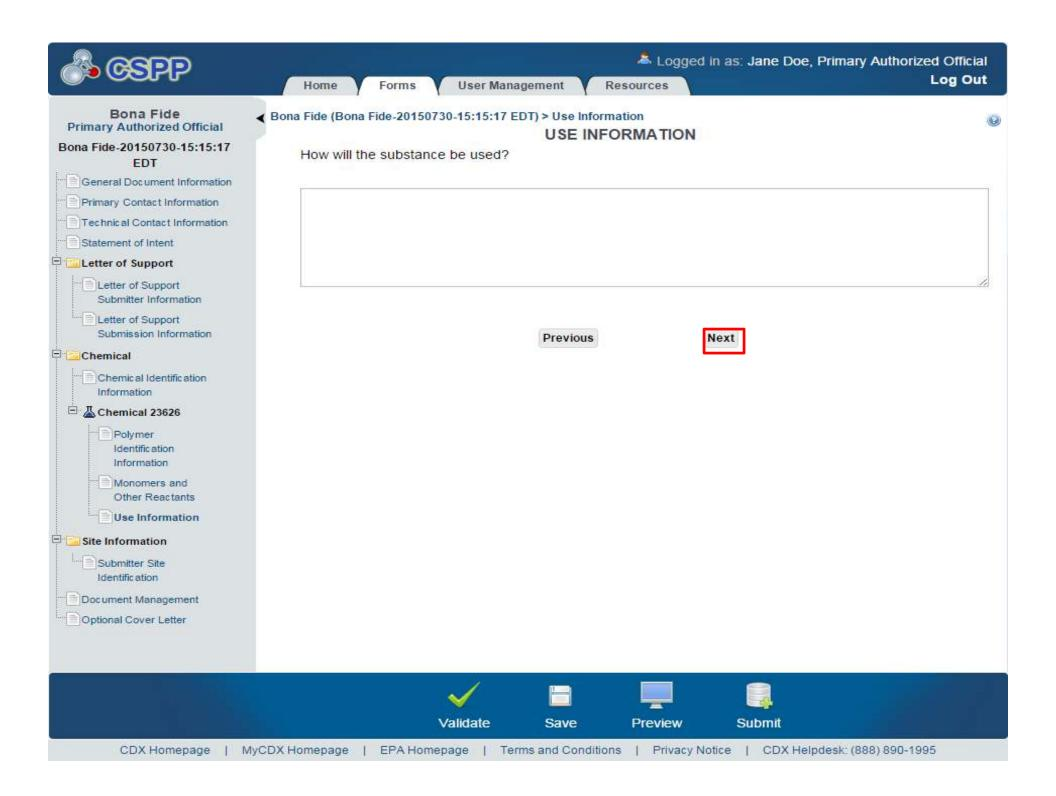
& GSPP	& Logged in as	Jane Doe, Primary Authorized Official og Out
Bor Primary Au Bona Fide-20 General D Primary C	ATTACH CHEMICAL STRUCTURE Attach the chemical structure document below	
Type Type	Other	Collapse All
Letter C Submit Select the file to attach Chemical Chemic Information		

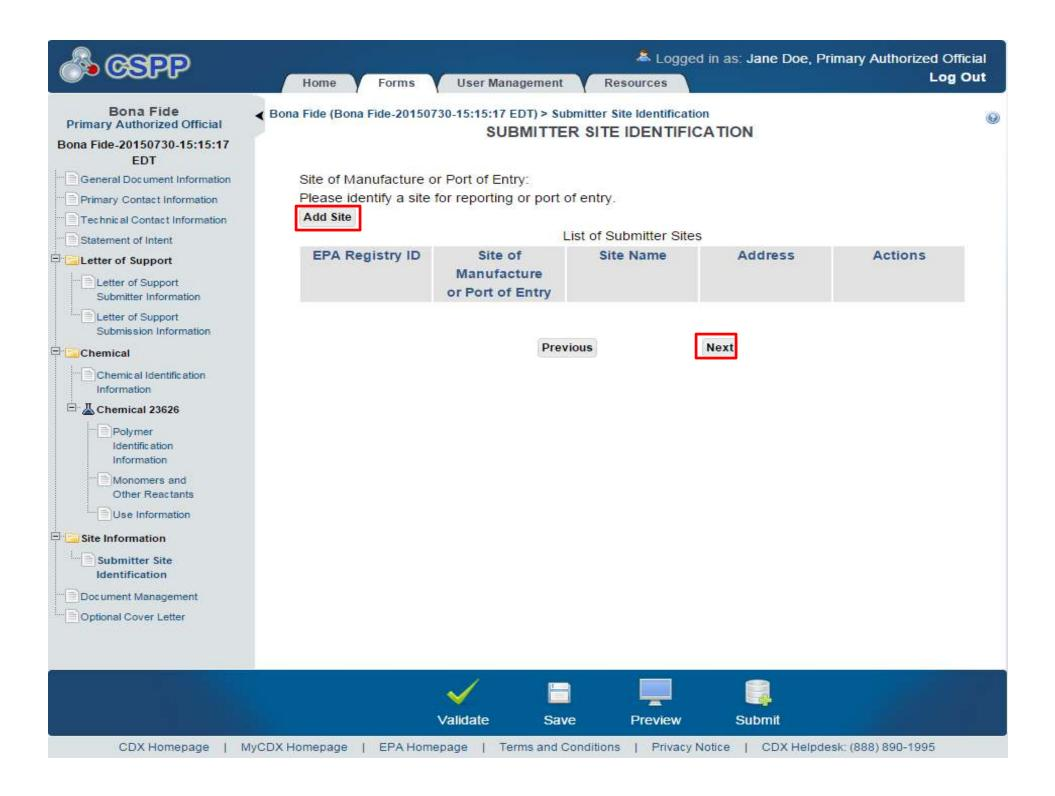


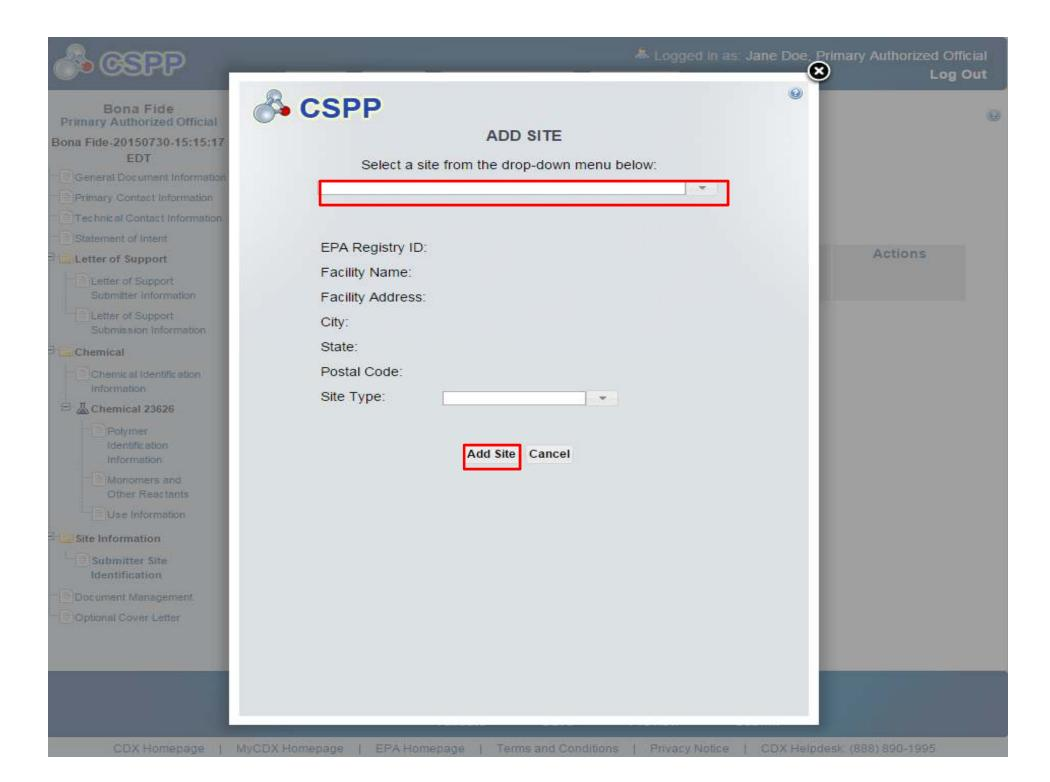
₽ ®	SPP	& Logged	n as: Jane Doe, Primary Au		zed Officia	
Bor Primary Au Bona Fide-20	SEARCH SUBSTANCE REGISTRY SERVICES Enter the specific or partial, currently correct Chemical Abstracts (CA) Index name as listed on the TSCA Inventory and/or the exact corresponding Chemical Abstract Services Registry Number (CASRN). Click Search and select the appropriate CA Index name/CASRN combination from EPA's Substance Registry Services (SRS).					9
General D Primary O					ith their	
Statement	Please search by C	ASRN or CA Index Name		7		
Letter of :		hes exactly				
Letter of Submis	2. Or mack rame of other cynonym.		Search SRS			
Chemical Informe Chan Chemic Informe Chan 2/Bi Che Sub	Please enter the chemical name and	d CASRN if not found if no	t found in SRS.			
2/B) Sub-	CASRN:				Н	
Submiti		,				
Document Optional C		ОК				

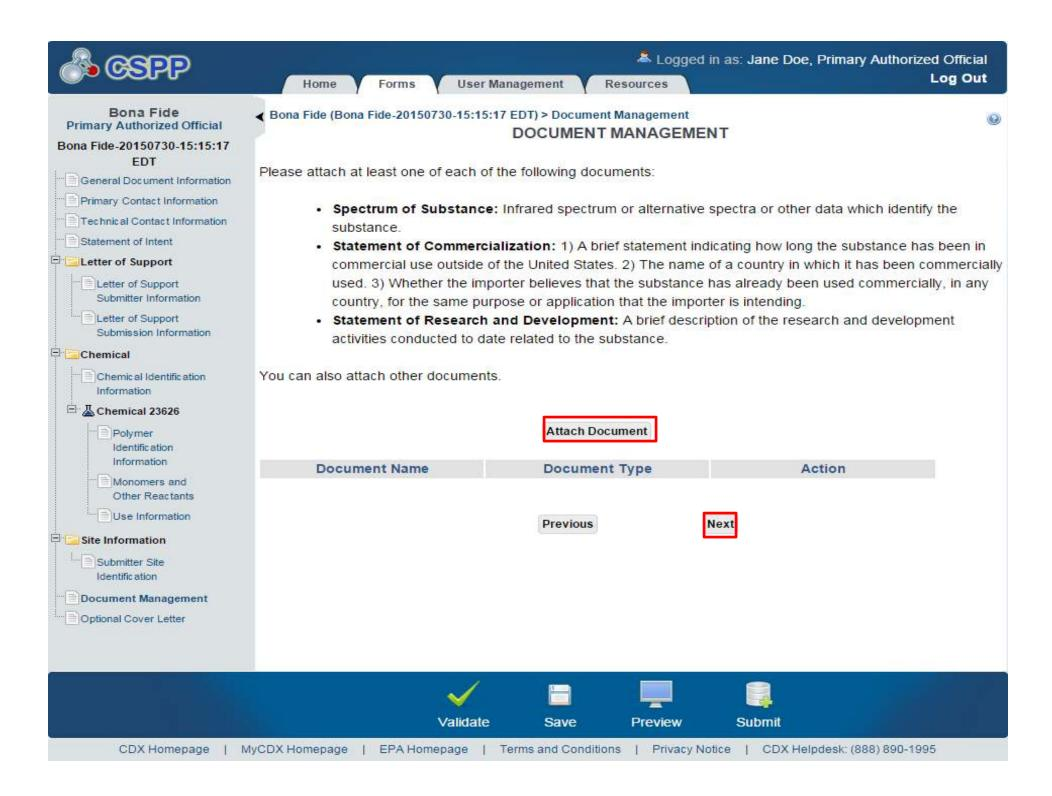


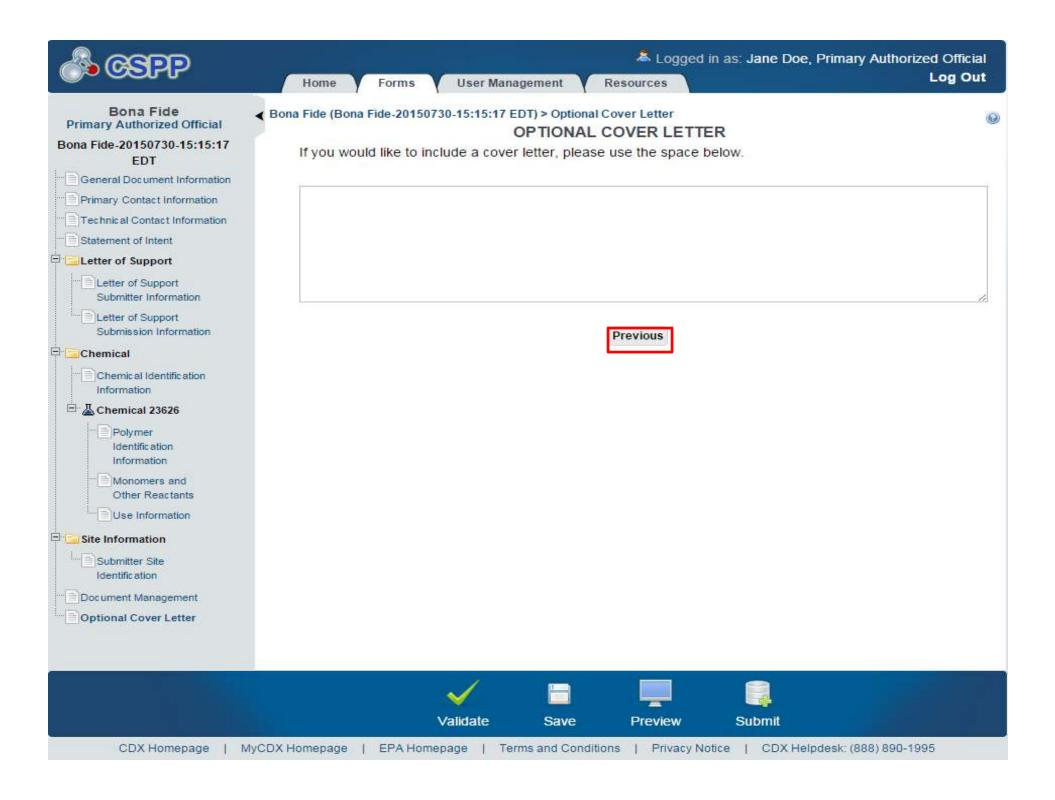








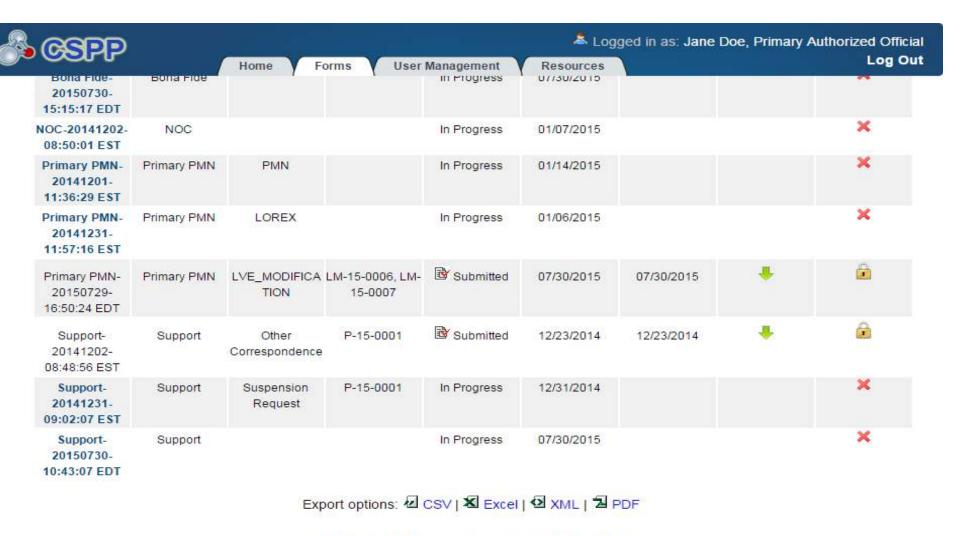




Demo of Section 5 Notices and Supports Web Tool

Biotechnology





Select the form type and then click **Start New Form**Form Type: Biotechnology

Start New Form





CREATE PASSPHRASE

Please create a passphrase that is at least 8 characters in length. To better protect your form, your passphrase should contain a combination of letters and numbers. Your passphrase may include spaces, but should <u>not</u> contain special characters (for example, +, ?, and *).

New Passphrase:

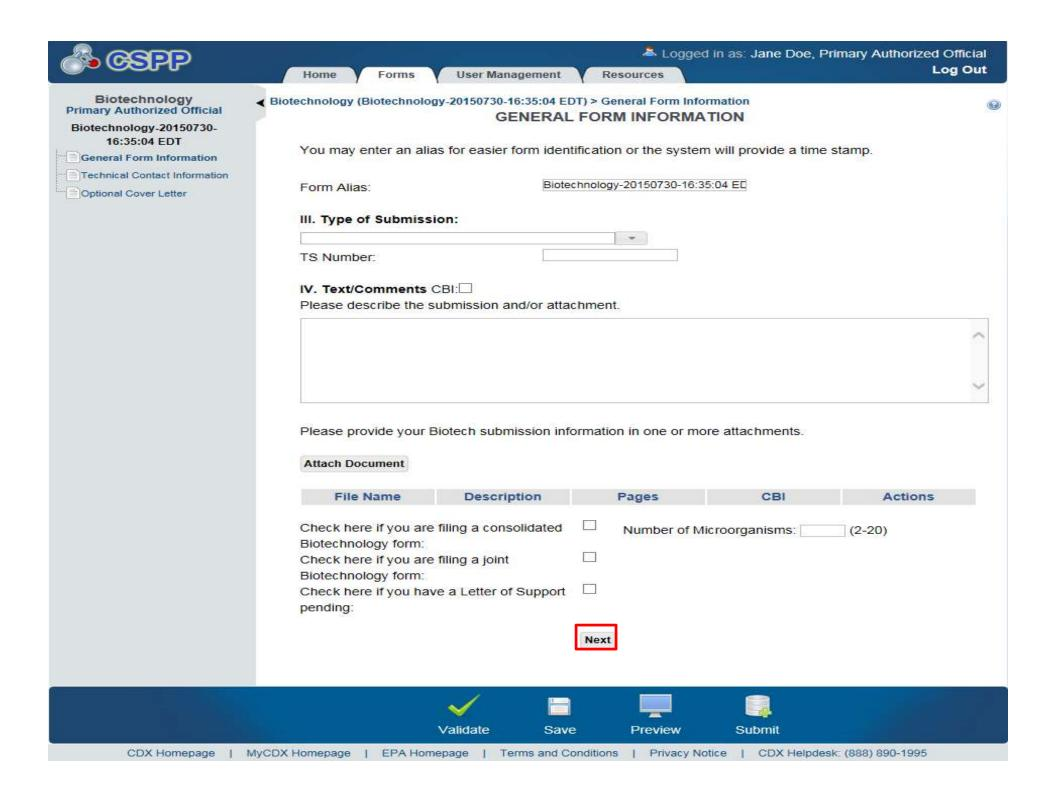
Confirm New Passphrase:

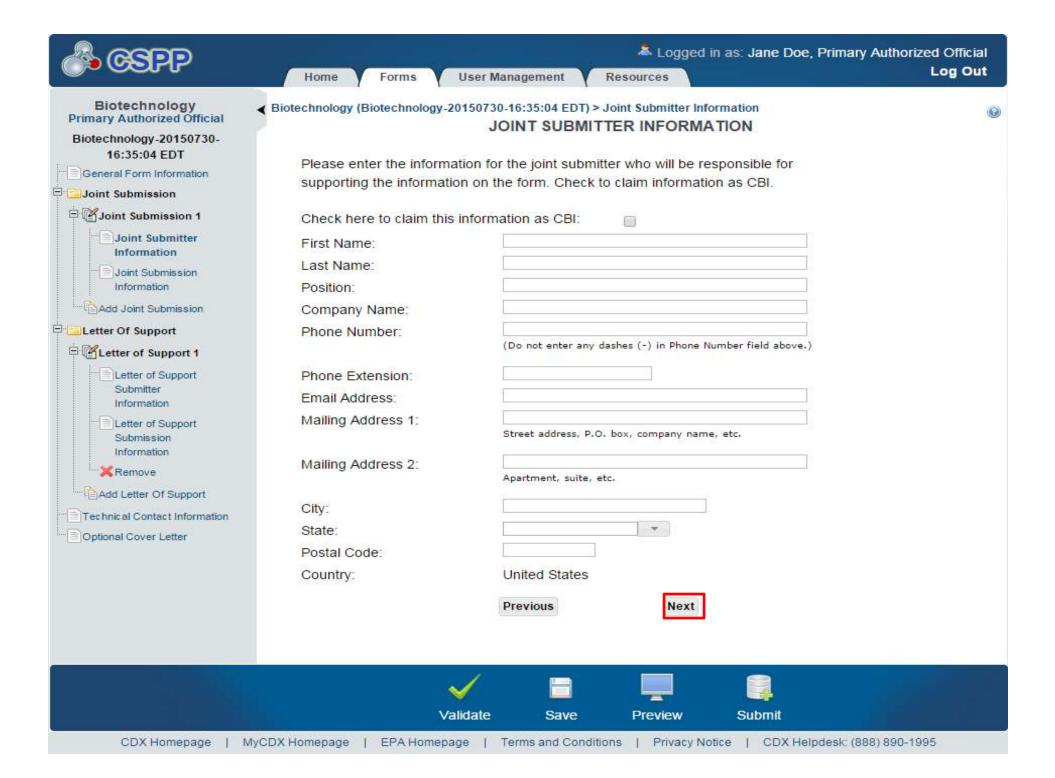
As an Authorized Official, you are responsible for remembering your passphrase and distributing it to only authorized individuals. Your passphrase will be used as an encryption key to protect the contents of your data. As an Authorized Official, you are responsible for remembering your passphrase and distributing it to only authorized Supports.

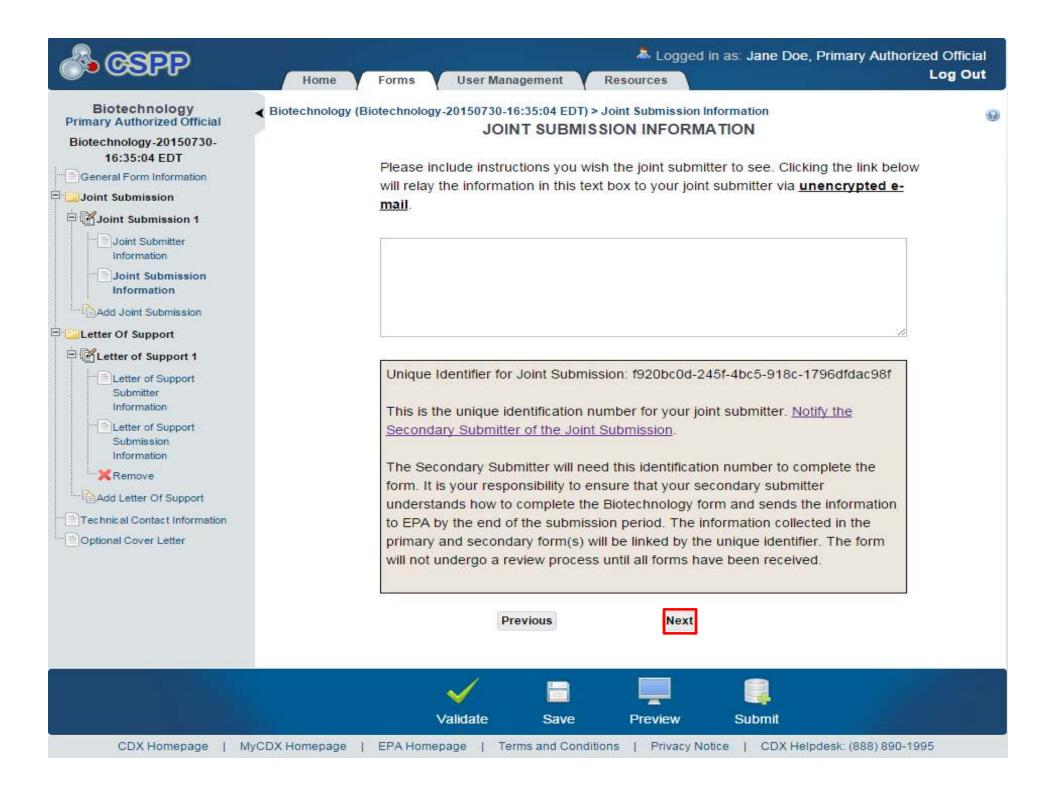
Note: If you lose or forget your passphrase, you will not be able to access your Section 5 Notices and Supports Form to print, submit, or make changes. You will need to complete a new Section 5 Notices and Supports Form and create a new passphrase for the form. For security reasons, the system administrator will not have access to your passphrase and will not be able to retrieve it or reset it.

Cancel

Next







(0)





Biote Biotechno 16:3 Joint Sub Letter Of Letter

From: CC:

To:

Subject: Message:

Additional Comments:

Jane.Doe@test.com

Enter email addresses separated by semicolons (;) or commas (,). Click in this box to start entering email addresses.

2016 Biotechnology

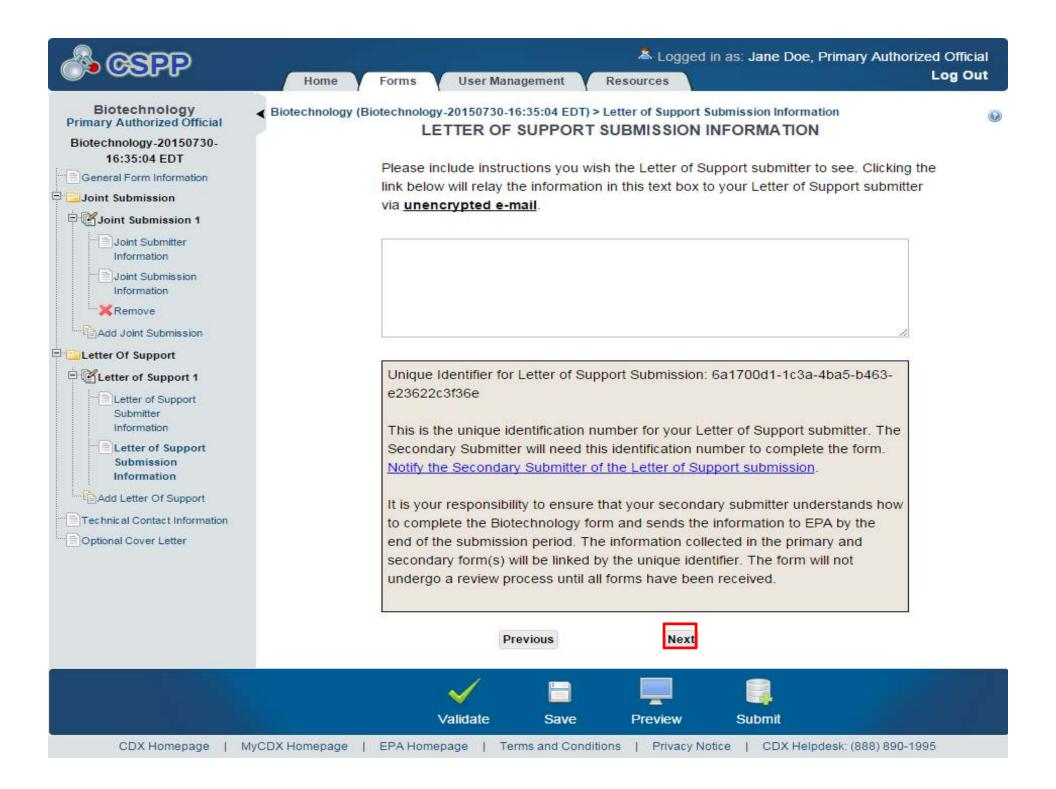
As the Authorized Official of TEST COMPANY, I have identified you as a Secondary Submitter of a joint submission for this 2016 Biotechnology form. Please use the Section 5 Notices and Supports application to provide the correct information for the necessary items in this form. See the instructions below for accessing the Section 5 Notices and Supports application. You will need to use the unique identification number to access and complete the Biotechnology form for the joint submission.

Unique Identifier f920bc0d-245f-4bc5-918c-1796dfdac98f

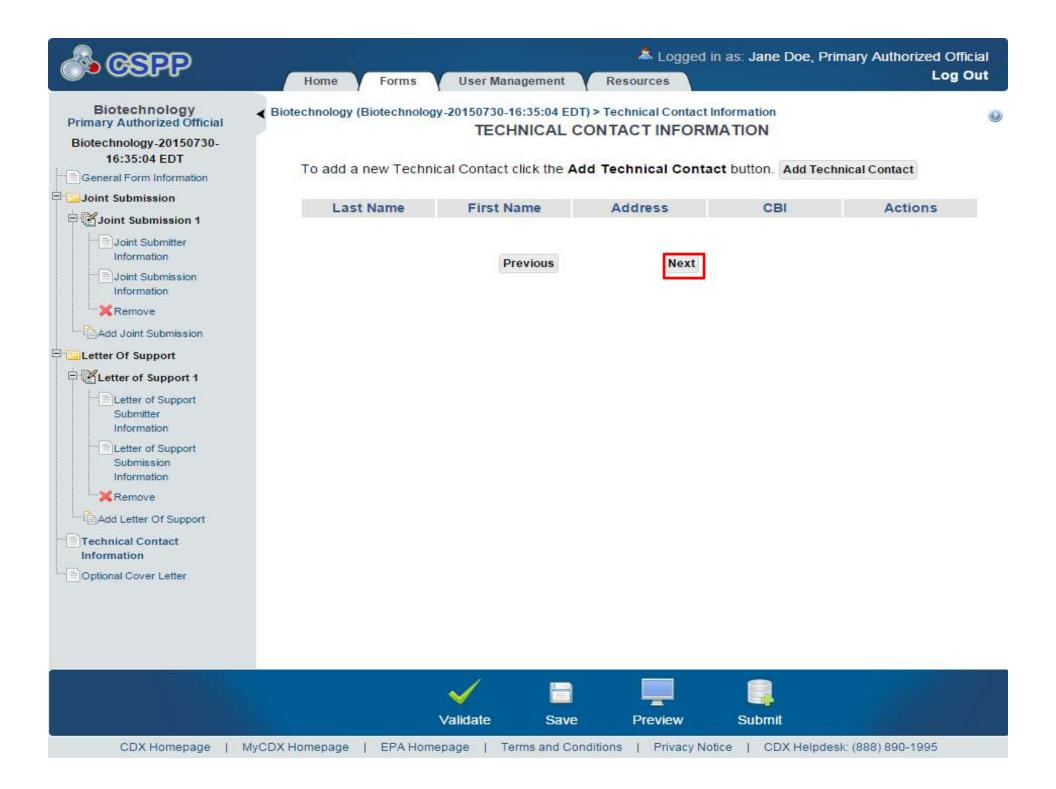
Information about the Section 5 programs, how to access the Section 5 Notices and Supports application, and instructions for reporting under the Section 5 rule are available at www.epa.gov/oppt/newchems/. For additional information or if you believe you have received this email in error, please contact me.

Preview

Submit



CDX Homepage | MyCDX Homepage | EPA Homepage | Terms and Conditions | Privacy Notice | CDX Helpdesk (888) 890-199



0



Bioter Primary Au

Biotechnol 16:3

Joint Sub

Letter Of

Technica



ADD TECHNICAL CONTACT

information in the form. C	for the technical contacts that will be contacted to answer questions regarding theck to claim information as CBI or click the 'Copy CDX Registration' button to
populate from CDX (if ap	olicable).
Click here to copy your in	formation from CDX Registration: Copy CDX Registration
Check here to claim this i	nformation as CBI:
First Name:	
Last Name:	
Position:	
Company Name:	
Phone Number:	
	(Do not enter any dashes (-) in Phone Number field above.)
Phone Extension:	
Email Address:	
Mailing Address 1:	
	Street address, P.O. box, company name, etc.
Mailing Address 2:	
	Apartment, suite, etc.
City:	
State:	→
Postal Code:	

United States

CDX Homepage

MyCDX Homepag

Country:

EPA Homepag

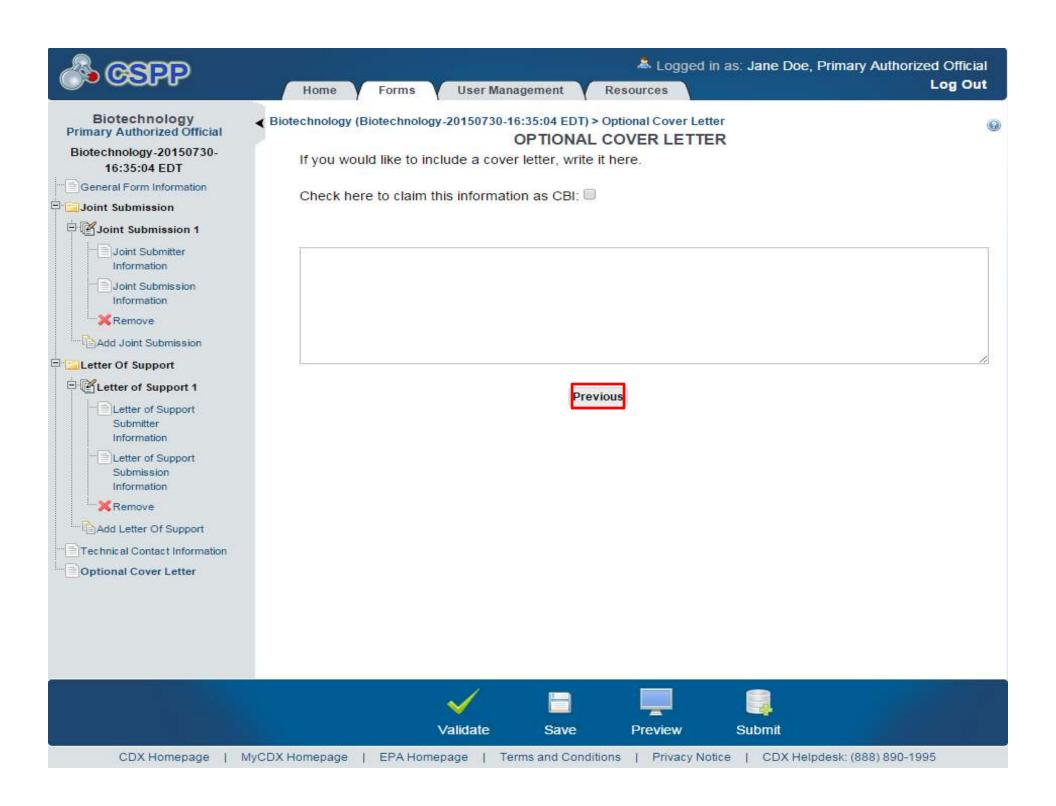
Cancel

Terms and Condition

ок

Privacy Notice

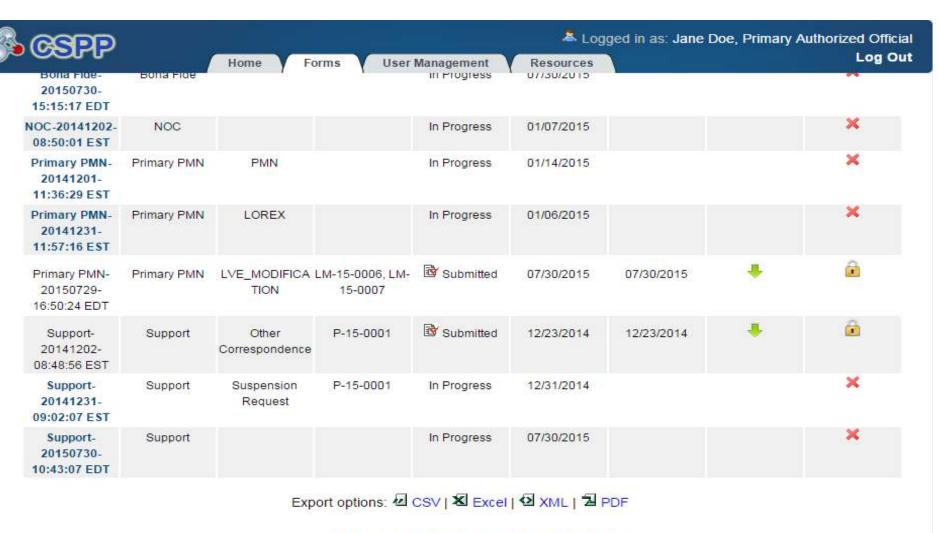
| CDX Helpdesk (888) 890-1995



Demo of Section 5 Notices and Supports Web Tool

Notice of Commencement





Select the form type and then click **Start New Form**Form Type Notice of Commencement (NOC)

Start New Form

CDX Homepage | MyCDX Homepage | EPA Homepage | Terms and Conditions | Privacy Notice | CDX Helpdesk: (888) 890-1995





CREATE PASSPHRASE

Please create a passphrase that is at least 8 characters in length. To better protect your form, your passphrase should contain a	
combination of letters and numbers. Your passphrase may include spaces, but should <u>not</u> contain special characters (for example, +,	, ?,
and *).	

New Passphrase:		
Confirm New Passphrase:		

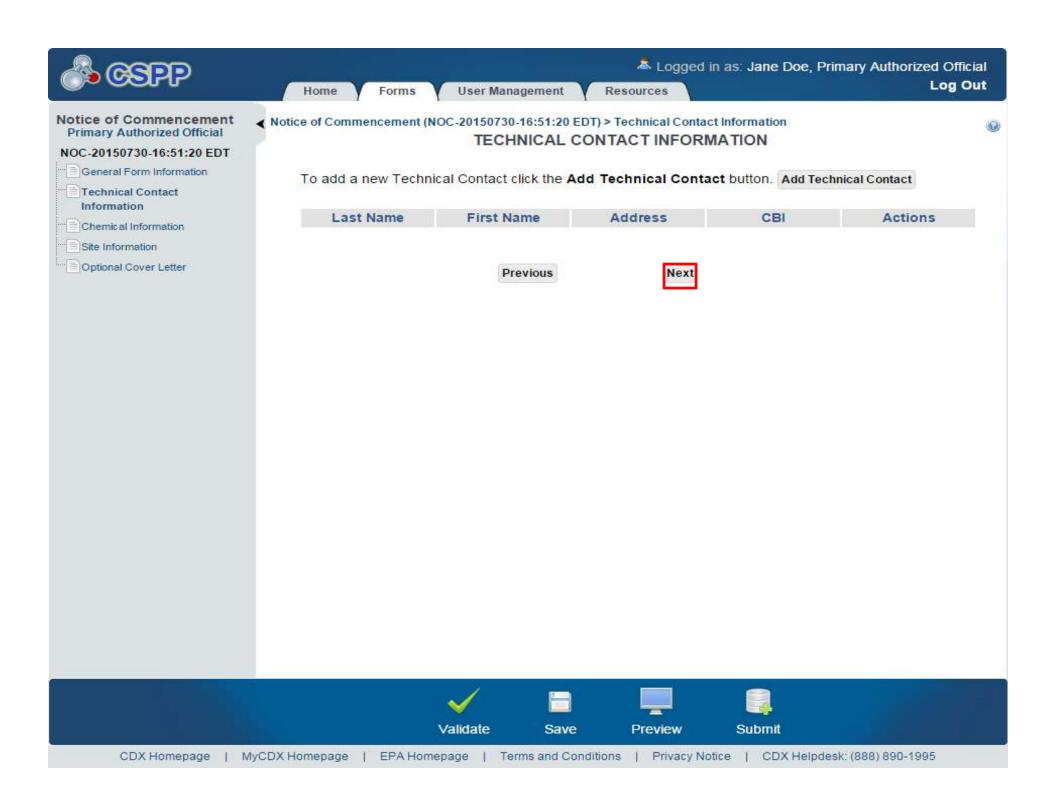
As an Authorized Official, you are responsible for remembering your passphrase and distributing it to only authorized individuals. Your passphrase will be used as an encryption key to protect the contents of your data. As an Authorized Official, you are responsible for remembering your passphrase and distributing it to only authorized Supports.

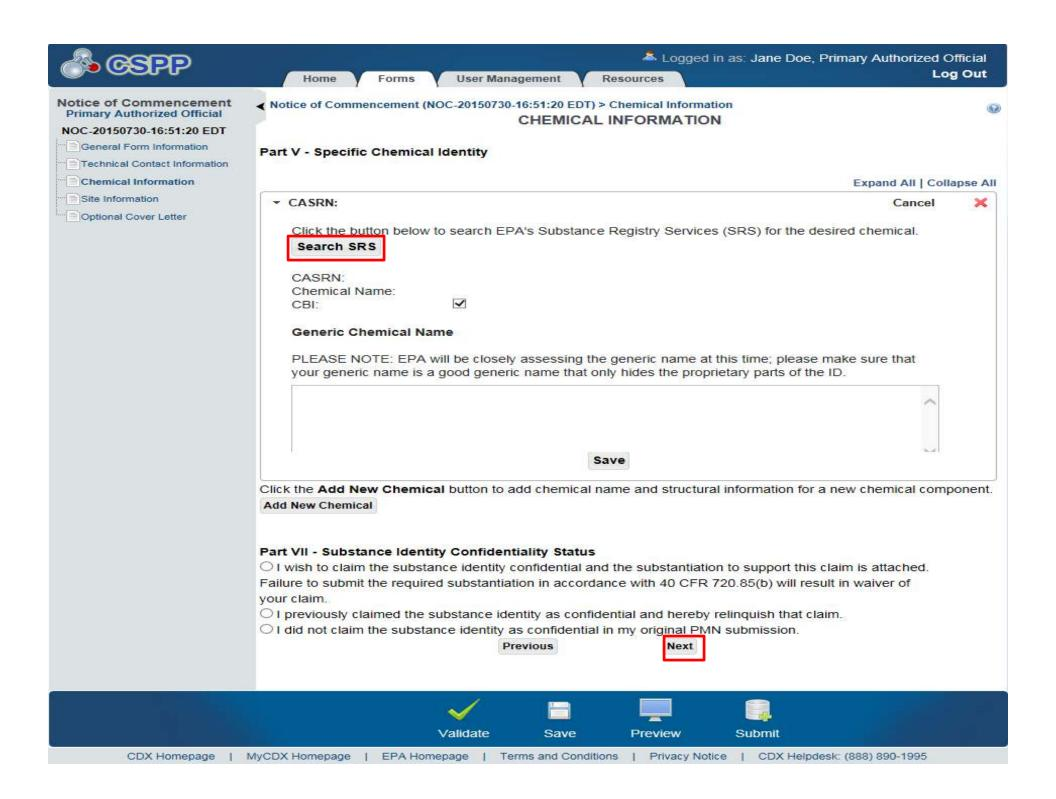
Note: If you lose or forget your passphrase, you will not be able to access your Section 5 Notices and Supports Form to print, submit, or make changes. You will need to complete a new Section 5 Notices and Supports Form and create a new passphrase for the form. For security reasons, the system administrator will not have access to your passphrase and will not be able to retrieve it or reset it.

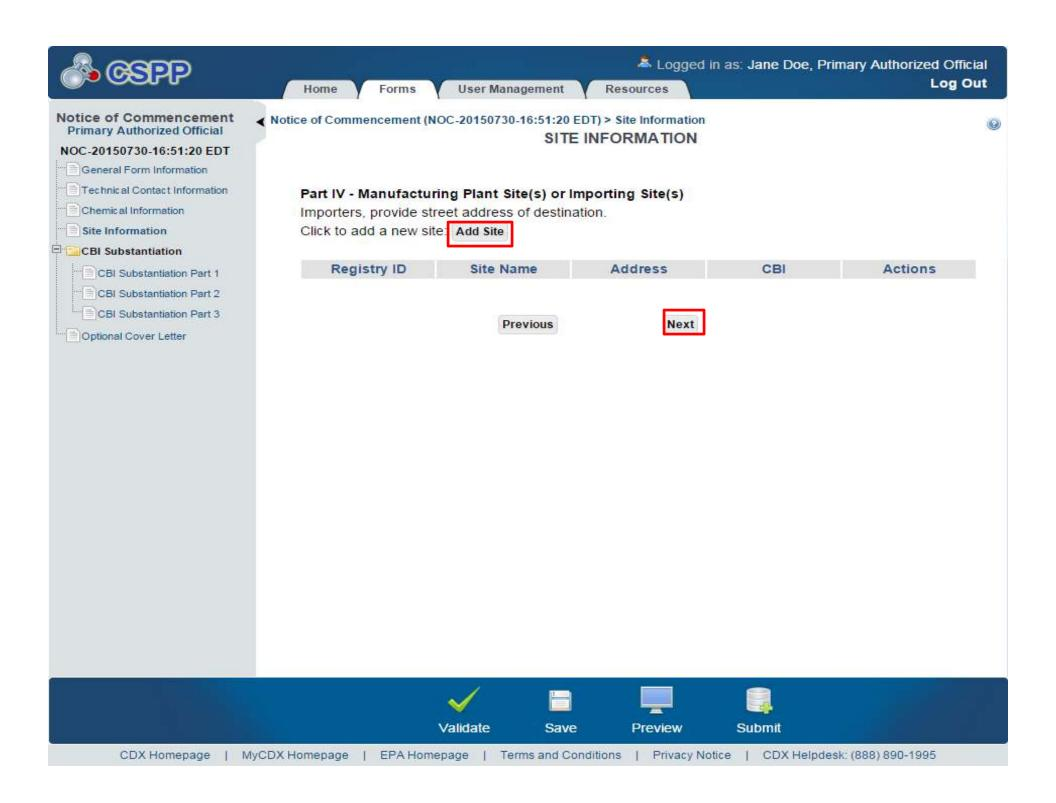


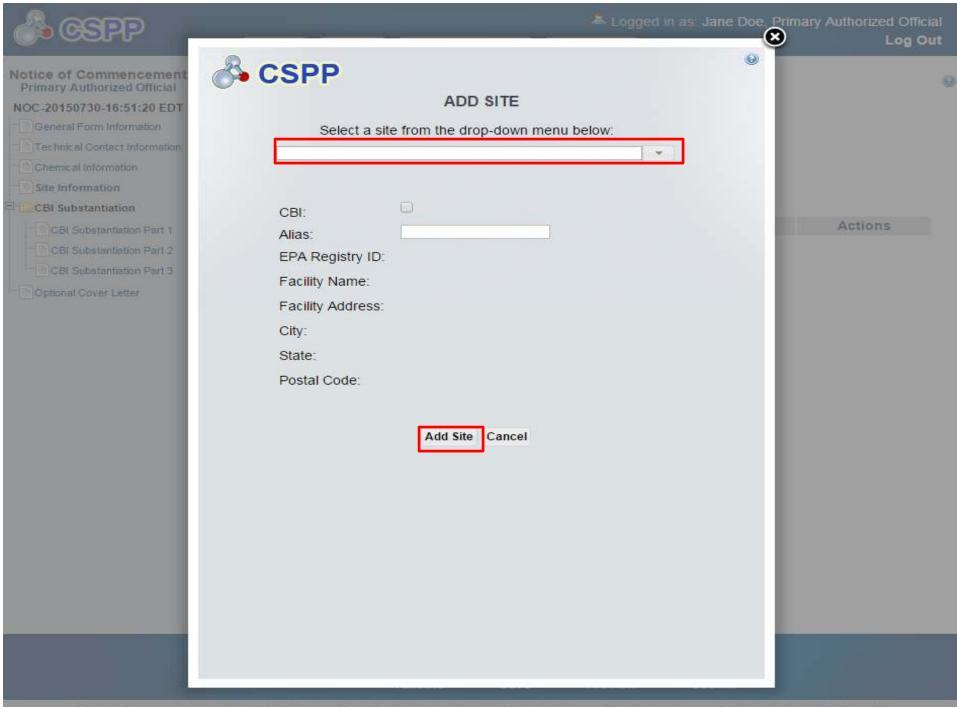


CDX Homepage | MyCDX Homepage | EPA Homepage | Terms and Conditions | Privacy Notice | CDX Helpdesk: (888) 890-1995







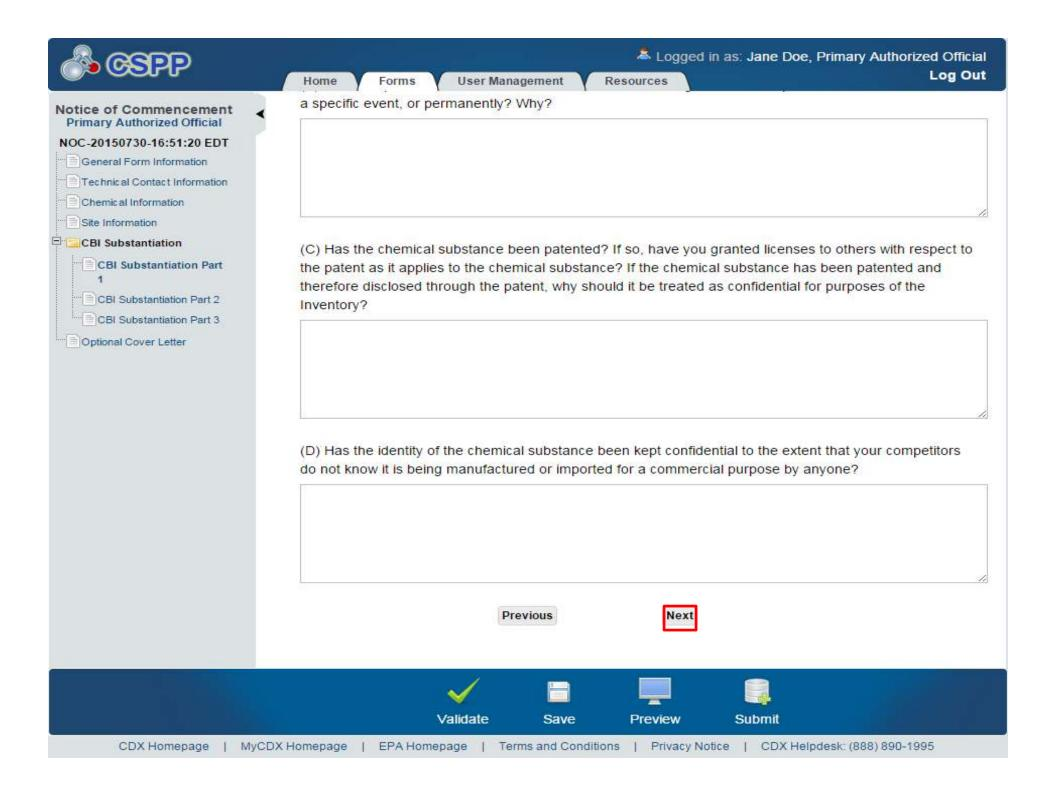


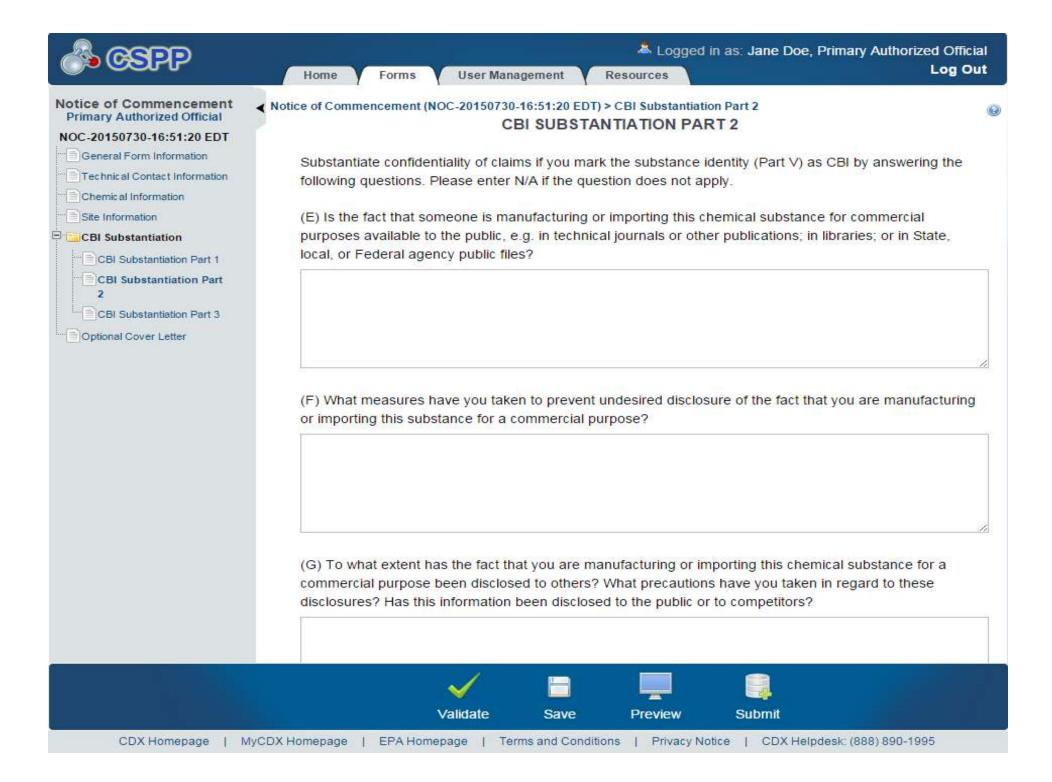
DX Homepage | MyCDX Homepag

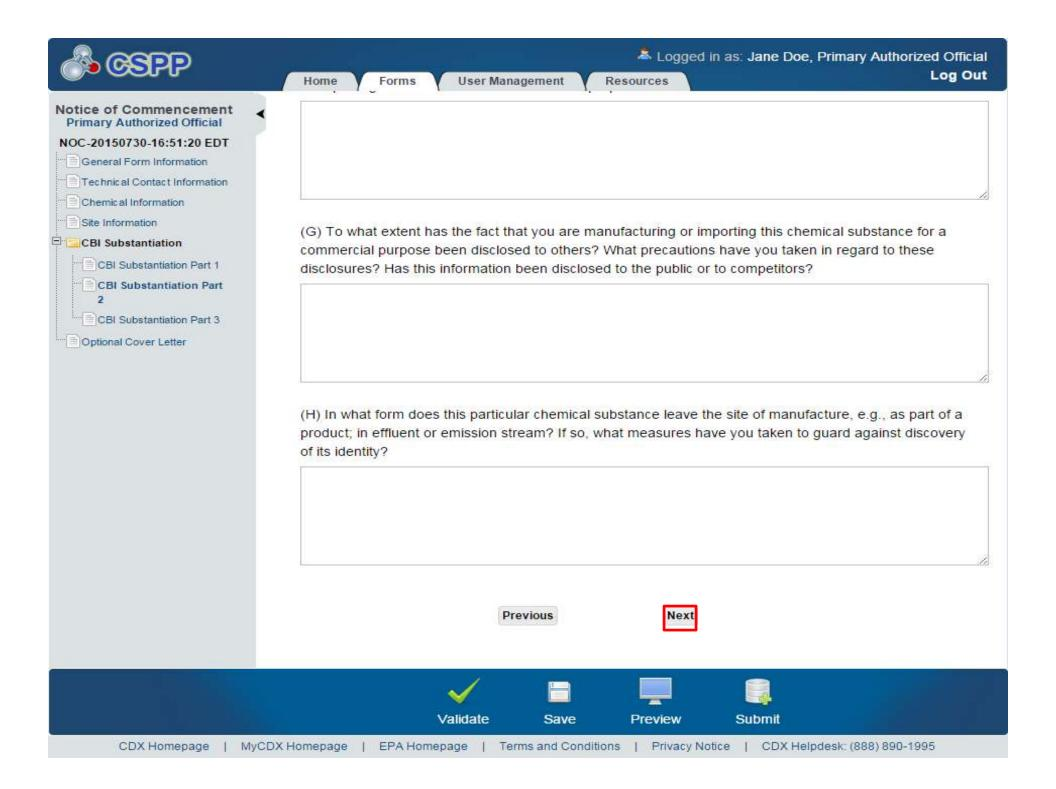
EPA Homeoso

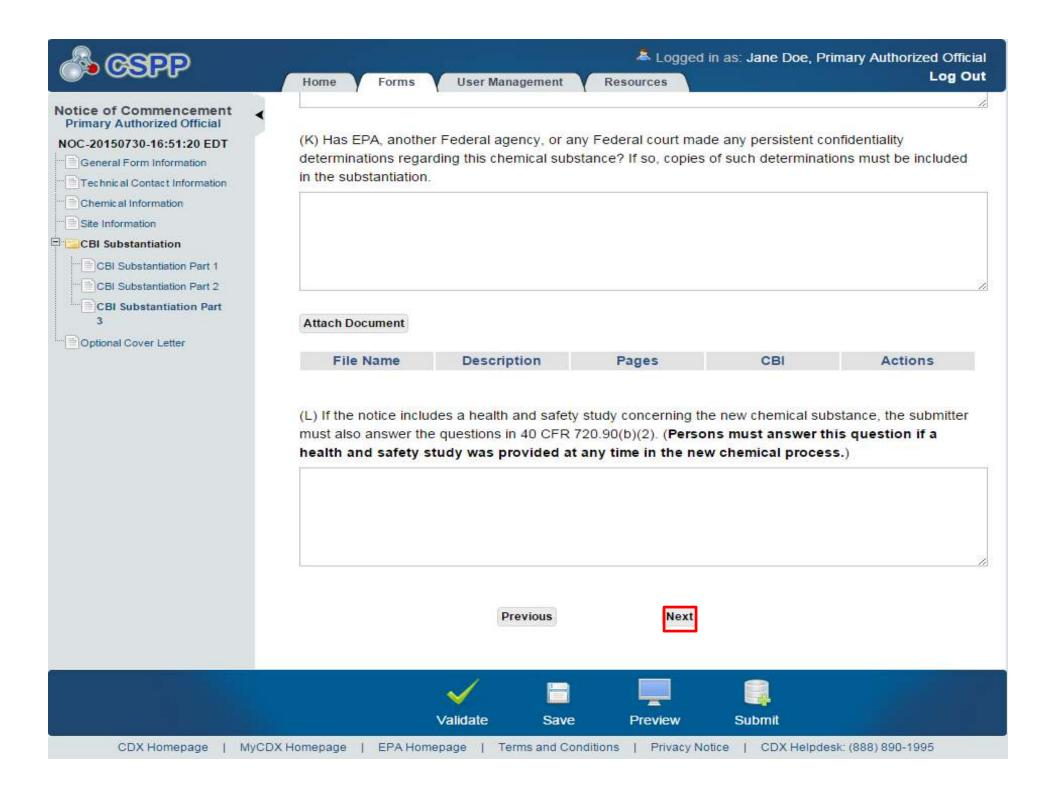
Terms and Conditions

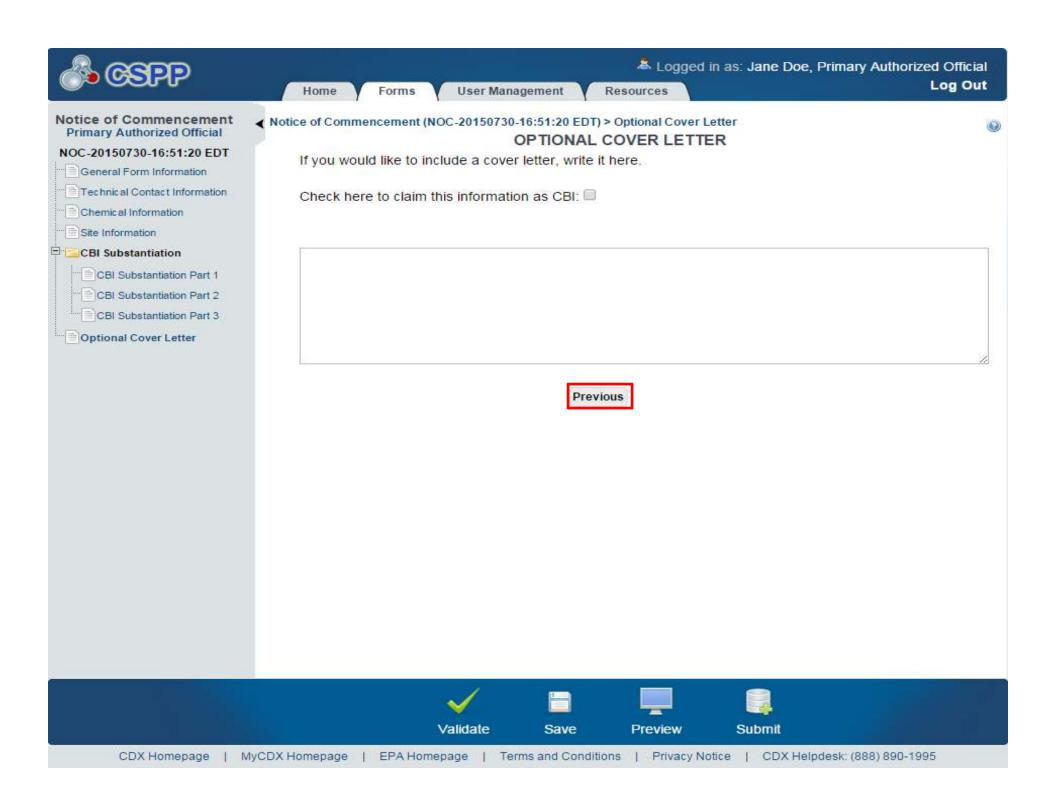
cy Notice | CDX Helpdesk (888) 8







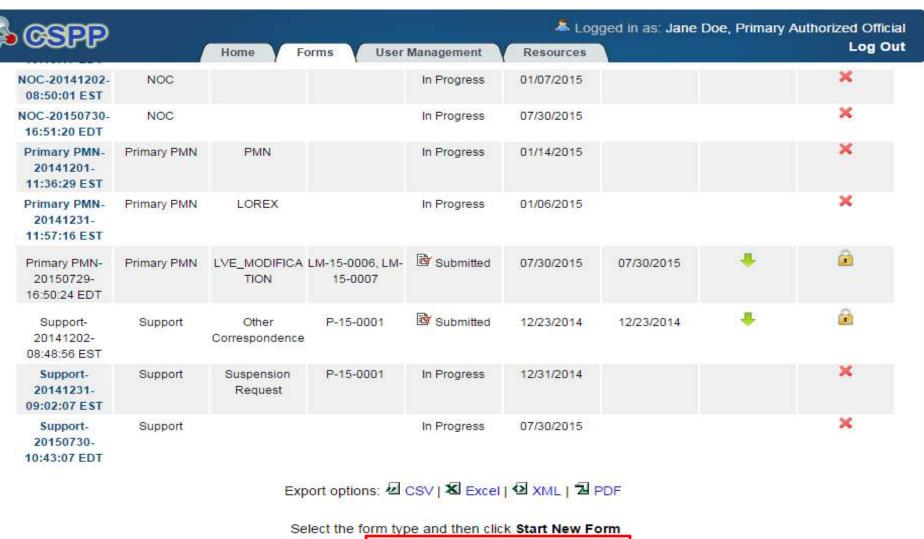




Demo of Section 5 Notices and Supports Web Tool

Alternative Control Measures (ACM)





Form Type: Alternative Control Measures (ACM)

Start New Form

CDX Homepage | MyCDX Homepage | EPA Homepage | Terms and Conditions | Privacy Notice | CDX Helpdesk: (888) 890-1995



0

CREATE PASSPHRASE

Please create a passphrase that is at least 8 characters in length. To better protect your form, your passphrase should contain a
combination of letters and numbers. Your passphrase may include spaces, but should <u>not</u> contain special characters (for example, +, ?
and *).

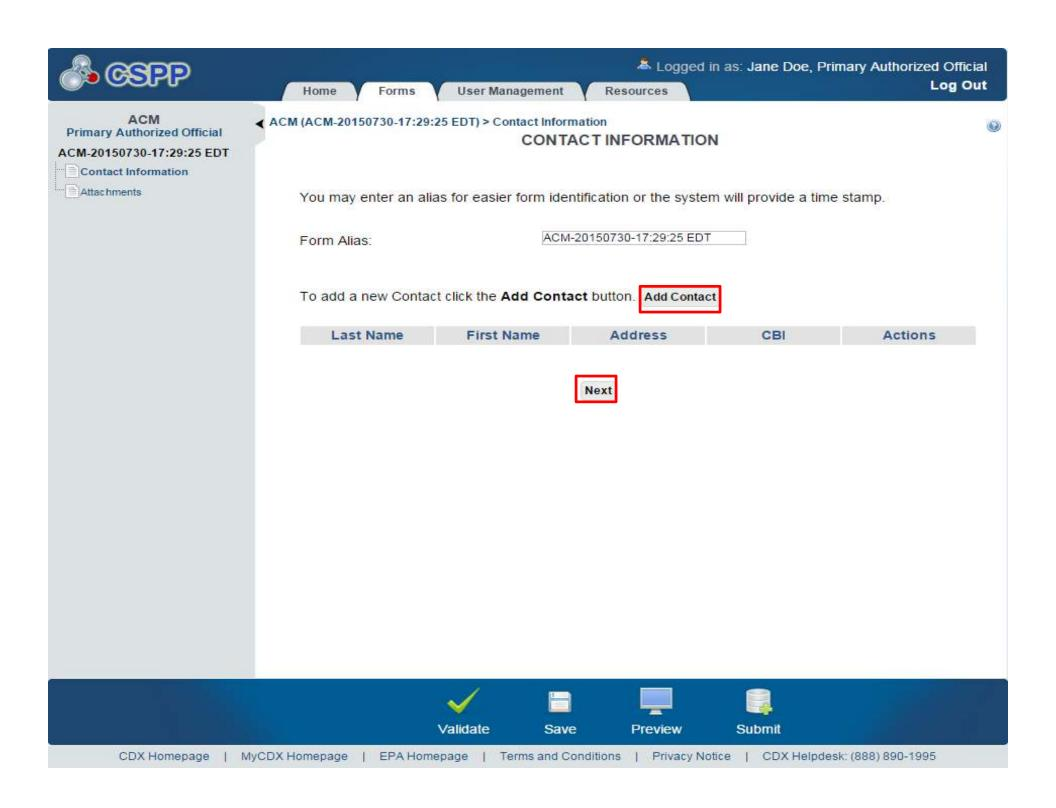
New Passphrase:	
Confirm New Passphrase:	

As an Authorized Official, you are responsible for remembering your passphrase and distributing it to only authorized individuals. Your passphrase will be used as an encryption key to protect the contents of your data. As an Authorized Official, you are responsible for remembering your passphrase and distributing it to only authorized Supports.

Note: If you lose or forget your passphrase, you will not be able to access your Section 5 Notices and Supports Form to print, submit, or make changes. You will need to complete a new Section 5 Notices and Supports Form and create a new passphrase for the form. For security reasons, the system administrator will not have access to your passphrase and will not be able to retrieve it or reset it.









Primary Au

ACM-201507





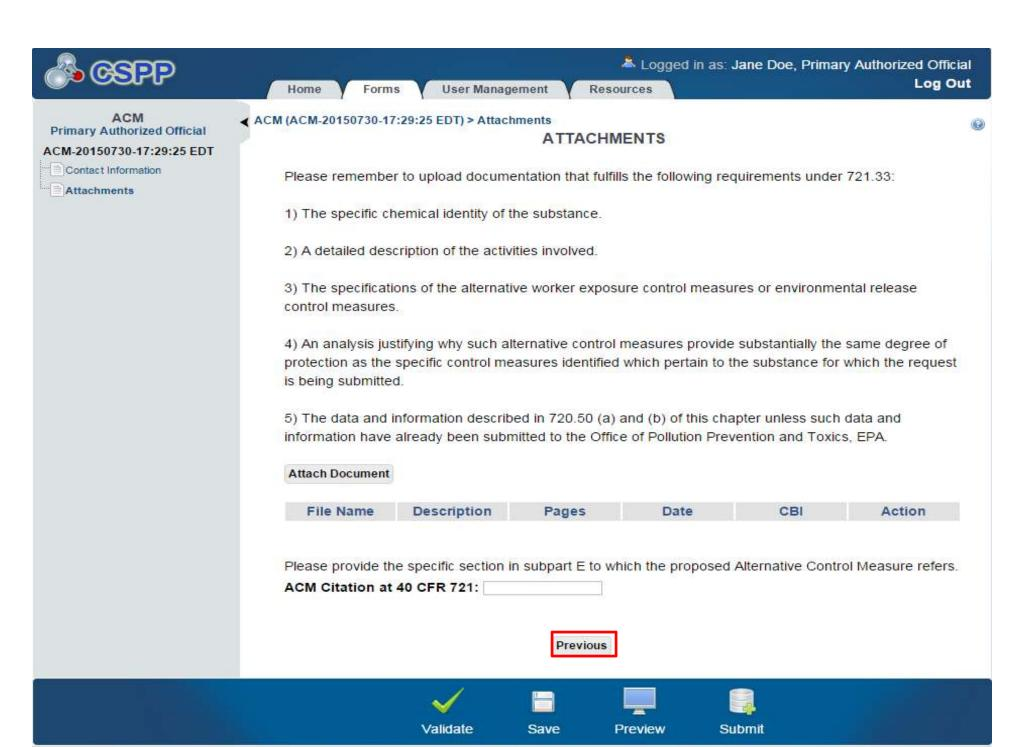
ADD CONTACT

Please enter the information for the contacts who will be responsible for supporting the information on
the form. For multiple contacts, click the Add Contact button to populate a table with multiple
contacts. Check to claim information as CBI or to populate from CDX (if applicable).

Click here to copy your i	nformation from CDX Registration: Copy CDX Registration
Check here to claim this	information as CBI:
First Name:	
Last Name:	
Company Name:	
Phone Number:	
	(Do not enter any dashes (-) in Phone Number field above.)
Phone Extension:	
Email Address:	
Mailing Address 1:	
	Street address, P.O. box, company name, etc.
Mailing Address 2:	
	Apartment, suite, etc.
City:	
State:	-
Postal Code:	
Country:	United States
	Cancel

CDX Homepage | MyCDX Homepage | EPA Homepage | Terms and Conditions | Privacy Notice

| CDX Helpdesk (888) 890-1995



Demo of Section 5 Notices and Supports Web Tool

Submission Process





SUBMITTING OFFICIAL INFORMATION

9

The information below has been pre-populated from CDX registration. If the information listed is incorrect please make the appropriate edits.

This confirmation is required to proceed with the submission process

Please confirm that you are the legally responsible party from the submitting company

First Name: Jane

Middle Initial: E

Last Name: Doe

Job Title: Not Applicable

Company Name: TEST COMPANY

Phone Number: 8888901995

Email Address: Jane.Doe@test.com

Mailing Address 1: 12601 FAIR LAKES CIRCLE

Mailing Address 2:

City: FAIRFAX

State: VA

Postal Code: 22033

Country: US

Cancel

Next



BONA FIDE INTENT TO MANUFACTURE OR IMPORT



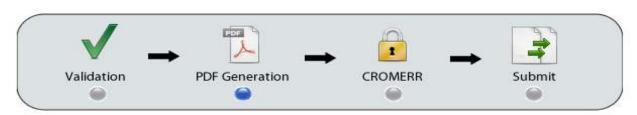
I certify, under penalty of law, that the following is true:

 The submitter of this notice intends to manufacture or import the identified substance for commercial purposes, other than in small quantities solely for research and development, under the terms of 40 CFR 720.25.

Cancel



SUBMISSION PROCESS: PDF GENERATION



Generating a finalized PDF file of your submission



Processing. Please wait...



SUBMISSION PROCESS: PDF GENERATION

Your PDF preview transaction was successful!

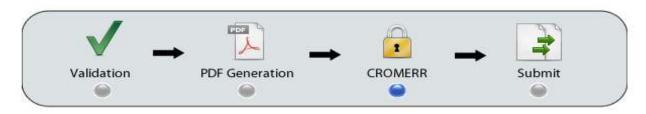






CROSS-MEDIA ELECTRONIC REPORTING REGULATION (CROMERR) CERTIFICATION



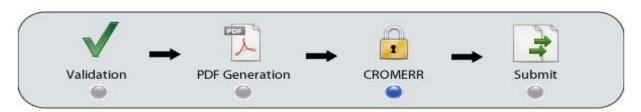


I certify, under penalty of law, that this document and all attachments were prepared under my direction of supervision in accordance with a system designed to assure that qualified personnel properly gather and evaluate the information submitted. Based on my inquiry of the person or persons who manage the system, or those persons directly responsible for gathering the information, the information submitted is, to the best of my knowledge and belief, true, accurate, and complete. I am aware that there are significant penalties for submitting false information, including the possibility of fines and imprisonment for knowing violations.





CROSS-MEDIA ELECTRONIC REPORTING REGULATION (CROMERR) LOGIN

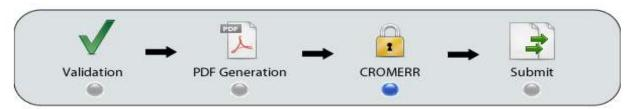


Please login with your CDX password:

Cancel



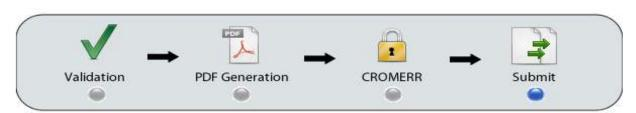
CROSS-MEDIA ELECTRONIC REPORTING REGULATION (CROMERR) SECURITY QUESTION







SUBMIT TO CDX

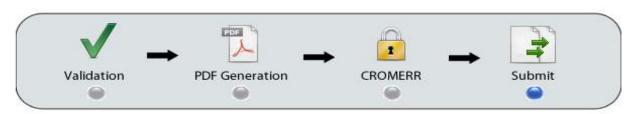


I hereby certify to the best of my knowledge and belief that (1) all information entered on this form is complete and accurate; and (2) any confidentiality claims are true and correct as to that information for which they have been asserted. Any knowing and willful misinterpretation is subject to criminal penalty pursuant to 18 USC 1001





CROSS-MEDIA ELECTRONIC REPORTING REGULATION (CROMERR) SUBMISSION



The submission was sent to the EPA. The Copy of Record link to allow for download of the Copy of Record and signature for this submission will appear in the Forms list when the EPA receives and processes your submission.



Copy of Record

- Reasons to Download the CoR
 - Downloaded files are unencrypted
 - Downloaded files can be organized and easier to locate
 - Provides a method to keep each version of a submission as the Section 5 thin client only stores the latest version of the submission







The TSCA Section 5 Notices and Supports Reporting rule requires anyone who plans to manufacture or import a new chemical substance (i.e. one not listed on the TSCA inventory) for a non-exempt commercial purpose is required by section 5 of TSCA to provide EPA with notice before initiating the activity.

Use the following forms to report new chemicals to EPA: Premanufacture Notice form (EPA Form 7710-25) should be used to submit PMNs, LVEs, SNUNs, LOREXs, TMEAs, Modifications for LVEs and LoREX submissions; Biotechnology Notice form (EPA Form 6300-14) should be used to submit MCANs, TERAs, Tier I Exemptions, Tier 2 Exemptions, and Biotechnology TMEAs; Notice of Commencement form (NOC, EPA Form 7710-56) should be used to submit Notices of Commencement for PMNs and MCANs; ACM 40 CFR 721.30 form (TBD) should be used to report proposed Alternative Control Measures for published SNURs; or Bona Fide Notice (TBD) for any requests to determine if a chemical is on the TSCA inventory. The Support form is used to submit supplemental information for Premanufacture and Biotechnology notices, such as Test Data, Correspondences, and Amendments to older submissions.

To determine if a substance is on the TSCA inventory, and therefore excluded from the requirement to provide premanufacturing notification, a submitter may submit a Bona Fide Intent to Manufacture notice ('Bona Fide Notice').

User Management

Manage the access rights of Support persons (including Agents/Consultants) for each Section 5 Notices and Support form.

Resources

Displays links to helpful guidance documents and websites for TSCA and Section 5.

Authorized Official

An Authorized Official has the ability to create, delete, amend, unlock, and submit all Section 5 Notices and Support forms electronically to EPA. The Authorized Official also has the ability to assign Supports (including Agents/Consultants) to individual forms.

Home

Forms

User Management

Resources

(2)

RESOURCES

Section 5 Notices and Supports User Guide

This guide describes each screen of the Section 5 Notices and Supports software and provides information on how to use the system to complete a Section 5 Notices and Supports form. The guide also contains instructions for registering with CDX, submitting the Section 5 Notices and Supports form and amending a previous submission. You can download and print the guide for quick reference.

User Guide

Helpful Web Links

Click the link provided below to access additional information related to the Regulatory Impact Analysis for the Regulation of Microbial Products of Biotechnology: Government Costs.

Regulatory Impact Analysis for the Regulation of Microbial Products of Biotechnology: Government Costs

Click the link provided below to access additional information related to TSCA Biotechnology Regulations.

Microbial Products of Biotechnology: Final Rule (62 FR 17910)

Click the link provided below to access additional information related to Points to Consider in the Preparation of TSCA Biotechnology Submissions for Microorganisms.

Points to Consider in the Preparation of TSCA Biotechnology Submissions for Microorganisms

Click the link provided below to access additional information related to the Central Data Exchange (CDX).

CDX Homepage

Click the link provided below to access additional information related to the Toxic Substances Control Act (TSCA) Chemical Substances Inventory.

TSCA Chemical Substances Inventory

Click the link provided below to access additional information related to Substance Registry Services.

Substance Registry Services (SRS)

Click the link provided below to access additional information related to the Facility Registry System.

Eacility Dogietry Custom (EDC)

User Management

Resources

Log Out

Points to Consider in the Preparation of TSCA Biotechnology Submissions for Microorganisms

Click the link provided below to access additional information related to the Central Data Exchange (CDX).

CDX Homepage

Click the link provided below to access additional information related to the Toxic Substances Control Act (TSCA) Chemical Substances Inventory.

TSCA Chemical Substances Inventory.

Click the link provided below to access additional information related to Substance Registry Services.

Substance Registry Services (SRS)

Click the link provided below to access additional information related to the Facility Registry System.

Facility Registry System (FRS)

Click the link provided below to access additional information related to Inventory Expert Services.

CAS Inventory Expert Services

Click the link provided below to access additional information related to the National Pollutant Discharge Elimination System.

National Pollutant Discharge Elimination System (NPDES)

Click the link provided below to access additional information related to the New Chemicals Program.

New Chemicals Program Homepage

Click the link provided below to access information related to the status of Section 5 Notices.

Status of Section 5 Notices

For technical assistance, please call CDX helpdesk at (888) 890-1995. For assistance on how to fill out the forms (content) or for policy questions, please call (202) 554-1404 Monday to Friday 8:30 a.m. - 5:00 p.m. EST or e-mail the TSCA Hotline at TSCA-Hotline@epamail.epa.gov.

Resources

- Resources
 - Resources screen within Section 5 Notices and Supports web application provides useful links and user guides
- Contacts
 - TSCA Hotline: 202-564-3011, or <u>TSCA-Hotline@epamail.epa.gov</u>
 - CDX Helpdesk: 888-890-1995, or helpdesk@epacdx.net
- The slides and audio file from this session will be made available at: http://epa.gov/oppt/newchems/epmn/epmn-index.htm for your download
- Email questions or comments to <u>eTSCAreporting@epa.gov</u>



Questions & Answers



